

Vindhya Telelinks Limited

Regd. Office: Udyog Vihar, P.O. Chorhata, Rewa - 486 006 (M.P.), India Telephone No: (07662) 400400 * Fax No: (07662) 400591 Email: headoffice@vtlrewa.com; Website: www.vtlrewa.com PAN NO.AAACV7757J * CIN: L31300MP1983PLC002134 GSTIN: 23AAACV7757J1Z00

The National Stock Exchange of India Ltd,

16 AUG 2023

VTL/CS/23-24/Reg-34(1)

BSE Ltd.
Corporate Relationship Department,
1st Floor, New Trading Ring,
Rotunda Building,
P.J. Towers, Dalal Street,
Fort,

Bandra Kurla Complex, Bandra (E),

Listing Department,

Exchange Plaza, C-1, Block G,

The Manager,

<u>MUMBAI-400 001</u> <u>MUMBAI-400 051</u>

Company's Scrip Code: 517015 Company's Scrip Code: VINDHYATEL

Dear Sirs,

Sub: Annual Report for the financial year 2022-23 pursuant to Regulation 34(1) of SEBI (Listing Obligations and Disclosure Requirements) Regulations, 2015

Pursuant to Regulation 34(1) of the SEBI (Listing Obligations and Disclosure Requirements) Regulations, 2015, please find enclosed herewith the Annual Report of the Company for the financial year 2022-23 alongwith the Notice of 40th AGM of the Company scheduled to be held on Monday, the 11th September, 2023 at 2.30 P.M. at the Registered Office of the Company at Udyog Vihar, P.O. Chorhata, Rewa - 486 006 (M.P.).

The Annual Report will also be available on the website of the Company, www.vtlrewa.com

This is for your information and records.

Thanking you,

Yours faithfully, For Vindhya Telelinks Limited

(Dinesh Kapoor) Company Secretary

Encl: As above



ANNUAL REPORT 2022-23



Towards Excellence



VINDHYA TELELINKS LIMITED

Our Source of Inspiration



Syt. Madhav Prasadji Birla (1918-1990)



Smt. Priyamvadaji Birla (1928-2004)



Syt. Rajendra Singhji Lodha (1942-2008)



VINDHYA TELELINKS LIMITED

ANNUAL REPORT 2022-23

BOARD OF DIRECTORS

SHRI HARSH V. LODHA

SHRI S.K. MISRA

SHRI R.C.TAPURIAH (UPTO 14.09.2022)

SHRI D.R. BANSAL

SHRI PRACHETA MAJUMDAR

SHRI SHIV DAYAL KAPOOR

SMT KIRAN AGGARWAL

SHRI DILIP GANESH KARNIK

SHRI P.S. DASGUPTA

SMT. RASHMI DHARIWAL (W.E.F. 14.11.2022)

SHRI Y.S. LODHA

AUDIT COMMITTEE

SHRI SHIV DAYAL KAPOOR

SHRI S.K. MISRA

SHRI PRACHETA MAJUMDAR

SMT. KIRAN AGGARWAL

PRESIDENT & CEO (EPC)

SHRI SANDEEP CHAWLA

CHIEF FINANCIAL OFFICER

SHRI SAURABH CHHAJER

COMPANY SECRETARY

SHRI DINESH KAPOOR

AUDITORS

BGJC & ASSOCIATES LLP CHARTERED ACCOUNTANTS NEW DELHI

BANKERS

STATE BANK OF INDIA
IDBI BANK LTD.
HDFC BANK LTD.
RBL BANK LTD.
ICICI BANK LTD.
AXIS BANK LTD.
YES BANK LTD.
BANK OF BARODA
IDFC FIRST BANK LTD.

REGISTERED OFFICE & WORKS

UDYOG VIHAR P.O.CHORHATA REWA - 486 006

Phone : (07662) 400 400 Fax : (07662) 400 591

Email : headoffice@vtlrewa.com

Website: www.vtlrewa.com

CIN : L31300MP1983PLC002134

PAN : AAACV7757J

Chairman

Managing Director & CEO

Chairman

CONTENTS	PAGE NO.
Notice	1-13
Directors' Report	14-36
Management Discussion and Analysis	37-43
Business Responsibility and Sustainability Report	44-79
Report on Corporate Governance	80-99
Independent Auditor's Certificate on Corporate Gover	nance 100
Independent Auditor's Report	101-109
Balance Sheet	110
Statement of Profit and Loss	111
Cash Flow Statement	112-113
Statement of Changes in Equity	114
Notes to Standalone Financial Statements	115-156
Independent Auditor's Report on Consolidated	
Financial Statements	157-163
Consolidated Balance Sheet	164
Consolidated Statement of Profit and Loss	165
Consolidated Cash Flow Statement	166-167
Consolidated Statement of Changes in Equity	168
Notes to Consolidated Financial Statements	169-203
Statement Containing Salient Features of	
Financial Statements of Subsidiaries,	
Associates and a Joint Venture Company	204
Proxy Form	205
Attendance Slin	207







CERTIFIED ISO 27001









NOTICE

NOTICE is hereby given that the Fortieth (40th) Annual General Meeting (AGM) of the Members of Vindhya Telelinks Limited will be held on Monday, the September 11, 2023 at 2:30 P.M. at the Registered Office of the Company at Udyog Vihar, P.O. Chorhata, Rewa – 486 006 (M.P.) to transact the following business:

ORDINARY BUSINESS:

- 1. To receive, consider and adopt:
 - (a) the audited Financial Statements of the Company for the financial year ended March 31, 2023 and the Reports of the Board of Directors and Auditors thereon; and
 - (b) the audited Consolidated Financial Statements of the Company for the financial year ended March 31, 2023 and the Report of Auditors thereon.
- 2. To declare dividend on equity shares for the financial year ended March 31, 2023.
- 3. To appoint a Director in place of Shri Harsh V. Lodha (DIN: 00394094), who retires by rotation at this Annual General Meeting and being eligible, offers himself for re-appointment.

SPECIAL BUSINESS:

4. To consider and if thought fit, to pass, with or without modification(s), the following resolution as an **Ordinary Resolution:**

"RESOLVED that pursuant to the provisions of Section 148 and other applicable provisions, if any, of the Companies Act, 2013 read with the Companies (Audit and Auditors) Rules, 2014 (including any statutory amendment(s), modification(s) or re-enactment thereof for the time being in force), the remuneration payable to Messrs D. Sabyasachi & Co., Cost Accountants (Registration No. 000369), appointed as the Cost Auditors by the Board of Directors, on the recommendation of the Audit Committee, for conducting the audit of the cost accounting records of the Company for the financial year ending on March 31, 2024, amounting to ₹75,000/- (Rupees Seventy Five Thousand) only plus reimbursement of applicable Goods and Services Tax and actual out of pocket and travelling expenses incurred that may be incurred in connection with audit of cost accounting records of the Company, be and is hereby ratified and confirmed.

FURTHER RESOLVED that the Board of Directors of the Company be and is hereby authorised to do all acts, deeds, matters and things and take all such steps as may be necessary, proper or expedient to give effect to this Resolution."

Registered Office: Udyog Vihar, P.O. Chorhata, Rewa - 486 006 (M.P.) May 18, 2023 By Order of the Board of Directors For Vindhya Telelinks Limited

> Dinesh Kapoor Company Secretary

NOTES FOR MEMBERS' ATTENTION

- 1. The Explanatory Statement setting out the material facts pursuant to Section 102(1) of the Companies Act, 2013, relating to the Special Business to be transacted at the Annual General Meeting is annexed hereto.
- 2. A MEMBER ENTITLED TO ATTEND AND VOTE AT THE ANNUAL GENERAL MEETING ("AGM") IS ENTITLED TO APPOINT A PROXY TO ATTEND AND VOTE ON A POLL INSTEAD OF HIMSELF OR HERSELF AND THE PROXY NEED NOT BE A MEMBER OF THE COMPANY. The instrument appointing Proxies, in order to be effective, must be received in the annexed Proxy Form at the Registered Office of the Company not less than forty eight (48) hours before the time fixed for commencement of the AGM, i.e. by 2:30 P.M. on September 9, 2023.
 - A person shall not act as Proxy on behalf of members for more than Fifty (50) in number and holding in the aggregate not more than ten percent of the total share capital of the Company carrying voting rights. A member holding more than ten percent of the total share capital of the Company carrying voting rights may appoint a single person as proxy and such person shall not act as proxy for any other person or member.
- 3. Members/Proxies are requested to deposit the Attendance Slip duly filled in and signed for attending the AGM. In case of joint holders attending the AGM, only one such joint holder whose name appears first in the joint holders list will be entitled to vote. Corporate members, Societies, etc. intending to attend the AGM through their authorised representatives are requested to send to the Company, a certified copy of the Board Resolution, Power of Attorney or such other valid authorisations, authorising them to attend and vote on their behalf at the AGM. Members who hold shares in dematerialised form are requested to bring their DP I.D. and Client I.D. No. for easier identification of attendance at the AGM.



- 4. During the period beginning twenty-four (24) hours before the time fixed for the commencement of the AGM and ending with the conclusion of the AGM, a Member would be entitled to inspect the proxies lodged at any time during the business hours of the Company. All relevant documents referred to in the accompanying Notice and the Explanatory Statement shall be open for inspection by the Members at the Registered Office of the Company during normal business hours on all working days except Saturdays, upto and including the date of the AGM. The Register of Directors and Key Managerial Personnel and their shareholding maintained under Section 170 of the Companies Act, 2013 and the Register of Contracts or Arrangements in which Directors are interested, maintained under Section 189 of the Companies Act, 2013 will be available for inspection during the AGM at the Registered Office of the Company.
- 5. Members of the Company had approved appointment of Messrs BGJC & Associates LLP, Chartered Accountants, as the Statutory Auditors at the Thirty Seventh (37th) Annual General Meeting of the Company held on August 18, 2020 for a term of five (5) consecutive years until the conclusion of Forty Second (42nd) Annual General Meeting of the Company to be held for the financial year 2024-25 as per the provisions of Section 139 of the Companies Act, 2013 and Companies (Audit and Auditors) Rules, 2014, as amended.
- 6. The Register of Members and Share Transfer Books of the Company shall remain closed from Tuesday, the September 5, 2023 to Monday, the September 11, 2023 (both days inclusive) for the purposes of the AGM and determining the names of members eligible for dividend on equity shares, if declared at the AGM.
- 7. If the dividend as recommended by the Board of Directors is declared at the AGM, payment of such dividend will be made on or before October 10, 2023 as under:
 - (a) To all Beneficial Owners in respect of shares held in dematerialised form as per the data as may be made available by the National Securities Depository Limited and the Central Depository Services (India) Limited as of the close of business hours on September 4, 2023; and
 - (b) To all Members in respect of shares held in physical form as per Register of Members as on September 4, 2023, after giving effect to valid transmission/transposition or transfers, if any, in respect of transfer requests lodged with the Company on or before the close of business hours on September 4, 2023.
- 8. As per the Income Tax Act, 1961, as amended by the Finance Act, 2020, dividends paid or distributed by the Company after April 1, 2020 shall be taxable in the hands of the Shareholders. Your Company shall, therefore, be required to deduct tax at source at the time of making the payment of the Dividend as recommended by the Board of Directors and declared by the members in the Annual General Meeting (AGM). The members are requested to refer the governing provisions of the Income Tax Act, 1961 and rules made thereunder for the prescribed rates of tax deduction at source for various categories. The relevant provisions to this effect under the Income Tax Act, 1961 are succinctly given herein:
 - (i) For Resident Shareholders, tax shall be deducted at source under Section 194 of the Income Tax Act, 1961 at 10.00% on the amount of dividend, if Permanent Account Number (PAN) is provided by the Shareholders to the Company / Depository Participant. If no PAN is provided or in case of invalid PAN/ PAN not linked with Aadhar/ not registered their valid PAN details in their account or classified as specified person in the income-tax portal, then the tax shall be deducted at source at 20% as per Section 206AA of the Income Tax Act, 1961. However, no tax shall be deducted on the dividend payable to a resident individual if the total dividend to be received by such resident individual shareholders of the Company during Financial Year 2023-24 does not exceed ₹ 5,000/-. In cases where the shareholder provides Form 15G (applicable to any person other than a company or a firm)/Form 15H (applicable to an Individual above the age of 60 years) as notified under Income Tax Rules, 1962, provided that all the required eligibility conditions are met, no tax will be deducted at source.
 - (ii) For Foreign Portfolio Investor (FPI) category Shareholders, tax shall be deducted at source under Section 196D of the Income Tax Act, 1961 at 20% on the amount of dividend payable.
 - (iii) For other Non-resident Shareholders, tax is required to be deducted in accordance with the provisions of Section 195 of the Income Tax Act, 1961, at the rates in force. Accordingly, as per the relevant provisions of the Income Tax Act, 1961, the tax shall be deducted at the rate of 20% on the amount of dividend payable to them. However, as per Section 90(2) of the Income Tax Act, 1961, the non-resident shareholder has the option to be governed by the provisions of the Double Tax Avoidance Agreement (tax treaty) between India and the country of tax residence of the concerned shareholder, if the tax treaty provisions are more beneficial. For this purpose, i.e. to avail a lower rate of deduction of tax at source under an applicable tax treaty, such non-resident shareholders will have to provide the followings:
 - (a) Self-attested copy of the PAN allotted by the Indian Income Tax authorities;
 - (b) Self-attested copy of Tax Residency Certificate (TRC) obtained from the tax authorities of the country of which the shareholder is resident. In case, the TRC is furnished in a language other than English, the said TRC shall have to be translated from such other language to English language and thereafter duly notarized and apostilled copy of the TRC shall have to be provided to the Registrar and Share Transfer Agents of the Company;
 - (c) Self-declaration in Form 10F as notified under Income Tax Rules, 1962 if all the details required in this form are not mentioned in the TRC; and



- (d) Self-declaration by the non-resident shareholder as to:
 - Eligibility to claim tax treaty benefits based on the tax residential status of the shareholder, including having regard to the Principal Purpose Test (if any), introduced in the applicable tax treaty with India;
 - No Permanent Establishment / fixed base in India in accordance with the applicable tax treaty;
 - · Shareholder being the beneficial owner of the dividend income to be received on the equity shares; and
 - Shareholder has no reason to believe that its claim for the benefits under the tax treaty is impaired in any manner.
- (iv) TDS to be deducted at higher rate in case of non-filers of return of income: Section 206AB of the Income Tax Act, 1961 has been made effective from July 1, 2021, which provides that where tax is required to be deducted at source on any sum or income or amount paid, or payable or credited, by a person to a specified person, the tax shall be deducted at the higher of the following rates, namely:
 - (a) at twice the rate specified in the relevant provision of the Income Tax Act, 1961; or
 - (b) at twice the rate or rates in force; or
 - (c) at the rate of 5% as prescribed in the said section.

If the provisions of Section 206AA of the Income Tax Act, 1961 is applicable to a specified person, in addition to the provision of Section 206AB of the Income Tax Act, 1961, the tax shall be deducted at higher of the two rates provided in Section 206AB and Section 206AA of the Income Tax Act, 1961.

The "specified person" means a person who has not filed the returns of income for both of the two assessment years relevant to the two previous years immediately prior to the previous year in which tax is required to be deducted, for which the time limit of filing return of income under sub-section (1) of Section 139 of the Income Tax Act, 1961 has expired; and whose aggregate of tax deducted at source and tax collected at source in his case is ₹ 50,000 or more in each of these two previous years. The specified person shall not include a non-resident who does not have a permanent establishment in India.

(v) In terms of Rule 37BA of the Income Tax Rules 1962, if dividend income on which tax has been deducted at source is assessable in the hands of a person other than the deductee, then such deductee should file declaration with Company in the manner prescribed in the Rules.

In order to enable the Company to determine the appropriate tax rate at which tax has to be deducted at source under the respective provisions of the Income Tax Act, 1961 and rules made thereunder, eligible shareholders are requested to provide the above-mentioned details and documents as applicable on or before September 4, 2023. The dividend, if declared at the Annual General Meeting, will be paid after deduction of tax at source as determined on the basis of the aforementioned documents provided by the respective shareholders as applicable to them and being found to be satisfactory. The Company is not obligated to apply the beneficial tax treaty rates at the time of deduction of tax at source on the dividend amount, which shall depend upon the completeness and satisfactory review by the Company of the documents submitted by the Non-resident Shareholders.

The members holding equity shares of the Company under multiple accounts and/or different status/category and single PAN, may note that higher of tax as applicable to the status in which equity shares held under a PAN will be considered on their entire holding in different accounts.

Note: All the above referred tax rates shall be duly enhanced by the applicable surcharge and cess, wherever applicable.

It may be noted that the aforementioned documents are required to be submitted to Company's Registrar and Share Transfer Agents (RTA), Messrs Link Intime India Private Limited at its dedicated link mentioned below - https://linkintime.co.in/formsreg/submission-of-form-15g-15h.html on or before September 4, 2023 at 17:00 Hrs Indian Standard Time (IST) in order to enable the Company to determine and deduct appropriate TDS / withholding tax rate.

No communication on the tax determination/deduction in respect of the said dividend shall be entertained post September 4, 2023 at 17:00 Hrs. It may be further noted that in case the tax on said dividend is deducted at a higher rate in absence of receipt of the aforementioned details/documents from an eligible shareholder, there would still be an option available with such shareholder to file the return of income and claim an appropriate refund, if eligible. All communications/queries in this respect should be addressed and sent to Company's Registrar and Share Transfer Agents, Messrs Link Intime India Private Limited at its email address vtldivtax@linkintime.co.in. The Company shall arrange to email a soft copy of TDS certificate to the concerned shareholders at their registered email addresses in due course.

Disclaimer: This Communication is not to be treated as an advice from the Company or its affiliates or Link Intime India Private Limited. Shareholders should obtain the tax advice related to their tax matters from a tax professional.

9. Members holding shares in dematerialised form may please note that their bank account details as furnished by the respective depositories to the Company will be considered for payment/remittance of dividend as per the applicable regulations of the Depositories. The Company or its Registrar and Share Transfer Agents will neither entertain nor act on any direct request from



such members for change/deletion in such bank account details. Further, instructions, if any, already given by them in respect of shares held in physical form, will not be automatically applicable to the dividend to be paid on shares held in dematerialised form. Members may therefore, give instructions regarding bank account details in which they wish to receive dividend to the Depository Participants. Members holding shares in physical form are requested to advise any change in their address or bank mandates to the Company/Registrar and Share Transfer Agents. In the event the Company is unable to pay the dividend to certain Members directly in their bank account through Electronic Clearing Service (ECS) or any other means due to non-registration of the Electronic Bank Mandate, the Company shall despatch the Dividend Warrant/Bankers Cheque/Demand Draft to such Members as per prevailing law.

- 10. Non-resident Indian Members are requested to inform Depositories/Registrar and Share Transfer Agents, as the case may be, immediately of:
 - (i) the change in the residential status on return to India for permanent Settlement; and
 - (ii) the particulars of their bank account maintained in India with complete name, branch, account type, account number and address of the bank with pin code number, if not furnished earlier.
- 11. During the year 2022-23, the Company has transferred ₹ 7,96,195/- being the unpaid and unclaimed dividend amount for the financial year 2014-15 on September 3, 2022 to the Investor Education and Protection Fund established by the Central Government pursuant to the provisions of Section 124 of the Companies Act, 2013 read with the Investor Education and Protection Fund Authority (Accounting, Audit, Transfer and Refund) Rules, 2016. Members who have so far not claimed or encashed the dividend warrant(s) for the financial year ended March 31, 2016 or any subsequent financial years, are requested to write to the Company or its Registrar and Share Transfer Agents, viz. Messrs Link Intime India Pvt. Ltd. for claiming dividends declared by the Company. Details of unpaid/unclaimed dividend amounts lying with the Company are available on the website of the Company.

As per Section 124(6) of the Companies Act, 2013 read with the Investor Education and Protection Fund Authority (Accounting, Audit, Transfer and Refund) Rules, 2016, all the shares in respect of which dividend has not been encashed or claimed for seven consecutive years or more shall be transferred to designated Demat Account of the IEPF Authority ("IEPF Account") within a period of thirty (30) days of such shares becoming due to be transferred to the IEPF Account. Accordingly, the Company has transferred 4,182 Equity Shares to the IEPF Account on September 9, 2022 after following the prescribed procedure.

The members whose unclaimed dividend and/or shares, if already transferred to IEPF Account/IEPF Authority may claim the dividend and/or shares, as the case may be, from the IEPF Authority by following the Refund Procedure as detailed on the website of IEPF Authority - http://www.iepf.gov.in/IEPF/refund.html.

- 12. This Notice of the AGM along with the Attendance Slip, Proxy Form, Route map of the venue of the Meeting and the Annual Report 2022-23 of the Company are being sent by e-mail to all the members whose e-mail addresses (IDs) are registered with the Company/Depository Participant(s) unless any member has requested for a hard /physical copy of the same. For members who have not registered their e-mail addresses, physical copies of the aforesaid documents are being sent by the permitted mode. Members, who wish to update or register their e-mail addresses, in case of Demat holding, may please contact the Depository Participant (DP) and register their e-mail address, as per the process advised by the DP; and in case of Physical holding, may send a request to the Registrar and Share Transfer Agents of the Company Messrs Link Intime India Pvt. Ltd. at rnt.helpdesk@linkintime.co.in providing Folio No., Name of shareholder, scanned copy of the share certificate (front and back), PAN (self-attested scanned copy), AADHAR (self-attested scanned copy).
- 13. Members desirous of obtaining any information on Annual Financial Statements of the Company at the AGM are requested to write to the Company atleast One Week (7 days) before the date of the AGM, so that the information required may be made available at the AGM.
- 14. The Securities and Exchange Board of India (SEBI) vide its Circular No. SEBI/HO/MIRSD/MIRSD_RTAMB/P/CIR/2021/655 dated November 3, 2021 read with clarification issued vide Circular No. SEBI/HO/MIRSD/MIRSD_RTAMB/P/CIR/2021/687 dated December 14, 2021, both superseded by Circular No. SEBI/HO/MIRSD/MIRSD-PoD-1/CIR/2023/37 dated March 16, 2023 has specified Common and Simplified Norms for processing Investor's Service. The shareholders holding shares in Physical mode are mandatorily require to record their PAN, KYC i.e. Address, Mobile Number, E-mail, Bank details, Specimen Signatures etc. along with Nomination details with the Company/Registrar and Share Transfer Agents (RTA) of the Company. The salient features and requirements of the circular are as follows:
 - (a) In case of Non-updation of KYC Folios wherein any ONE of the cited details/documents, (i.e. PAN, Address with PIN code, Email address, Mobile Number, Bank Account details, Specimen Signature and Nomination) are not available on or after October 1, 2023, shall be frozen as per SEBI circular. The securities in the frozen folios shall be eligible to lodge any grievance or avail service request from the RTA only after furnishing the complete documents/details as aforesaid and eligible for any payment including dividend only through electronic mode upon complying with the above stated requirements.
 - (b) Mandatory Linkage of PAN with Aadhaar As per the Central Board of Direct Taxes (CBDT), it is mandatory to link PAN with Aadhaar number by June 30, 2023. Security holders who are yet to link the PAN with Aadhaar number are requested to get the same done before June 30, 2023. Post June 30, 2023 or any other date as may be specified by the CBDT, RTAs shall accept only valid PANs and the ones which are linked to the Aadhaar number. The folios in which PAN is/are not valid as on the notified cut-off date of June 30, 2023 or any other date as may be specified by the CBDT, shall also be frozen.



The Company has again sent necessary communication in this regard to all the shareholders holding shares in Physical mode on May 17, 2023. The relevant formats for updation of PAN, KYC and Nomination details viz. Forms ISR-1, ISR-2, ISR-3, SH-13, SH-14 are available on Company website as well as the website of RTA.

In view of the above, we request you to submit the PAN, KYC and Nomination details at the earliest to the Company's Registrar and Share Transfer Agents, Messrs Link Intime India Pvt. Ltd.

- 15. SEBI vide its Notification dated January 24, 2022 has mandated that all requests for transfer of securities including transmission and transposition requests shall be processed only in dematerialized form as per amended Regulation 40 of the SEBI (Listing Obligations and Disclosure Requirements) Regulations, 2015. In view of the same and to eliminate all risks associated with physical shares and to avail various benefits of dematerialisation, members are advised to dematerialise the shares held by them in physical form.
 - Further, SEBI vide its Circular No. SEBI/HO/MIRSD/MIRSD_RTAMB/P/CIR/2022/8 dated January 25, 2022 has mandated the listed companies to issue securities in dematerialized form only while processing service requests viz. issue of duplicate securities certificate; claim from unclaimed suspense account; renewal/exchange of securities certificate; endorsement; subdivision/splitting of securities certificate; consolidation of securities certificates/folios; transmission and transposition. Accordingly, Members are requested to make service requests by submitting a duly filled and signed Form ISR 4, the format of which is available on the Company's website and on the website of the Registrar and Share Transfer Agents (RTA) of the Company. It may be noted that any service request can be processed only after the folio is KYC Compliant.
- 16. Members are requested to note that the Company's shares are under compulsory demat trading for all the investors. Therefore, the members holding equity shares of the Company in physical form are advised to dematerialize their shareholdings. The Company has connectivity from NSDL and CDSL and equity shares of the Company may be held in the electronic form with any Depository Participant (DP) with whom the members/investors are having their demat account. The ISIN No. for the Equity Shares of the Company is INE707A01012. In case of any query/difficulty in any matter relating thereto may be addressed to the Company's Registrar and Share Transfer Agents.
- 17. SEBI has mandated the submission of, interalia, Permanent Account Number (PAN) by every participant in securities market. Members holding shares in dematerialised form are, therefore, requested to submit the PAN to their Depository Participants with whom they are maintaining their demat accounts. Members holding shares in physical form should submit their PAN and bank account details by way of filing Form ISR-1/ISR-2 to the Company or to the Registrar and Share Transfer Agents- Messrs Link Intime India Pvt. Ltd.
- 18. As per the provisions of Section 72 of the Companies Act, 2013 read with Rule 19(1) of the Companies (Share Capital and Debentures) Rules, 2014 and SEBI Circular dated November 3, 2021, the facility for making nomination is available for the Members in respect of shares held by them. Members who have not yet registered their nomination are requested to register the same by submitting Form No. SH-13. If a member desires to opt out or cancel the earlier nomination and record a fresh nomination, he/she may submit the same in Form ISR-3 or SH-14 as the case may be. The said form can be downloaded from the Company's website or from the website of Registrar and Share Transfer Agents (RTA) of the Company. Members are requested to submit the said details to their Depository Participant in case the shares are held by them in dematerialized form and to the Registrar and Share Transfer Agents Messrs Link Intime India Pvt. Ltd. in case the shares are held in physical form.
- 19. Information pursuant to Regulation 36(3) of the SEBI (Listing Obligations and Disclosure Requirements) Regulations, 2015 and Clause 1.2.5 of the Secretarial Standard on General Meetings (SS-2) in respect of the Director seeking re-appointment at the ensuing Annual General Meeting is furnished in the Explanatory Statement which is annexed to the Notice and forms an integral part of the Notice. The Director has furnished the requisite consent/declaration for his re-appointment.
- 20. Messrs Link Intime India Pvt. Ltd., C-101, 247, Park, L.B.S. Marg, Vikhroli (West), Mumbai 400 083 continues to act in the capacity of Registrar and Share Transfer Agents of the Company. Messrs Link Intime India Pvt. Ltd. is also the depository interface of the Company with both NSDL and CDSL. Members are requested to address all correspondences, including dividend matters, to the said Registrar and Share Transfer Agents.
- 21. In compliance with the provisions of Section 108 of the Companies Act, 2013 read with Rule 20 of the Companies (Management and Administration) Rules, 2014 (as amended) and Regulation 44 of the SEBI (Listing Obligations and Disclosure Requirements) Regulations, 2015 (as amended), the Company is providing facility of Remote e-Voting ("Remote e-Voting is the facility of casting the votes by the Members using an electronic voting system for a place other than venue of the AGM on resolutions proposed to be considered at the AGM and as such all business may be transacted through Remote e-Voting") to its Members in respect of the business to be transacted at the AGM.

22. CDSL e-Voting System - For Remote e-Voting

I. The Company has entered into an agreement with Central Depository Services (India) Limited (CDSL) for facilitating voting through electronic means, as the authorized Remote e-Voting's agency. The Members who have cast their votes by Remote e-Voting prior to the AGM may also attend the AGM but shall not be entitled to cast their votes again.



II. The Notice calling the AGM has been uploaded on the website of the Company at www.vtlrewa.com. The Notice can also be accessed from the websites of the Stock Exchanges i.e. BSE Limited and National Stock Exchange of India Limited at www.bseindia.com and www.nseindia.com respectively. The AGM Notice is also disseminated on the website of CDSL (agency for providing the Remote e-Voting facility) i.e. www.evotingindia.com.

INSTRUCTIONS TO SHAREHOLDERS FOR REMOTE E-VOTING ARE AS UNDER:

- Step 1: Access through Depositories CDSL/NSDL e-Voting system in case of individual shareholders holding shares in demat mode.
- Step 2: Access through CDSL e-Voting system in case of shareholders holding shares in physical mode and non-individual shareholders in demat mode.
- (i) The Remote e-Voting period begins on Thursday, the September 7, 2023 at 9.00 A.M. and ends on Sunday, the September 10, 2023 at 5.00 P.M. During this period, shareholders of the Company, holding shares either in physical form or in dematerialized form, as on the cut-off date (record date) of September 4, 2023 may cast their vote electronically. The Remote e-Voting module shall be disabled by CDSL for voting thereafter. A person who is not a member as on the cut-off date should treat this Notice of AGM for information purposes only. The voting rights of the members shall be reckoned in proportion to their shareholding in the total paid-up equity share capital of the Company as on the cut-off date i.e. September 4, 2023.
 - Any person who acquires shares of the Company and becomes member of the Company after dispatch of the Notice and holding shares at the cut-off date i.e. September 4, 2023, may obtain login id and password by sending a request at helpdesk.evoting@cdslindia.com. However, if a person is already registered with CDSL for Remote e-Voting, then they can use their existing User ID and Password to cast the vote.
- (ii) Shareholders who have already voted prior to the AGM date would not be entitled to vote at the meeting venue.
- (iii) Pursuant to SEBI Circular No. SEBI/HO/CFD/CMD/CIR/P/2020/242 dated December 9, 2020, under Regulation 44 of the Securities and Exchange Board of India (Listing Obligations and Disclosure Requirements) Regulations, 2015, listed entities are required to provide Remote e-Voting facility to its shareholders, in respect of all shareholders' resolutions. However, it has been observed that the participation by the public non-institutional shareholders/retail shareholders is at a negligible level.

Currently, there are multiple Remote e-Voting service providers (ESPs) providing Remote e-Voting facility to listed entities in India. This necessitates registration on various ESPs and maintenance of multiple user IDs and passwords by the shareholders.

In order to increase the efficiency of the voting process, pursuant to a public consultation, it has been decided to enable Remote e-Voting to all the demat account holders, by way of a single login credential, through their demat accounts/websites of Depositories/Depository Participants. Demat account holders would be able to cast their vote without having to register again with the ESPs, thereby, not only facilitating seamless authentication but also enhancing ease and convenience of participating in Remote e-Voting process.

Step 1: Access through Depositories CDSL/NSDL e-Voting system in case of individual shareholders holding shares in demat mode.

(iv) In terms of SEBI Circular No. SEBI/HO/CFD/CMD/CIR/P/2020/242 dated December 9, 2020 on e-Voting facility provided by Listed Companies, Individual shareholders holding securities in demat mode are allowed to vote through their demat account maintained with Depositories and Depository Participants. Shareholders are advised to update their mobile number and e-mail-ID in their demat accounts in order to access Remote e-Voting facility.

Pursuant to abovesaid SEBI Circular, Login method for Remote e-Voting for Individual shareholders holding securities in Demat mode is given below:

Type of shareholders	Login Method
Individual Shareholders holding securities in Demat mode with CDSL	(1) Users who have opted for CDSL Easi / Easiest facility, can login through their existing user id and password. Option will be made available to reach Remote e-Voting page without any further authentication. The URL for users to login to Easi / Easiest are https://web.cdslindia.com/myeasitoken/home/login or visit www.cdslindia.com and click on Login icon and select My Easi New (Token) Tab.
	(2) After successful login the Easi / Easiest user will be able to see the Remote e-Voting option for eligible companies where the Remote e-Voting is in progress as per the information provided by the company. On clicking the Remote e-Voting option, the user will be able to see Remote e-Voting page of the Remote e-Voting service provider for casting their vote during the Remote e-Voting period. Additionally, there is also links provided to access the system of all Remote e-Voting Service Providers i.e. CDSL/NSDL/KARVY/LINKINTIME, so that the user can visit the Remote e-Voting service providers' website directly.



Type of shareholders	Login Method
	(3) If the user is not registered for Easi/Easiest, option to register is available at https://web.cdslindia.com/myeasitoken/home/login.
	(4) Alternatively, the user can directly access Remote e-Voting page by providing Demat Account Number and PAN No. from a Remote e-Voting link available on www.cdslindia.com home page or click on https://evoting.cdslindia.com/Evoting/EvotingLogin. The system will authenticate the user by sending OTP on registered Mobile & E-mail as recorded in the Demat Account. After successful authentication, user will be able to see the Remote e-Voting option where the Remote e-Voting is in progress and also able to directly access the system of all Remote e-Voting Service Providers.
Individual Shareholders holding securities in demat mode with NSDL	(1) If the user is already registered for NSDL IDeAS facility, please visit the e-Services website of NSDL. Open web browser by typing the following URL: https://eservices.nsdl.com either on a Personal Computer or on a mobile. Once the home page of e-Services is launched, click on the "Beneficial Owner" icon under "Login" which is available under 'IDeAS' section. A new screen will open. The user will have to enter their User ID and Password. After successful authentication, the user will be able to see Remote e-Voting services. Click on "Access to Remote e-Voting" under Remote e-Voting services and the user will be able to see Remote e-Voting page. Click on company name or Remote e-Voting service provider name and the user will be re-directed to Remote e-Voting service provider website for casting their vote during the Remote e-Voting period.
	(2) If the user is not registered for IDeAS e-Services, option to register is available at https://eservices.nsdl.com. Select "Register Online for IDeAS" Portal or click at https://eservices.nsdl.com/SecureWeb/IdeasDirectReg.jsp.
	(3) Visit the Remote e-Voting website of NSDL. Open web browser by typing the following URL: https://www.evoting.nsdl.com either on a Personal Computer or on a mobile. Once the home page of Remote e-Voting system is launched, click on the icon "Login" which is available under 'Shareholder/Member' section. A new screen will open. The user will have to enter their User ID (i.e. your sixteen digit demat account number hold with NSDL), Password/OTP and a Verification Code as shown on the screen. After successful authentication, the user will be redirected to NSDL Depository site wherein the user can see Remote e-Voting page. Click on company name or e-Voting service provider name and the user will be redirected to Remote e-Voting service provider website for casting their vote during the Remote e-Voting period.
Individual Shareholders (holding securities in demat mode) login through their Depository Participants	The user can also login using the login credentials of their demat account through their Depository Participant registered with NSDL/CDSL for Remote e-Voting facility. After successful login, the user will be able to see Remote e-Voting option. Once the user click on Remote e-Voting option, the user will be redirected to NSDL/CDSL Depository site after successful authentication, wherein the user can see Remote e-Voting feature. Click on company name or e-Voting service provider name and the user will be redirected to Remote e-Voting service provider's website for casting their vote during the Remote e-Voting period.

Important Note: Members who are unable to retrieve User ID/ Password are advised to use Forget User ID and Forget Password option available at abovementioned website.

Helpdesk for Individual Shareholders holding securities in demat mode for any technical issues related to login through Depository i.e. CDSL and NSDL.

Login type	Helpdesk details
	Members facing any technical issue in login can contact CDSL helpdesk by sending a request at helpdesk.evoting@cdslindia.com or contact at toll free no. 1800 22 55 33.
	Members facing any technical issue in login can contact NSDL helpdesk by sending a request at evoting@nsdl.co.in or call at toll free no.: 1800 1020 990 and 1800 22 44 30.



Step 2: Access through CDSL e-Voting system in case of shareholders holding shares in physical mode and non-individual shareholders (i.e. other than Individuals, HUF, NRI etc.) holding securities in demat mode.

- (v) Login method for Remote e-Voting for shareholders holding securities in physical mode and shareholders other than Individual Shareholders holding shares in Demat form.
 - (1) The shareholders should log on to the Remote e-Voting website www.evotingindia.com.
 - (2) Click on "Shareholders" module.
 - (3) Now enter your User ID.
 - (a) For CDSL: 16 digits beneficiary ID.
 - (b) For NSDL: 8 Character DP ID followed by 8 Digits Client ID.
 - (c) Shareholders holding shares in physical form should enter Folio Number registered with the Company.
 - (4) Next enter the Image Verification as displayed and Click on Login.
 - (5) If the shareholder is holding shares in demat form and had logged on to www.evotingindia.com and voted on an earlier Remote e-Voting of any company, then their existing password is to be used.
 - (6) If the shareholder is a first-time user follow the steps given below:

Particulars	For Shareholders holding securities in physical mode and other than individual shareholders holding securities in Demat Form.
PAN	Enter your 10 digit alpha-numeric PAN issued by Income Tax Department (Applicable for both demat shareholders as well as physical shareholders)
	 Shareholders who have not updated their PAN with the Company/Depository Participant are requested to use the sequence number sent by Company/RTA or contact Company/RTA.
Dividend Bank Details	Enter the Dividend Bank Details or Date of Birth (in dd/mm/yyyy format) as recorded in your
OR	demat account or in the company records in order to login.
Date of Birth (DOB)	• If both the details are not recorded with the depository or company, please enter the member id/folio number in the Dividend Bank details field as mentioned in instruction (3).

- (vi) After entering these details appropriately, click on "SUBMIT" tab.
- (vii) Shareholders holding shares in physical form will then directly reach the Company selection screen. However, shareholders holding shares in demat form will now reach 'Password Creation' menu wherein they are required to mandatorily enter their login password in the new password field. Kindly note that this password is to be also used by the demat holders for voting for resolutions of any other company on which they are eligible to vote, provided that company opts for Remote e-Voting through CDSL platform. It is strongly recommended not to share your password with any other person and take utmost care to keep your password confidential.
- (viii) For shareholders holding shares in physical form, the details can be used only for Remote e-Voting on the resolutions contained in this Notice.
- (ix) Click on the EVSN for 'Vindhya Telelinks Limited' on which the shareholder choose to vote.
- (x) On the voting page, the shareholder will see "RESOLUTION DESCRIPTION" and against the same the option "YES/NO" for voting. Select the option YES or NO as desired. The option YES implies that the shareholder assent to the Resolution and option NO implies that the shareholder dissent to the Resolution.
- (xi) Click on the "RESOLUTIONS FILE LINK" if the shareholder wish to view the entire Resolution details.
- (xii) After selecting the resolution, the shareholder has decided to vote on, click on "SUBMIT". A confirmation box will be displayed. If the shareholder wish to confirm their vote, click on "OK", else to change their vote, click on "CANCEL" and accordingly modify their vote.
- (xiii) Once the shareholder "CONFIRM" their vote on the resolution, the shareholder will not be allowed to modify their vote.
- (xiv) The shareholder can also take a print of the votes cast by clicking on "Click here to print" option on the Voting page.
- (xv) If a demat account holder has forgotten the login password then Enter the User ID and the image verification code and click on Forgot Password & enter the details as prompted by the system.



(xvi) Additional Facility for Non - Individual Shareholders and Custodians - For Remote e-Voting only.

- Non-Individual Shareholders and Custodians are required to log on to www.evotingindia.com and register themselves in the "Corporates" module.
- A scanned copy of the Registration Form bearing the stamp and sign of the entity should be emailed to helpdesk.evoting@cdslindia.com.
- After receiving the login details a Compliance User should be created using the admin login and password. The Compliance User would be able to link the account(s) for which they wish to vote on.
- The list of accounts linked in the login will be mapped automatically & can be delink in case of any wrong mapping.
- It is Mandatory that a scanned copy of the Board Resolution and Power of Attorney (POA) which they have issued in favour of the Custodian, if any, should be uploaded in PDF format in the system for the scrutiniser to verify the same.
- Alternatively, Non Individual Shareholders are required to send the relevant Board Resolution/Authority letter etc.
 together with attested specimen signature of the duly authorized signatory who are authorized to vote, to the Scrutiniser
 at the e-mail address: rkmaoffice@gmail.com and to the Company at headoffice@vtlrewa.com, if they have not
 uploaded the same in the CDSL Remote e-Voting system for the scrutiniser to verify the same.

PROCESS FOR THOSE SHAREHOLDERS WHOSE E-MAIL/MOBILE NO. ARE NOT REGISTERED WITH THE COMPANY/ DEPOSITORIES:

- (1) For Physical Shareholders Please provide necessary details like Folio No., Name of shareholder, scanned copy of the share certificate (front and back), PAN (self-attested scanned copy of PAN card), AADHAR (self-attested scanned copy of Aadhar Card) by e-mail to the Registrar and Share Transfer Agents of the Company Messrs Link Intime India Pvt. Ltd. at rnt.helpdesk@linkintime.co.in or to the Company at headoffice@vtlrewa.com.
- (2) For Demat shareholders Please update your e-mail id & mobile no. with your respective Depository Participant (DP).
- (3) For Individual Demat shareholders Please update your e-mail id & mobile no. with your respective Depository Participant (DP) which is mandatory for Remote e-Voting through Depository.

If the shareholders have any queries or issues regarding Remote e-Voting from the CDSL Remote e-Voting System, they can write an e-mail to helpdesk.evoting@cdslindia.com or contact at toll free no. 1800 22 55 33.

All grievances connected with the facility for voting by electronic means may be addressed to Shri Rakesh Dalvi, Sr. Manager, Central Depository Services (India) Limited, A Wing, 25th Floor, Marathon Futurex, Mafatlal Mill Compounds, N. M. Joshi Marg, Lower Parel (East), Mumbai - 400013 or send an e-mail to helpdesk.evoting@cdslindia.com or call at toll free no. 1800 22 55 33.

- 23. The Company has appointed Shri Rajesh Kumar Mishra (Certificate of Practice No. 4433), Partner, R.K. Mishra & Associates, Company Secretaries in whole time practice or failing him Shri Hemant Singh (Membership No. 413866), Practising Chartered Accountant as the Scrutiniser(s) to scrutinise the Remote e-Voting process in a fair and transparent manner.
- 24. The Company has appointed Shri Rajesh Kumar Mishra (Certificate of Practice No. 4433), Partner, R.K. Mishra & Associates, Company Secretaries in whole time practice and Shri Hemant Singh (Membership No. 413866), Practising Chartered Accountant as the Scrutiniser(s) to scrutinise the voting through ballot/poll process at the AGM in a fair and transparent manner.
- 25. The Chairman shall, at the AGM, at the end of discussion on the resolutions on which voting is to be held, allow voting with the assistance of Scrutiniser, by use of 'Ballot/Polling Paper' for all those members who are present at the AGM but have not cast their votes by availing the Remote e-Voting facility.
- 26. The Scrutiniser shall after the conclusion of voting at the AGM, will first count the votes cast at the AGM and thereafter unblock the votes cast through Remote e-Voting in the presence of at least two witnesses not in the employment of the Company and shall make, not later than Forty Eight hours of the conclusion of the AGM, a consolidated Scrutinisers' Report of the total votes cast in favour or against, if any, to the Chairman or a person authorised by him in writing in that behalf, who shall countersign the same and declare the result of the voting forthwith.
- 27. The results of voting on the Resolutions moved at the AGM shall be declared on or after the AGM of the Company and shall be deemed to be passed on the date of AGM. The said result would be displayed at the Registered Office as well as Corporate Office of the Company, intimated to the Stock Exchanges where the Company's Equity Shares are listed and shall also be displayed along with the Scrutinisers' Report on the Company's website www.vtlrewa.com and on the website of CDSL immediately after the declaration of result by the Chairman or a person authorized by him in writing in that behalf. The results shall also be immediately forwarded to BSE Limited and National Stock Exchange of India Ltd.



EXPLANATORY STATEMENT PURSUANT TO SECTION 102 (1) OF THE COMPANIES ACT, 2013

The following Statement sets out all material facts relating to the Special Business mentioned in the accompanying Notice dated May 18, 2023:

Item No. 4

The Company is required under Section 148 of the Companies Act, 2013 read with the Companies (Cost Records and Audit) Rules, 2014, as amended from time to time, to have the audit of its cost records for products covered under the Companies (Cost Records and Audit) Rules, 2014 conducted by a Cost Accountant in practice. The Board of Directors of the Company in its Meeting held on May 18, 2023, has on the recommendation of the Audit Committee approved the appointment of Messrs D. Sabyasachi & Co., Cost Accountants (Registration Number - 000369) as the Cost Auditors of the Company for the Financial Year 2023-24 at a remuneration of ₹75,000/- (Rupees Seventy Five Thousand) only plus reimbursement of applicable Goods and Services Tax and actual out of pocket and travelling expenses incurred in connection with cost audit work.

In accordance with the provisions of Section 148(3) of the Companies Act, 2013 read with Rule 14 of the Companies (Audit and Auditors) Rules, 2014, the remuneration payable to the Cost Auditors as recommended by the Audit Committee and approved by the Board of Directors has to be ratified by the Members of the Company. Accordingly, the consent of the Members is sought by way of an Ordinary Resolution as set out at Item No. 4 of the Notice for ratification of the remuneration payable to the Cost Auditors of the Company for the Financial Year ending on March 31, 2024.

None of the Directors / Key Managerial Personnel of the Company and their relatives is, in any way, concerned or interested, financially or otherwise, in the resolution set out at Item No. 4 of the accompanying Notice.

The Board recommends the Ordinary Resolution set out in Item No. 4 of the accompanying Notice for approval of the Members of the Company.





Annexure 'A'

Disclosures/additional information as required under the SEBI (Listing Obligations and Disclosure Requirements) Regulations, 2015 and Secretarial Standard on General Meetings ('SS-2') pertaining to Director recommended for re-appointment as referred to in the accompanying Notice/Explanatory Statement.

Name of Director	Shri Harsh V. Lodha	
DIN	00394094	
Date of Birth & Age	13.02.1967 (56 years)	
Nationality	Indian	
Date of First Appointment on the Board of Directors of the Company	05.05.2004	
Qualifications	Chartered Accountant	
Experience (including nature of expertise in specific functional areas)/ brief resume	He holds a Bachelor's Degree in Commerce from Calcutta University and is a qualifie	
Number of Shares held in the Company including shareholding as a beneficial owner	Nil	
List of Directorships held in other companies	Listed Companies: 1. Alfred Herbert (India) Ltd. 2. Birla Corporation Ltd. 3. Universal Cables Ltd. 4. Birla Cable Ltd. Unlisted Companies: 5. Baroda Agents & Trading Co. Pvt. Ltd.* 6. Birla Furukawa Fibre Optics Pvt. Ltd. 7. East India Investment Co. Pvt. Ltd.* 8. Gwalior Webbing Co. Pvt. Ltd* 9. Hindustan Gum & Chemicals Ltd. 10. J.K. Fenner (India) Ltd. 11. Oneworld Resources Pvt. Ltd. 12. Punjab Produce Holdings Ltd*. 13. RCCPL Pvt. Ltd. 14. The Punjab Produce & Trading Co. Pvt. Ltd.*	



Chairman/Member of the Committees of A.

Chairman/Member of the Committees of	A. Chairman:
the Boards of the Companies in which	A.1 Corporate Social Responsibility Committee
he is Director	<u>Listed Companies</u>
	1. Birla Corporation Ltd.
	2. Universal Cables Ltd.
	<u>Unlisted Companies</u>
	3. Hindustan Gum & Chemicals Ltd.
	4. RCCPL Pvt. Ltd.
	5. The Punjab Produce & Trading Co. Pvt. Ltd.
	A.2 Stakeholders Relationship Committee
	<u>Listed Companies</u>
	1. Birla Corporation Ltd.
	B. Member:
	B.1 Nomination and Remuneration Committee
	Listed Company
	1. Birla Corporation Ltd
	<u>Unlisted Company</u>
	2. RCCPL Pvt. Ltd.
	B.2 Corporate Social Responsibility Committee
	Unlisted Company
	Gwalior Webbing Co. Pvt. Ltd.
	C. Committee of Directorship:
	<u>Listed Company</u>
	1. Birla Corporation Ltd.
	Unlisted Company
	2. RCCPL Pvt. Ltd.
Resignation from listed entities in the	None
past three (3) years	
Relationship with other Directors.	None
Manager and Key Managerial Personnel	TVOTIC
of the Company	
. ,	5
Number of Meetings of the Board	5 out of 5
attended during the year 2022-23	
	Liable to retire by rotation
appointment	
Remuneration last drawn by such	The remuneration paid/payable pertaining to the financial year 2022-23 comprises of
person, if applicable and Remuneration	
sought to be paid	thereof and remuneration/compensation by way of profit related commission as disclosed
	in the Report of Corporate Governance. He continues to be eligible for Sitting Fees and
	remuneration/compensation by way of profit related commission or otherwise payable
	to Non-Executive Directors of the Company as recommended by the Nomination and
	Remuneration Committee.
* As per the disclosure given by Shri Harsh V Lo	ı odha, Punjab Produce Holdings Ltd., Baroda Agents & Trading Co. Pvt. Ltd., East India Investment

Chairman:

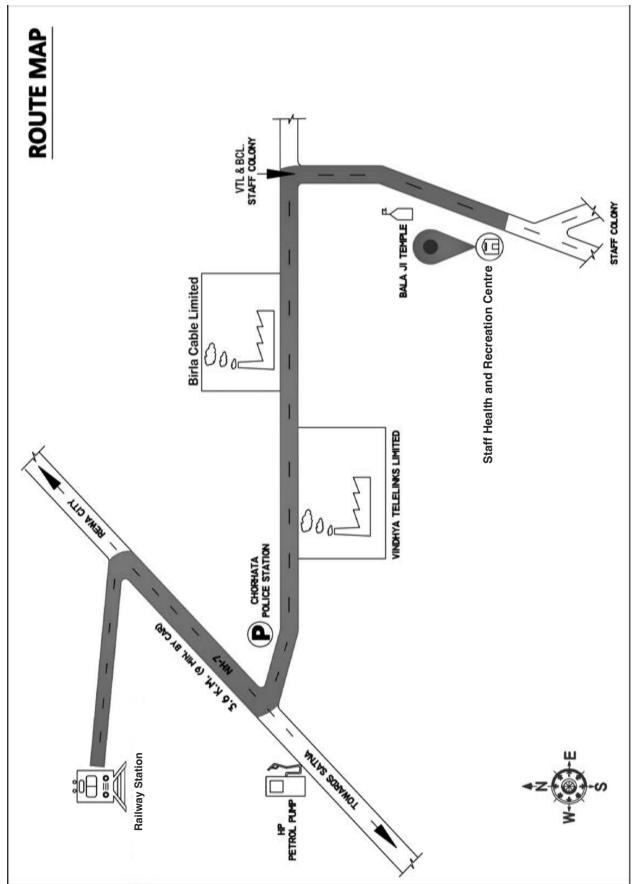
Registered Office: Udyog Vihar, P.O. Chorhata, Rewa - 486 006 (M.P.) May 18, 2023 By Order of the Board of Directors for Vindhya Telelinks Limited

Dinesh Kapoor Company Secretary

^{*} As per the disclosure given by Shri Harsh V. Lodha, Punjab Produce Holdings Ltd., Baroda Agents & Trading Co. Pvt. Ltd., East India Investment Co. Pvt. Ltd., Gwalior Webbing Co. Pvt. Ltd. and The Punjab Produce & Trading Co. Pvt. Ltd. have filed Form DIR-12 with the Ministry of Corporate Affairs on the basis of an illegal direction from one of the Administrators Pendentelite of the Estate of Priyamvada Devi Birla purportedly acting as a chairman of a meeting of Board of Directors of the abovementioned companies held on October 19, 2020 that Shri Harsh V. Lodha has ceased to be a director in the said companies. The wrongful act has been done without Shri Harsh V. Lodha's knowledge, consent and without proper compliance with the provisions of law which has been legally challenged by him. There has been no valid cessation of Shri Harsh V. Lodha's directorship in the said companies. The legality of such actions is also subject to the decision of Court. Therefore, Shri Harsh V. Lodha has disclosed the same and as and when the matter is decided finally he will act accordingly.



ROUTE MAP FOR VENUE OF 40th AGM





DIRECTORS' REPORT

TO THE SHAREHOLDERS

The Board of Directors has the pleasure of presenting its Fortieth Annual Report of the business and operations of your Company, together with the Audited Financial Statements of the Company for the financial year ended March 31, 2023.

SUMMARY OF FINANCIAL RESULTS & STATE OF COMPANY'S AFFAIRS

Description	Amount (₹ in lakhs)			
	Stand	Standalone		lidated
	2022-23	2021-22	2022-23*	2021-22
Revenue from Operations	290011.06	132394.90	290011.06	132394.90
Other Income	1381.13	3100.63	1381.13	3100.63
Earnings before Finance Costs, Depreciation and Tax	29435.78	19106.14	33739.96	33735.81
Finance Costs	7311.54	5685.96	7311.54	5685.96
Profit before Depreciation and Tax	22124.24	13420.18	26428.42	28049.85
Depreciation and Amortization	1772.02	2219.97	1772.02	2219.97
Profit before Tax	20352.22	11200.21	24656.40	25829.88
Tax Expenses	4921.86	2739.62	6125.24	6501.91
Net Profit for the year	15430.36	8460.59	18531.16	19327.97

^{*} Not comparable with that of the previous financial year 2021-22 for the reason as stated in detail under the heading "SUBSIDIARIES, ASSOCIATES AND JOINT VENTURE".

The financial statements for the financial year ended March 31, 2023 have been prepared in accordance with Ind AS in terms of the provisions of Section 133 of the Companies Act, 2013 read with the Companies (Indian Accounting Standards) Rules, 2015 as amended from time to time.

GENERAL & CORPORATE MATTERS

Your Company continues to operate in two business segments i.e. Cable and Engineering Procurement and Construction (EPC). There has been no change in the nature of business of the Company.

During the year under review, your Company achieved standalone Revenue from Operations of ₹ 290011.06 lakhs as compared to ₹ 132394.90 lakhs in the previous year registering a growth of about 119%. The EPC business segment registered a growth in revenue of 164% because of surge in order book as a result of large value order awarded under Jal Jeevan Mission which is under execution, whereas Cable business segment has registered an increase of around 36% in revenue in comparison with the previous financial year due to increased volume and better product mix. The standalone Profit before Depreciation and Tax for the year stood at ₹ 22124.24 lakhs (comprising of Cable business segment ₹ 9148.74 lakhs and that of EPC business segment ₹ 12975.50 lakhs) as compared to ₹ 13420.18 lakhs in the corresponding previous year (comprising of Cable business segment ₹ 9392.53 lakhs and that of EPC business segment ₹ 4027.65 lakhs) recording an impressive overall growth of around 65% year on year basis. The detailed operational working of your Company for the year is provided in the Management Discussion and Analysis forming a part of this Report.

The Company achieved an export revenue of ₹ 13103.73 lakhs during the year under review as compared to ₹ 6502.87 lakhs in the previous year registering a growth of about 102%. The Company sees further growth opportunities in export front in future as India is very well positioned to take advantage of global supply chain resilience and the multi-sourcing shift in the global markets. Your Company is fully equipped with state-of-the-art facilities for telecom and other cables with widest range and best in class products conforming to customised specifications for meeting the emerging demand from various end users in global market places.

In 2022, the total world optical fibre cable consumption grew by 5.90%, year-on-year basis, reaching 534.90 million FKM. The industry quite successfully weathered challenges such as preform and fibre supply tightness, helium gas shortages, high raw material costs, labour shortages and not to mention about the re-surge of covid in China during late 2022 and early 2023 period. A market research report from the Business Research company sees double-digit growth for optical fibre cable through 2026 at global level. The rising demand for higher bandwidth and faster speed connections will enhance the growth of the optical fibre cable market. There is a surge in demand for high bandwidth from enterprises and individuals due to increased use of the internet for video calls, gaming, online shopping and social media.

India's internet economy is expected to reach \$1 trillion by 2030 from the current \$175 billion. The growth of India's internet economy will be driven by a combination of factors such as increasing adoption of digital technologies among internet users in Tier 2 + locations, and the digitisation of large traditional businesses and the growth of the startup ecosystem. India has also implemented one of the



fastest rollout of 5G services in the world and its moving at absolute warp speed, for being able to unlock tremendous economic and technology benefits from it. This reflects an amazing representation of India's inventiveness and ability to adapt and adopt new technologies rapidly which augurs well for telecom cable and related infrastructure industry which is poised to leverage the significant planned investment by telecom operators in setting up the underlying infrastructure and catapult itself as a strong backbone of digital revolution. The 5G drive in India is expected to remain strong going forward, with telecom operators, consumers and enterprises joining in for the ride. While 5G adoption is expected to ramp-up, so are the use cases on the enterprise front. The telecom industry is also expected to see an increased ARPU and expansion of the telecom eco-system as demand for operational innovation rises. The current demand for data and the end user experience will make India a leading 5G nation and the leading nation for digitalization due to incredible speed of 5G rollout in India.

The National Broadband Mission targets to fiberise 70% of India's base transceiver stations (BTS) by fiscal year 2025 is an ideal requirement for the efficient rollout of 5G services. However, the fiberisation at 35% in India as of June, 2022, more than 3 lakh KMs may have to be covered at the pan-India level between fiscal year 2023 and fiscal year 2025. Further there is a huge variance across states with fiberisation at ~40% in metro and 31-33% in some Category C circles. Fiberisation is less at 25-30% in some Category B and Category C circles such as Himachal Pradesh, Uttar Pradesh East and West Bengal. Success of early 4G to 5G conversion hinges on improvement in fiberisation levels in Metros. A major reason for the slow pace of fiberisation is Right of the Way (ROW) cost, which ranges from several lakh to a few crore across circles. While the central government has taken efforts to maintain a uniform ROW cost across circles, the high disparity has been a huge roadblock to reaching the fiberisation target. Further, the 5G latency and capacity requirements suggest that fibre will be necessary for backhaul links. Backhaul speeds of 100 Gbps are likely, which are impossible with twisted pair copper. As per an estimate, telcos may have to collectively splurge substantial amount in capex spends to adequately fiberise telecom towers and in turn, ensure a meaningful roll out of 5G services across India. Full scale 5G deployments across India would entail densification of networks, and in turn, sizable investments in backhaul infrastructure via fiberisation as only 35% of telecom towers are fiberized now. With relatively low penetration of fibre in India, an estimated capex in the range of ₹1.50 lakh crores to ₹ 2.50 lakh crores would be needed over the next 4-5 years to achieve the remaining 35% - 36% fiberisation target and spend on incremental BTS for 5G. Backhaul has to do with connecting the core of a mobile network to nodes and then onto towers, to transmit data, elements that are vital for an effective 5G mobile broadband operation. However, such sizable capex spends in tower fiberisation won't be a cakewalk as telcos' debt levels remain elevated and are set to rise further after the 5G spectrum sale. The technology upgradation to 5G coupled with customer upgrades from 2G/4G services to 5G will drive core telecom business growth, but non-telco businesses such as enterprise, cloud/digital services and fixed broadband will also be crucial to drive industry growth enabling telcos to allocate adequate resources for network expansion thereby including passive optical fibre cable networks.

The Indian data centre industry has witnessed a surge in investor and operator activities, on account of it being a huge-growth market but currently being underserved by existing supply and facing strong demand from a variety of end users. Multiple tailwinds eg. accelerated adoption of cloud services, increasing digitization and data localisation requirement, rollout of 5G and increased bandwidth, explosion in data creation and consumption, business continuity and back-up plans, etc. are driving the growth and these tailwinds are expected to continue into the foreseeable future. The Company is seized of the emerging opportunities particularly for high fibre count specialty optical fibre cables for data centre applications and is in the process of upgrading its manufacturing facilities for catering to the huge envisaged growth in demand arising from data centre industry in domestic and global market places.

Indian Railways is set to see a record capital expenditure (capex) of ₹ 2.6 trillion in fiscal year 2023-24. This would give a push to the massive infrastructure expansion lined up and the government's share would contribute around ₹ 2.4 trillion to this- the highest ever. The outlay in the Union Budget for Railways will bolster construction activities, including relating to Railway Signaling and Quad Cables, Rolling Stock Cables amongst others which augurs well for the Company, being one of the key suppliers of Railway Signaling, Quad and E-beam Cables for railway applications.

Your Company is gradually augmenting production capacity of its state-of-the-art production facility for manufacturing a widest range of optical fibre cables conforming to various domestic and international specifications keeping pace with growth in demand for contemporary as well as high precision/quality products. Your Company's Electron Beam Irradiation facility ("E-Beam cable facility") which helps to cross link the Polymer jacket of the cables have been successfully stabilized and is now operating at par optimum capacity level and delivering superior products conforming to national and international standards for a variety of applications. In order to derive economies of scale, further increase in the capacity of E-Beam Cable facility is under implementation to cater to the increased business demands in all the user segments like solar energy, railways, ship building and the new technology segments. The Company has also entered into an in-principle understanding for export of cables from this facility to European market through a renowned global player in order to achieve optimum capacity utilization considering ongoing expansion in capacity which is likely to be operational by second quarter of ensuing fiscal year.

The EPC business segment of your Company is on track to become one of the prominent, well diversified infra project solution provider in India. Based on its expertise in managing diverse infrastructure projects, the division contributes as a partner in growth exerting positive impact on customers as well as on society. Existing business verticals for the EPC business segment, interalia, includes Telecom network rollouts both under IP1 and EPC models, Irrigation, Sewerage, Water supply infrastructure, Power distribution, and substation projects in addition to civil construction and city gas distribution pipeline projects.

The EPC telecom vertical was impacted by the general economic situation as the government-planned projects under BharatNet did not materialize. One of the key focus areas under the government's Bharat Net project was to strengthen digital connectivity across the country, especially in rural areas. The government plans to invest heavily in expanding the reach of high-speed internet to remote



areas, which will help in bridging the digital divide. However, a significant cut in spending from the Universal Service Obligation Fund (USOF) in Financial Year 2022-23 against the Budget targets indicates that for the sixth continuous year, the government's spending to provide connectivity to rural and remote areas to bridge the digital divide has slowed down. For the Financial Year 2023-24, the spending from the USOF is pegged at ₹ 10,400 crores, over three times higher than the revised estimates for the Financial Year 2022-23. Currently, a major allocation of the USOF goes towards the BharatNet project.

While in the Power Distribution vertical, the cost increase, extreme volatility in the commodity prices and rising interest rates had a dampening effect on the overall financial performance. During the same time, market opportunities for Water and Irrigation projects remained positive due to thrust of the Government of India on drinking water pipeline projects to each rural household through Jal Jeevan Mission. Performance for the year under review was led by the Water distribution segment with your Company executing a mega rural drinking water project in the State of Uttar Pradesh in association with M/s Gaja Engineering Pvt. Ltd. under an unincorporated Joint Venture. Your Company's strong project management capabilities, man management skills, robust supply chain, dependable sub-contractors and experienced team with rich project management expertise is helping the Company in rolling out this mega project with desired pace and perfection.

With the current global economy best described as slow, uncertain, challenging, difficult, volatile and unpredictable, the infrastructure sector in India is cautiously optimistic based on huge budgetary outlay for the sector by the central and state governments which may provide immense opportunities of growth to your Company given its strength in executing projects in the relevant fields in which it operates. The Government of India is also looking to redefine 'infrastructure' and devise a new framework to ease flow of funds to the sector which augurs well for EPC business segment of your Company.

FOREIGN TECHNICAL COLLABORATION

The Company entered into a Radox® Technology Cooperation Agreement with HUBER+SUHNER AG, Switzerland ("H+S") for manufacturing of H+S RADOX® products for Rolling stock cable applications in Indian Railway industry by using technical know-how and assistance of H+S. The Company foresees growth opportunities in supply of Railway E-Beam cables and other products (H+S RADOX® products) directly to the rolling stock industry besides Indian Railways and its allied companies.

CAPITAL EXPENDITURE

During the year under review, the Company continued its focus on judicious capital allocation and incurred capital expenditure aggregating to ₹ 1983.02 lakhs, consisting of addition to (a) Buildings of ₹ 21.01 lakhs; (b) Plant & Equipment of ₹ 1663.24 lakhs; and (c) Other Fixed Assets of ₹ 298.77 lakhs for further capacity expansion/ augmentation.

DIVIDEND

After considering the Company's profitability, free cash flow, overall financial performance and other parameters, the Board of Directors of your Company is pleased to recommend a Dividend of ₹ 15/- (previous year ₹ 10/-) per equity share of face value ₹ 10/- each (i.e. 150%) for the financial year ended on March 31, 2023. The payment of Dividend shall be subject to deduction of Tax at source as per the prescribed rate under Income Tax Act, 1961 and relevant rules framed thereunder. The distribution of Dividend on equity shares, if approved by the Members at the ensuing Annual General Meeting, will result in pay out of ₹ 1777.63 lakhs. The dividend recommended is in accordance with the Company's Dividend Distribution Policy. No amount has been transferred to the General Reserve for the financial year 2022-23.

The Dividend Distribution Policy of the Company as formulated in compliance with Regulation 43A and other applicable provisions of the Listing Regulations, as amended from time to time, is uploaded on the Company's website and can be accessed at weblink: https://www.vtlrewa.com/Policies/DDP.pdf.

UNPAID DIVIDEND

The disclosure relating to year wise amount of unpaid/unclaimed dividend lying in Unpaid Dividend account and the corresponding shares which are liable to be transferred to the Investor Education and Protection Fund (IEPF) during the current financial year and the due date of such transfer is provided in the Corporate Governance Report which forms a part of the Annual Report.

SHARE CAPITAL

The paid-up Equity Share Capital of the Company as at March 31, 2023 stood at ₹ 1185.09 lakhs. During the year under review, the Company has neither issued shares with differential rights as to dividend voting or otherwise nor has granted stock options or sweat equity under any scheme. Further, none of the Directors of the Company holds investments convertible into equity shares of the Company as on March 31, 2023.

During the Financial Year 2022-23, the Company has not issued changed reclassified or sub-divided converted or reduced any Equity Shares/Convertible Securities/Warrants/Sweat Equity Shares/Employee Stock Options and there is no change in voting rights and buy back of shares.

DEPOSITS/FINANCE

During the year under review, your Company has not accepted any public deposits within the meaning of Section(s) 73 to 76 of the Companies Act, 2013 and the Companies (Acceptance of Deposits) Rules, 2014 and as such no amount on account of principal or interest on public deposits was outstanding as on the date of the Balance Sheet.



Your Company continued to optimise bank borrowings by focusing on cash flows and working capital management. The Company has fully redeemed balance 160 Non-Convertible Debentures (NCDs) aggregating to ₹ 1600.00 lakhs alongwith accrued interest thereon during the year under review. The Company's financial discipline and prudence is reflected in the reasonable credit rating ascribed by the external rating agency.

CORPORATE GOVERNANCE

Pursuant to Regulation 34(3) read with Para C of Schedule V of the SEBI (Listing Obligations and Disclosure Requirements) Regulations, 2015 as amended from time to time ("Listing Regulations") the Management Discussion and Analysis, Report on Corporate Governance and a Certificate by the Managing Director & CEO confirming compliance by all the Board Members and Senior Management Personnel with Company's Code of Conduct and Auditors' Certificate regarding compliance of conditions of Corporate Governance are made a part of the Annual Report.

CORPORATE SOCIAL RESPONSIBILITY INITIATIVES

As a part of its initiative under Corporate Social Responsibility (CSR), your Company has undertaken CSR activities, projects and programmes broadly in accordance with Schedule VII of the Companies Act, 2013 read with Companies (Corporate Social Responsibility Policy) Rules, 2014 and CSR Annual Action Plan 2022-23 read with the Company's CSR Policy. The CSR activities as detailed in Note No. 43 of financial statements have been carried out in and around the local areas where the Company operates and nearby localities.

The Annual Report on CSR activities as required under the Companies (Corporate Social Responsibility Policy) Rules, 2014 is given in **Annexure-I** which is attached hereto and forms a part of the Directors' Report. The Corporate Social Responsibility Policy of the Company is available on the website of the Company i.e. https://www.vtlrewa.com/Policies/CSR.pdf.

DIRECTORS' RESPONSIBILITY STATEMENT

To the best of their knowledge and belief and according to the information and explanations obtained by them, your Directors make the following statements in terms of Section 134(3)(c) of the Companies Act, 2013:

- (a) that in the preparation of the annual financial statements for the year ended March 31, 2023, the applicable accounting standards read with requirements set out under Schedule III to the Companies Act, 2013 have been followed and there are no material departures from the same;
- (b) that such accounting policies as mentioned in Notes to the financial statements have been selected and applied consistently and judgement and estimates have been made that are reasonable and prudent so as to give a true and fair view of the state of affairs of the Company as at March 31, 2023 and of the profit of the Company for the year ended on that date;
- (c) that proper and sufficient care has been taken for the maintenance of adequate accounting records in accordance with the provisions of Companies Act, 2013 for safeguarding the assets of the Company and for preventing and detecting fraud and other irregularities;
- (d) that the annual financial statements have been prepared on a going concern basis;
- that proper internal financial controls were in place and that the financial controls were adequate and were operating effectively;
 and
- (f) that proper systems to ensure compliance with the provisions of all applicable laws were in place and that such systems were adequate and operating effectively.

RISK MANAGEMENT AND ADEQUACY OF INTERNAL FINANCIAL CONTROLS

Your Company's system of financial and compliance controls with reference to the financial statements and risk management is embedded in the business process by which the Company pursues its objectives.

The Risk Management Committee constituted by the Board of Directors is in compliance with the Regulation 21 and other applicable provisions of the Listing Regulations, as amended. The Risk Management Policy of the Company has also been formulated by the Board of Directors in compliance with the applicable provisions of the Listing Regulations and the Companies Act, 2013 which lays down the procedures about the risk assessment and mitigation thereof.

The Risk Management Committee, Audit Committee and the Board of Directors assess and monitor regularly the framework for identification evaluation and prioritization of risks mechanism to mitigate risks process that methodically track governance objectives risk ownership/accountability compliance with policies and decisions that are set through the governance process risks to those objectives and services and effectiveness of risk mitigation and controls besides inherent risks associated with the products/goods and services dealt with by the Company as well as execution of turnkey projects of EPC business segment. Your Company's approach to address business risks and compliance functions is comprehensive across both the business segments and includes periodic review of such risks and a framework for mitigating and reporting mechanism of such risks. In the opinion of the Board of Directors there are no material risks which may threaten the existence of the Company.

The Company has laid down the policies and procedures for internal financial controls for ensuring the orderly and efficient conduct of its business in order to achieve the strategic operational and other objectives over a long period and that its exposure to risks are within



acceptable limits. In addition the policies and procedures have been designed with an intent to ensure safeguarding of Company's assets the prevention and detection of frauds and errors the accuracy in completeness of the accounting records and the timely preparation of reliable financial information.

The management is committed to ensure effective internal financial controls environment which provides assurance on the efficiency of Company's business operations coupled with adherence to its established policies safety/security of its assets besides orderly and legitimate conduct of business in the circumstances which may reasonably be foreseen. The Company has defined organisation structure authority levels delegated powers internal procedures rules and guidelines for conducting business transactions. The Company's system and process relating to internal controls and procedures for financial reporting have been designed to provide reasonable assurance regarding the reliability of financial reporting and the preparation of financial statements for external purposes in accordance with the Companies Act, 2013, Companies (Indian Accounting Standards) Rules, 2015 and other relevant provisions of the Act and rules made thereunder and all other applicable regulatory/statutory guidelines etc. for disclosures with reference to financial statements.

Your Company's internal control systems are supplemented by an extensive program of internal audit by an independent firm of Chartered Accountants. Internal audits are conducted at regular intervals and a summary of the observations and recommendations of such audits are placed before the Audit Committee. The Internal Auditors as well as the Audit Committee conduct an evaluation of the adequacy and effectiveness of the system of internal financial controls system on an ongoing basis.

The Board has also implemented systems to ensure compliance of all applicable laws to the Company which were effective and operative. At quarterly intervals the Company Secretary & Compliance Officer places before the Board a certificate alongwith a detailed statement certifying compliance of various laws and regulations as applicable to the business and operations of the Company after obtaining confirmation from all functional heads responsible for compliance of such applicable laws and regulations. The Company Secretary is responsible for compliance of corporate laws including the Companies Act, 2013, SEBI Act and rules/guidelines, other corporate laws/rules and regulations and Listing Regulations including any statutory amendment(s), modification(s) or enactment(s) thereto to the extent apply and extend to the Company.

INDUSTRIAL RELATIONS, SAFETY AND SUSTAINABILITY

Industrial relations remained cordial throughout the year. Your Directors recognize and appreciate the sincere and hard work, loyalty, dedicated efforts and contribution of all the employees in the uninterrupted journey of satisfactory financial performance of the Company. The Board would also like to place on record its appreciation for dedicated and exemplary services rendered by employees at all levels in the prevailing challenging times in ensuring safe and reliable operations/project(s) execution throughout the year. The changes in the world of work since the onset of Covid-19 pandemic led to reimagine value proposition by putting in place creative structure for employees at all levels that allows innovation, growth to work and accelerate competitive advantage to the Company. Further, the Company is proactively reskilling and upselling its employees at all levels to remain competitive, adapt to changes in market and to respond to new business opportunities resulting from rapid pace of technological changes. The Company has also built a culture of openness where employee engagement is encouraged in problem-solving process at each level.

Your Company continues to accord a very high priority to both industrial safety and environmental protection and these are ongoing process at the Company's plant and facilities and also at respective project sites to maintain high awareness levels. The Company has stressed the need to adopt the highest safety standards on projects undertaken by the Engineering, Procurement and Construction (EPC) business segment with the emphasis on ensuring safety on all projects under execution. Your Company is conscious of the importance of environmentally clean and safe operations so as to ensure safety of all concerned and compliance of applicable environmental regulations and to this end working continuously towards reduction in waste for disposal. The Company as a policy reevaluates safety standards and practices from time to time including through its safety committee with representation from all areas of manufacturing and follow up through regular meetings to take progress and action item in order to raise the bar of safety standards for its people as well as users and customers. The Company is also accelerating ESG strategies as well as resilience to the dynamics that are taking place globally because of climate change by learning, adapting and innovating towards a new context.

The Company embraces sustainability goals in a much bigger way. The employees at all levels are deeply involved in driving sustainable operations in manufacturing facilities and also in and around project sites through innovations and enabling community initiatives in health, hygiene, sanitation and waste management thereby simultaneously fostering increased job satisfaction and motivation amongst employees.

RECOGNITION

Your Company's manufacturing facilities continue to remain certified by independent and reputed external agencies as being compliant as well as aligned with the external standards for Quality Management System as per ISO 9001:2015 & TL 9000 R6.3/R5.7 H, Environmental Management System as per ISO 14001:2015, Occupational Health and Safety Management System as per ISO 45001:2018, Business Continuity Management System as per ISO 22301:2012, Rail Quality Management System as per ISO/TS 22163:2017 and Information Security Management System as per ISO 27001:2013. During the year, the audits for these Certifications established continuous improvement in performance against these standards.

Your Board of Directors is pleased to state that the EPC business segment of the Company was recognized and awarded as one of the Best Brands for the year 2022 by The Economic Times (ET) after rigorous evaluation process and taking into consideration brand equity, value delivered by the Company to its customers and market presence, etc.



DIRECTORS

Shri R.C. Tapuriah, Non-Executive Independent Director of the Company left for heavenly abode on September 14, 2022. The Board of Directors expresses with utmost grief its heartfelt condolences on the sudden and untimely sad demise of Shri R.C. Tapuriah, who will always be remembered for his endearing and noticeable qualities of modesty and simplicity for someone of his stature and bearings.

During the year under review, Smt. Rashmi Dhariwal (DIN: 00337814) has been appointed as a Non-Executive Independent Director of the Company, not liable to retire by rotation, for a period of Five (5) consecutive years with effect from November 14, 2022 to November 13, 2027 by way of a Special Resolution passed by the members of the Company through Postal Ballot on December 22, 2022.

In accordance with the provisions of Section 152 of the Companies Act, 2013 and the Company's Articles of Association, Shri Harsh V. Lodha (DIN: 00394094), Director shall retire by rotation at the ensuing Annual General Meeting and being eligible has offered himself for re-appointment as a Director of the Company. The Board recommends his re-appointment for the consideration of the members of the Company at the ensuing Annual General Meeting. As required under the Regulation 36(3) of the Listing Regulations and relevant provisions of the Secretarial Standard on the General Meeting (SS-2), the brief resume and other details of Shri Harsh V. Lodha are given as the Annexure to the Notice of the ensuing Annual General Meeting which is being sent to the shareholders along with the Annual Report.

BUSINESS RESPONSIBILTY AND SUSTAINABILITY REPORT

In compliance with the Regulation 34(2)(f) of the Listing Regulations, the Business Responsibility and Sustainability Report for the year ended March 31, 2023 and the required disclosures thereunder form an integral part of the Annual Report.

KEY MANAGERIAL PERSONNEL

Shri Y.S. Lodha, Managing Director & CEO, Shri Saurabh Chhajer, Chief Financial Officer (CFO) and Shri Dinesh Kapoor, Company Secretary continue to be the Key Managerial Personnel (KMP) of the Company throughout during the year under review.

DECLARATION BY INDEPENDENT DIRECTORS

All Independent Directors of your Company viz. Shri S.K. Misra, Shri Shiv Dayal Kapoor, Smt. Kiran Aggarwal, Shri P.S. Dasgupta and Smt. Rashmi Dhariwal have severally given a declaration pursuant to Section 149(7) of the Companies Act, 2013 that they meet the criteria of Independence as laid down under Section 149(6) of the Companies Act, 2013 and that they are registered in the data bank of Indian Institute of Corporate Affairs for life time as per Section 150 of the Companies Act, 2013 and rules framed there under. They have also furnished the Declaration and Confirmation pursuant to Regulation 25(8) of the Listing Regulations affirming compliance to the criteria of Independence as provided under Regulation 16(1)(b) of the Listing Regulations, as amended. The Independent Directors have individually confirmed that they are not aware of any circumstances or situation which exist or may be reasonably anticipated that could impair or impact their ability to discharge their duties with an objective independent judgment and without any external influence. Based on the declarations and confirmations of the Independent Directors and after undertaking due assessment of the veracity of the same the Board of Directors recorded their opinion that all the Independent Directors are independent of the Management and have fulfilled all the conditions as specified under the governing provisions of the Companies Act, 2013 and the Listing Regulations.

MEETINGS OF BOARD AND COMPOSITION OF COMMITTEES

During the year under review, the Board met five (5) times viz. on May 23, 2022, August 9, 2022, September 24, 2022, November 14, 2022 and February 10, 2023.

As required under Section 177(8) read with Section 134(3) of the Companies Act, 2013 and the rules framed thereunder, the composition and meetings of the Audit Committee were in line with the provisions of the Companies Act, 2013 and the Listing Regulations. During the year under review, all the recommendations of the Audit Committee were accepted by the Board of Directors. The requisite details of Audit Committee alongwith composition, number of meetings of all other Board Committees held during the year under review and attendance at the meetings are provided in the Report on Corporate Governance forming a part of the Annual Report.

PERFORMANCE EVALUATION OF BOARD COMMITTEES & DIRECTORS

Pursuant to the Provisions of the Companies Act, 2013 and Listing Regulations and the Guidance Note on Board Evaluation issued by SEBI, the Board of Directors of the Company carried out the annual evaluation of its own performance and that of its Committees and individual Directors, inter-alia, to assess the skill set and contribution that are desired recognising that competencies and experiences evolves over time. The manner in which annual evaluation has been carried out by the Board of Directors is given in the Report on Corporate Governance which forms a part of the Annual Report. During the process of evaluation, the Board of Directors also considered the criteria for evaluation of performance of Independent Directors and the Board of Directors formulated by the Nomination and Remuneration Committee. The Independent Directors carried out the annual performance evaluation of the Chairman (taking into account the views of non-executive directors and the Managing Director), the Non-Independent Directors and the Board as a whole, and the same was also reviewed and deliberated by the Board of Directors. The performance evaluation of independent directors was carried out by the entire Board of Directors, excluding the directors being evaluated. In conclusion, the Board of Directors was satisfied with the performance and functioning of the Board, its Committees and individual members.



SELECTION AND APPOINTMENT OF DIRECTORS AND THEIR REMUNERATION

The Board of Directors in consonance with the recommendation of Nomination and Remuneration Committee (NRC) has adopted a terms of reference which, inter-alia, deals with the criteria for identification of members of the Board of Directors and selection/appointment of the Key Managerial Personnel/Senior Management Personnel of the Company. The NRC recommends appointment of Director/appointment or re-appointment of Managing Director based on their qualifications, expertise positive attributes and independence/professional expertise in accordance with prescribed provisions of the Companies Act, 2013, governing rules framed thereunder and Listing Regulations. The NRC, in addition to ensuring diversity of race and gender, also considers the impact the appointee would have on Board's balance of professional experience background viewpoints skills and areas of expertise.

The Board of Directors in consonance with the recommendation of Nomination and Remuneration Committee has also adopted the Remuneration Policy for the Directors, Key Managerial Personnel and Senior Managerial Personnel. In consonance with the recommendation of the Nomination and Remuneration Committee, the Board of Directors in its meeting held on May 18, 2023, accorded the approval to the amended Remuneration Policy to widen the level of employees covered under "Senior Management of the Company" in consonance with the SEBI (Listing Obligations and Disclosure Requirements) (Amendment) Regulations, 2023. The guiding principles of the Remuneration Policy are stated in the Report on Corporate Governance which forms part of the Annual Report. The Remuneration Policy is uploaded on the website of the Company and the weblink of the same is https://www.vtlrewa.com/Policies/Remuneration.pdf.

VIGIL MECHANISM/WHISTLE BLOWER POLICY

In terms of the provisions of Section 177(9) of the Companies Act, 2013, the Company has implemented a Vigil Mechanism/ Whistle Blower Policy to deal with instances of fraud and mis-management, if any, and conducting business with integrity including in accordance with all applicable laws and regulations. No employee has been denied access to the Vigilance Officer as well as Chairman of the Audit Committee. The details of the Vigil Mechanism and Whistle-Blower Policy are explained in the Report on Corporate Governance and also posted on the website of the Company.

MAINTENANCE OF COST RECORDS

The requirement of maintenance of cost records as specified by the Central Government under sub-section (1) of section 148 of the Companies Act, 2013 and have the audit of its cost records conducted by a Cost Accountant is applicable in respect of certain specified products of the Company and accordingly such accounts and records are made and maintained by the Company.

AUDITORS

Messrs BGJC & Associates LLP, Chartered Accountants (Registration No. 003304N/N500056) were appointed as the Statutory Auditors of the Company for a term of five (5) consecutive years commencing from the conclusion of 37th AGM till the conclusion of the 42nd AGM in terms of the provisions of Section 139 of the Companies Act, 2013 read with the Companies (Audit and Auditors) Rules, 2014, as amended. The Auditors have confirmed to the Company that they continue to remain eligible to hold office as Auditors and are not disqualified from being so appointed as Statutory Auditors under the Companies Act, 2013, the Chartered Accountants Act, 1949 and the rules and regulations framed thereunder.

The Board of Directors on the recommendation of the Audit Committee, has re-appointed Messrs D. Sabyasachi & Co., Cost Accountants (Registration No. 000369), as the Cost Auditors for conducting the audit of the cost records maintained by the Company in respect of certain specified products of the Company covered under the Companies (Cost Records and Audit) Rules, 2014 and fixed their remuneration based on the recommendation of the Audit Committee. The remuneration together with applicable Goods and Services Tax thereon and reimbursement of out of pocket expenses to be paid to the Cost Auditors is subject to ratification by the members in the ensuing Annual General Meeting of the Company. The Cost Audit Report in respect of applicable specified products covered under the Companies (Cost Records and Audit) Rules, 2014 pertaining to the financial year ended March 31, 2022 was filed by the Company on August 29, 2022 with the concerned authorities.

AUDITORS' REPORT

The Auditors' Report on the financial statements of the Company forms a part of the Annual Report. There is no qualification, reservation, adverse remark, disclaimer or modified opinion in the Auditors' Report which calls for any further comments or explanations. Further, during the year under review, the Auditors have not reported any matter under Section 143(12) of the Companies Act, 2013, therefore, no detail is required to be disclosed in pursuance to Section 134(3) (ca) of the Companies Act, 2013.

SECRETARIAL AUDITOR

Pursuant to the provisions of Section 204 of the Companies Act, 2013 and the Companies (Appointment and Remuneration of Managerial Personnel) Rules, 2014, Messrs R.K. Mishra & Associates, Practising Company Secretaries, were appointed to undertake the Secretarial Audit of the Company for the year ended March 31, 2023. The Report of the Secretarial Auditor is given in the prescribed form in **Annexure-II** which is attached hereto and forms a part of the Directors' Report.

No qualification or observation other remarks or disclaimer have been made by Messrs R.K. Mishra & Associates in the Secretarial Audit Report which calls for any comments or explanations.



COMPLIANCE WITH SECRETARIAL STANDARDS

The Company has proper system in place to ensure compliance with the provisions of applicable Secretarial Standards. During the year under review, your Company has complied with applicable provisions of Secretarial Standards i.e. SS-1 and SS-2 relating to "Meetings of Board of Directors" and "General Meetings" respectively issued by the Institute of Company Secretaries of India.

RELATED PARTY TRANSACTIONS

All related party transactions that were entered into by the Company during the financial year under review were generally on arms' length basis and in the ordinary course of business. The disclosure of related party transactions as required under Section 134(3) (h) of the Companies Act, 2013 read with Rule 8 of the Companies (Accounts) Rules, 2014 in prescribed Form AOC-2 is given in **Annexure-III** which is attached hereto and forms a part of the Directors' Report. There are no material significant related party transactions entered into by the Company with its Promoters, Directors, Key Managerial Personnel or other designated persons which may have a potential conflict with the interest of the Company at large.

All related party transactions are placed before the meeting(s) of Audit Committee for its review and approval. Prior omnibus approval of the Audit Committee is obtained on an annual basis for a financial year for the transactions which are of a foreseen and repetitive in nature. The statement giving details of all related party transactions entered into pursuant to the omnibus approval together with relevant documents/information, as required, are placed before the Audit Committee for review and updation on quarterly basis. The Policy on materiality and dealing with Related Party Transactions ('RPT Policy') is uploaded on the Company's website and can be accessed at weblink: https://www.vtlrewa.com/Policies/RPT.pdf.

SUBSIDIARIES, ASSOCIATES AND JOINT VENTURE

Your Company has three wholly owned unlisted subsidiaries namely August Agents Limited, Insilco Agents Limited and Laneseda Agents Limited. None of the subsidiary companies is a material unlisted subsidiary company as defined under Regulation 24(1) of the Listing Regulations. During the year under review, there was no change in the number of subsidiaries or in nature of business of subsidiaries.

Birla Visabeira Private Limited, an existing joint venture company and also an Associate Company within the meaning of Section 2(6) of Companies Act, 2013 and is presently engaged predominantly in standalone dark fibre networks rollout and related operation & maintenance businesses in the telecommunications sector. The joint venture's financial performance during the period under review was adversely impacted due to liquidity constraints and slower than expected growth in offtake of the networks in select telecom circles in which it operates.

Apart from Birla Visabeira Private Limited, Universal Cables Limited (UCL), Birla Corporation Limited (BCL) and Punjab Produce Holdings Limited (PPHL) are Associate companies within the meaning of Section 2(6) of the Companies Act, 2013 read with definition of the term 'Associate' as per Indian Accounting Standard (Ind AS)-28. UCL, BCL and PPHL have delivered a satisfactory financial performance during the year under review.

A Statement containing the salient features of the financial statements of associate companies and a joint venture company except *subsidiary companies as prescribed under the first provise to sub-section (3) of section 129 of the Companies Act, 2013 read with rule 5 of The Companies (Accounts) Rules, 2014 is provided as an Annexure to the consolidated financial statements and therefore not repeated for the sake of brevity. In accordance with the provisions of Section 136 of the Companies Act, 2013 read with Listing Regulations, the Company's audited financial statements including the consolidated financial statements and all other documents required to be attached thereto is put up to the Company's website: www.vtlrewa.com.

A report on the performance of financial position of three associate companies and a joint venture company except *subsidiary companies as per the provisions of the Companies Act, 2013 is provided as part of the consolidated financial statements and hence not repeated herein for the sake of brevity.

*Note: The information regarding Audited/Unaudited Financial Statements including Special Purpose Ind AS Standalone Financial Statements of the three wholly owned unlisted subsidiary companies for the financial year ended March 31, 2023 are not being furnished as the same have not been made available to the Company by certain delinquent ex-directors of the subsidiary companies who are having unauthorised and illegal possession of the books of account and other records of the subsidiary companies and they are not allowing access to other directors of the subsidiary companies. The Company being the holding company and the other Board Members of the respective subsidiaries are taking necessary actions in this regard in accordance with law as legally advised.

CONSOLIDATED FINANCIAL STATEMENTS

The audited consolidated financial statements of the Company as of and for the year ended March 31, 2023 have also been prepared in the same form and manner as that of the Company and are in accordance with the applicable provisions of the Companies Act, 2013, the rules framed thereunder and Listing Regulations read together with governing Indian Accounting Standard (Ind AS)-110 "Consolidated Financial Statements" and Indian Accounting Standard (Ind AS)-28 "Accounting for Investments in Associates and Joint Ventures" and forms a part of the Annual Report.

The consolidated financial statements for the year ended March 31, 2023 have been prepared without considering the financial results of three wholly owned subsidiaries (Unquoted Non-Banking Financial Companies) viz. August Agents Ltd., Insilco Agents Ltd. and Laneseda Agents Ltd. ("the Subsidiaries") due to reasons stated hereinabove.





PARTICULARS OF LOANS, GUARANTEES AND INVESTMENTS UNDER SECTION 186 OF THE COMPANIES ACT, 2013

The particulars of Loans, Guarantees and Investments in pursuance to Section 186 of the Companies Act, 2013 have been disclosed in the financial statements read together with Notes annexed to and forming an integral part of the financial statements.

DISCLOSURE OF RATIO OF REMUNERATION OF DIRECTORS AND KEY MANAGERIAL PERSONNEL, ETC.

As required under Section 197(12) of the Companies Act, 2013 read with Rule 5(1) of the Companies (Appointment and Remuneration of Managerial Personnel) Rules, 2014, the statement of disclosure of remuneration and such other details as prescribed therein are given in Annexure-IV which is attached hereto and forms a part of the Directors' Report.

ANNUAL RETURN

Annual Return of the Company as per Section 92(3) of the Companies Act, 2013 is uploaded on website of the Company and the same can be accessed at the weblink; https://www.vtlrewa.com/Annual-Return.pdf.

PARTICULARS OF EMPLOYEES

The information required pursuant to Section 197 (12) of the Companies Act, 2013 read with Rule 5(2) and 5(3) of The Companies (Appointment and Remuneration of Managerial Personnel) Rules, 2014 in respect of employees of the Company are given in Annexure-V which is attached hereto and forms a part of the Directors' Report.

CONSERVATION OF ENERGY, TECHNOLOGY ABSORPTION AND FOREIGN EXCHANGE EARNING AND OUTGO

As required under Section 134(3)(m) of the Companies Act, 2013 read with Rule 8 of The Companies (Accounts) Rules, 2014, the information on Conservation of Energy, Technology Absorption and Foreign Exchange Earning and Outgo are given in Annexure-VI which is attached hereto and forms a part of the Directors' Report.

GENERAL

Your Directors state that no disclosure or reporting is required in respect of the following matters as there were no transactions or events concerning the same during the year under review:

- The Managing Director of the Company does not receive any remuneration or commission from any of the subsidiaries of the Company.
- (b) No significant or material orders were passed by the Regulators or Courts or Tribunals which impact the going concern status of the Company and its operations in future.
- The Company has zero tolerance towards sexual harassment at workplace and has adopted a Policy on prevention prohibition and redressal of sexual harassment at workplace and has also constituted an Internal Complaints Committee(s) in line with the requirements of The Sexual Harassment of Women at Workplace (Prevention, Prohibition and Redressal) Act. 2013 and Rules made thereunder. During the year under review, no case was filed or reported in pursuance to the provisions of the said Act.
- There have been no material changes and commitments which affect the financial position of the Company that have occurred between the end of the financial year to which the financial statements relate and the date of this Report.
- (e) No frauds were reported by the Auditors in terms of Section 143(12) of the Companies Act, 2013 and rules framed thereunder.
- The Company has neither filed any application under the Insolvency and Bankruptcy Code, 2016 (31 of 2016), as amended from time to time, nor has availed one time settlement with respect to any loans from banks or financial institutions.

ACKNOWLEDGEMENT

The Board desires to place on record its grateful appreciations for the excellent assistance and co-operation received from the State Government and continued support extended to the Company by the bankers, investors, vendors and esteemed customers, overseas technical collaborator and other business associates/institutions. Your Directors also wish to place on record their sincere thanks and infinite appreciations to all the employees of the Company for their unstinted commitment and valuable contribution for sustainable growth and improved financial performance of the Company.

For and on behalf of the Board of Directors

Harsh V. Lodha

Chairman (DIN: 00394094)

Managing Director & CEO

(DIN: 00052861)

Y. S. Lodha

Place: Satna Date: May 18, 2023





ANNEXURE-I

ANNUAL REPORT ON CSR ACTIVITIES FOR FINANCIAL YEAR ENDED ON MARCH 31, 2023

1. Brief outline on CSR Policy of the Company:

As per the provisions of the Companies Act, 2013 and rules framed thereunder, the Company has formulated its CSR Policy with the vision to actively focus, interalia, on CSR activities, projects and programmes relating to:

- (i) Health care including preventive health care and sanitation;
- (ii) Promoting education and education relating to culture, employment enhancing vocation skills and livelihood enhancement projects;
- (iii) Measures for reducing inequalities faced by socially and economically backward groups;
- (iv) Ensuring environment sustainability, ecological balance, animal welfare, conservation of natural resources and maintaining quality of soil, air and water;
- (v) Training to promote rural sports and nationally recognized sports;
- (vi) Rural development projects; and
- (vii) Disaster management including relief, rehabilitation and reconstruction activities, etc.

as more specifically covered under Schedule VII to the Companies Act, 2013.

2. Composition of CSR Committee:

SI. No.	Name of Director	Designation/ Nature of Directorship	Number of meetings of CSR Committee held during the year	Number of meetings of CSR Committee attended during the year
1	Shri H.V. Lodha	Chairman (Non-Executive Director)	2	2
2	Shri S.K. Misra	Member (Independent Director)	2	2
3	Smt. Kiran Aggarwal	Member (Independent Director)	2	2

3. Provide the web-link(s) where Composition of CSR committee, CSR Policy and CSR projects approved by the Board are disclosed on the website of the Company:

Web link for Composition of CSR Committee - https://www.vtlrewa.com/Committees/CSR.html

Web link for CSR Policy - https://www.vtlrewa.com/Policies/CSR.pdf

Web link for CSR Project -

https://www.vtlrewa.com/Investor_Relation/Other_Information/CSR_Projects/CSR-Projects-for-F-Y-2022-23.pdf

4. Provide the executive summary along with web-links(s) of Impact Assessment of CSR projects carried out in pursuance of sub-rule (3) of rule 8 of the Companies (Corporate Social Responsibility Policy) Rules, 2014, if applicable:

Not applicable to the Company for the time being.

- 5. (a) Average net profit of the Company as per section 135(5): ₹ 13342.33 lakhs.
 - (b) Two percent of average net profit of the Company as per section 135(5): ₹ 266.85 lakhs.
 - (c) Surplus arising out of the CSR projects or programmes or activities of the previous financial years: ₹ 1.51 lakhs
 - (d) Amount required to be set off for the financial year, if any: NIL
 - (e) Total CSR obligation for the financial year (5b+5c-5d): ₹ 268.36 lakhs
- 6. (a) Amount spent on CSR Projects (both ongoing and other than ongoing Project): ₹ 77.16 lakhs
 - (b) Amount spent in Administrative Overheads: NIL
 - (c) Amount spent on Impact Assessment, if applicable: Not Applicable
 - (d) Total amount spent for the Financial Year (6a+6b+6c): ₹ 77.16 lakhs [Excluding balance unspent earmarked amount of ₹ 191.20 lakhs pertaining to the ongoing CSR project(s) to be spent based on the progress of the concerned project(s)]



(e) CSR amount spent or unspent for the Financial Year:

Total Amount		Amount Unspent (₹ in lakhs)			
Spent for the Financial Year. (₹ in lakhs)	ncial Year. CSR Account as per section 135(6) Schedule VII as per secon				
(\ III lakiis)	Amount	Date of transfer	Name of the Fund	Amount	Date of transfer
77.16	191.20	27.04.2023		Not Applicable	

(f) Excess amount for set off, if any:

SI. No.	Particular	Amount (₹ in lakhs)
(i)	Two percent of average net profit of the Company as per section 135(5)	
(ii)	Total amount spent for the Financial Year	
(iii)	Excess amount spent for the Financial Year [(ii)-(i)]	Not Applicable
(iv)	Surplus arising out of the CSR projects or programmes or activities of the previous Financial Years, if any	140t/tppiloable
(v)	Amount available for set off in succeeding Financial Years [(iii) - (iv)]	

7. Details of Unspent Corporate Social Responsibility amount for the preceding three Financial Years:

SI. No.	Preceding Financial Year(s)	Amount transferred to Unspent CSR Account under section	under Section	unt in spent in the to any fund specified remaining to under Schedule VII as be spent in tount financial per second proviso to succeeding	to any fund specified under Schedule VII as per second proviso to		remaining to be spent in succeeding Financial	Deficiency, if any
		135(6) (₹ in lakhs)	135(6) (₹ in lakhs)	(₹ in lakhs)	Amount (₹ in lakhs)	Date of Transfer	Years (₹ in lakhs)	
1.	2021-22	176.16	NIL	176.16	Not Applicable NIL		NIL	NIL

8. Whether any capital assets have been created or acquired through Corporate Social Responsibility amount spent in the Financial Year (Yes/No): Yes

If yes, enter the number of Capital assets created/acquired: Nine (9)

Furnish the details relating to such asset(s) so created through Corporate Social responsibility amount spent in the Financial Year:

SI. No.	Short Particulars of the property or asset(s) (including complete address	Pincode of the	Date of Creation	Amount of CSR spent (₹ in lakhs)	Details of entity/ Authority/ beneficiary of the registered owner		
	and location of the property)	or asset(s)			CSR Registration Number, if applicable	Name	Registered address
1.	Oxygen Gas Generation PSA Plant		23-08-2022	52.46			
2.	Ventilators for Neuro ICCU		11-05-2022	20.78			
3.	Microscope for Neuro Surgery Departrment		20-06-2022	78.50	-	M.P. Birla Hospital, Satna (M.P.)	P.O. Birla Vikas, Satna (M.P.)
4.	Medical Instruments and Equipments for Neuro Surgery Department	485005	26-12-2022	92.45			
5.	Endoscopy for Neuro Surgery Department		28-03-2023	34.27	IV.A.		
6.	Medical Equipments for Department of Laparoscopic Surgery Department		23-07-2022	40.42	-		
7.	Other Medical Instruments for Department of Laparoscopic Surgery Department		28-03-2023	2.58			



SI. No.	Short Particulars of the property or asset(s) (including complete address	Pincode of the	Date of Creation	Amount of CSR spent (₹ in lakhs)	Details of entity/ Authority/ beneficiary of the registered owner		
	and location of the property)	property or asset(s)			CSR Registration Number, if applicable	Name	Registered address
8.	Hospital Beds		24-06-2022	4.25			
9.	Hospital Furniture		29-03-2023	0.75		M.P. Birla	P.O. Birla
10.	Part cost of construction of a new block for expansion of hospital beds in the existing building of M.P. Birla Hospital, Satna (M.P.)	485005	Work-in- Progress (Refer Note No. 2 below)	10.00	N.A.	Hospital, Satna (M.P.)	Vikas, Satna (M.P.)
11.	Construction of new School Building at Chitrakoot (Satna) to be named as "Priyamvada Birla Vedic and Sanskrit Vidyapeeth" for Pomotion of Sanskrit language and Indian culture under the aegis of Shree Balram Deshik Sanskrit Vidyapith.	485244	Work-in- Progress (Refer Note No. 2 below)	51.51	CSR00024742	Shree Balram Deshik Sanskrit Vidyapith	House No. 3, Acharya Ashram, Nayagaown, Chitrakoot, Satna, (M.P.)
	Total			387.97			

Note(s):

Place: Satna

Date: May 18, 2023

- (1) CSR amount of ₹ 387.97 lakhs includes an amount of ₹ 150.30 lakhs spent during the previous financial year 2021-22 for capital assets created/acquired during the financial year 2022-23.
- (2) Ongoing CSR Project(s): Balance earmarked unspent amount of ₹ 191.20 lakhs has been transferred to a special Bank Account on 27.04.2023 in pursuance to Sub-section (6) of Section 135 of the Companies Act, 20213 and rules made thereunder and to be spent based on progress of the ongoing project(s).
- 9. Specify the reason(s) if the Company has failed to spend two percent of the average net profit as per Section 135(5): Not Applicable.

For and on behalf of the Board of Directors

Harsh V. Lodha Chairman

(DIN: 00394094)

Y. S. Lodha Managing Director & CEO

(DIN: 00052861)

VIL



ANNEXURE-II

SECRETARIAL AUDIT REPORT FOR THE FINANCIAL YEAR ENDED MARCH 31, 2023

[Pursuant to Section 204(1) of the Companies Act, 2013 and Rule No. 9 of the Companies (Appointment and Remuneration of Managerial Personnel) Rules, 2014]

To, The Members Vindhya Telelinks Limited Udyog Vihar, P.O. Chorhata Rewa - 486 006 (M.P.)

We have conducted the secretarial audit of the compliance of applicable statutory provisions and the adherence to good corporate practices by Vindhya Telelinks Limited (CIN: L31300MP1983PLC002134) (hereinafter called "the Company") for the financial year ended March 31, 2023. The secretarial audit was conducted in a manner that provided us a reasonable basis for evaluating the Company's corporate conducts / statutory compliances and expressing our opinion thereon.

Based on our verification of the Company's books, papers, minute books, forms and returns filed and other records maintained by the Company and also the information provided by the Company, its officers, agents and authorized representatives during the conduct of secretarial audit, we hereby report that in our opinion, the Company has, during the audit period covering the financial year ended on March 31, 2023 complied with the statutory provisions listed hereunder including statutory amendment(s), modification(s) or reenactment(s) thereof in force and also that the Company has proper Board-processes and compliance-mechanism in place to the extent, and in the manner and subject to the reporting made hereinafter.

We have examined the books, papers, minute books, forms and returns filed and other records maintained by the Company for the financial year ended on March 31, 2023 according to the provisions of:

- (i) The Companies Act, 2013 (the Act) and the rules framed thereunder;
- (ii) The Securities Contracts (Regulation) Act, 1956 ('SCRA') and the rules made thereunder;
- (iii) The Depositories Act, 1996 as amended by the Securities Laws (Amendment) Act, 2014 and the Regulations and Bye-laws framed thereunder;
- (iv) The Foreign Exchange Management Act, 1999 and the rules and regulations made thereunder to the extent of Foreign Direct Investment, Overseas Direct Investment and External Commercial Borrowings;
- (v) The following Regulations and Guidelines as amended from time to time prescribed under the Securities and Exchange Board of India Act, 1992 ('SEBI Act'):
 - (a) The Securities and Exchange Board of India (Substantial Acquisition of Shares and Takeovers) Regulations, 2011;
 - (b) The Securities and Exchange Board of India (Prohibition of Insider Trading) Regulations, 2015;
 - (c) The Securities and Exchange Board of India (Issue of Capital and Disclosure Requirements) Regulations, 2018;
 - (d) The Securities and Exchange Board of India (Share Based Employee Benefits and Sweat Equity) Regulations, 2021 (Not Applicable to the Company during the audit period);
 - (e) The Securities and Exchange Board of India (Issue and Listing of Debt Securities) Regulations, 2008 (Not Applicable to the Company during the audit period);
 - (f) The Securities and Exchange Board of India (Registrars to an Issue and Share Transfer Agents) Regulations, 1993 relating to the Companies Act and dealing with client;
 - (g) The Securities and Exchange Board of India (Delisting of Equity Shares) Regulations, 2009 (Not applicable to the Company during the audit period);
 - (h) The Securities and Exchange Board of India (Buy-back of Securities) Regulations, 2018 (Not applicable to the Company during the audit period); and
- (vi) The Factories Act, 1948;
- (vii) The Industrial Dispute Act, 1947;
- (viii) The Payment of Wages Act, 1936;
- (ix) The Minimum Wages Act, 1948;
- (x) The Employees State Insurance Act, 1948;
- (xi) The Employees Provident Fund and Miscellaneous Provisions Act, 1952;
- (xii) The Payment of Bonus Act. 1965 and Payment of Bonus (Amendment Act. 2015):



- (xiii) The Payment of Gratuity Act, 1972;
- (xiv) The Contact Labour (Regulation and Abolition) Act, 1970;
- (xv) The Maternity Benefits Act, 1961;
- (xvi) The Child Labour Prohibition and Regulation Act, 1986;
- (xvii) The Apprentices Act, 1961;
- (xviii) The Equal Remuneration Act, 1976;
- (xix) The Employment Exchange (Vacancies) Act, 1976;
- (xx) The Environment (Protection) Act, 1986;
- (xxi) The Hazardous Wastes (Management and Handling) Rules, 1989 and Amendment Rules, 2008;
- (xxii) The Water (Prevention and Control of Pollution) Act, 1974;
- (xxiii) The Air (Prevention and Control of Pollution) Act, 1981;
- (xxiv) The Indian Contract Act, 1872;
- (xxv) The Income Tax Act, 1961 and Indirect Tax Laws including Goods and Services Tax Act, 2017 and relevant Rules made thereunder:
- (xxvi) The Indian Stamp Act, 1899;
- (xxvii) Employee's Compensation Act, 1923;
- (xxviii) Madhya Pradesh Shram Kalyan Nidhi Adhiniyam, 1982;
- (xxix) Building and Other Construction Workers (Regulation of Employment and Conditions of Service) Act, 1996;
- (xxx) The Building and Other Construction Workers Welfare Cess Rules, 1998;
- (xxxi) The Madhya Pradesh Industrial Relations Act 1960;
- (xxxii) Information Technology Act, 2000;
- (xxxiii) The Sexual Harassment of Women at Workplace (Prevention, Prohibition and Redressal) Act, 2013;
- (xxxiv) Other Labour Laws and Laws incidental thereto related to labour and employees appointed by the Company including Labour Welfare Act of respective States; and
- (xxxv) Acts as prescribed under Shop and Establishment Act of various local authorities.

We have also examined compliance with the applicable clauses of the following:

- (i) Secretarial Standards issued by the Institute of Company Secretaries of India (ICSI); and
- (ii) The Securities and Exchange Board of India (Listing Obligations and Disclosure Requirements) Regulations, 2015, as amended ("Listing Regulations").

During the period under review, the company has complied with the provisions of the Acts, Rules, Regulations, Guidelines, Standards, etc. mentioned above.

We further report that Board of Directors of the Company is duly constituted with an optimum combination of Executive and Non-Executive Directors, Independent Directors and Woman Directors. During the period under review, the change in the composition of the Board of Directors due to sudden and untimely sad demise of a Non-Executive Independent Director and subsequent appointment of another Non-Executive Independent Director on the Board of the Company, was carried out in compliance with the provisions of the Act and rules made thereunder.

Adequate notices were given to all directors of the Company of the schedule of the Board Meetings and Committee Meetings at least seven days before the date of the Meeting, except where consent of the directors was received for scheduling Meeting at a shorter notice. The Agenda and detailed notes on agenda were also sent to all the directors of the Company within the time prescribed therefor (including with respect to price sensitive information at a shorter period in certain exceptional cases with the unanimous general consent of all directors including Independent Directors) in the Secretarial Standard issued by the Institute of Company Secretaries of India and a system exists for seeking and obtaining further information and clarifications on the agenda items before the Meeting and for ensuring meaningful participation by the directors at the Meeting(s).

All decisions at Board Meetings and Committee Meetings held during the audit period were carried out unanimously as recorded in the Minutes of the Meetings of the Board of Directors or Committee(s) of the Board, as the case may be.





We further report that there are adequate systems and processes in the Company commensurate with the size and operations of the Company to monitor and ensure compliance with applicable laws, rules, regulations and guidelines.

We further report that during the audit period, members of the company accorded their approval by passing a Special Resolution through Postal Ballot Notice dated November 14, 2022 for the appointment of Smt. Rashmi Dhariwal (DIN: 00337814) as a Non-Executive Independent Director of the Company, not liable to retire by rotation, for a term of five (5) consecutive years with effect from November 14, 2022 to November 13, 2027.

During the year under review, the Company entered into a Radox® Technology Cooperation Agreement with HUBER+SUHNER AG, Switzerland ("H+S") for manufacturing of H+S RADOX® products for Rolling stock cable applications in Indian Railway industry by using technical know-how and assistance of H+S.

We further report that the Company is in compliance with the requirement of Structured Digital Database (SDD) pursuant to the provisions of Regulation 3(5) & 3(6) SEBI (Prohibition of Insider Trading) Regulations, 2015.

We further report that during the audit period, there were no instances of:

- (i) Public/Rights/Preferential issue of shares /sweat equity.
- (ii) Redemption/buy-back of equity shares.
- (iii) Merger/amalgamation/reconstruction etc.

For R.K. Mishra & Associates Company Secretaries

> Kishor Kumar Gupta Partner CP No. 14474 FCS No. 10847

UDIN: F010847E000331948

Place : Satna

Date: May 18, 2023

This report is to be read with our letter of even date which is annexed as Annexure – A and forms an integral part of this report.





'Annexure A'

To, The Members Vindhya Telelinks Limited Udyog Vihar P.O. Chorhata Rewa - 486 006 (M.P.)

Our report of even date provided to Vindhya Telelinks Limited ("the Company") for the year ended March 31, 2023 is to be read along with this letter.

- Maintenance of secretarial records is the responsibility of the management of the Company. Our responsibility is to express an opinion on the secretarial records and legal compliances based on our audit.
- We have followed the audit practices and processes as were appropriate to obtain reasonable assurance about the correctness of the contents of the Secretarial records and records of legal compliances. The verification was done on test basis to ensure that correct facts are reflected in secretarial and other relevant records. We believe that the processes and practices, we followed provide a reasonable basis for our opinion.
- We have not verified the correctness and appropriateness of financial records and Books of Accounts of the Company as it is a part of financial audit as per the provisions of the Companies Act, 2013 and rules framed thereunder.
- Wherever required, we have obtained the management representation about the compliance of laws, rules and regulations and happening of events, etc.
- The compliance of the provisions of Corporate and other applicable laws, rules, regulations, standards is the responsibility of management. Our examination was limited to the verification of procedures on test-check basis.
- 6. The Secretarial Audit report is neither an assurance as to the future viability of the Company nor of the efficacy or effectiveness with which the management has conducted the affairs of the Company.

For R.K. Mishra & Associates Company Secretaries

> Kishor Kumar Gupta Partner CP No. 14474 FCS No. 10847

UDIN: F010847E000331948

Place: Satna

Date: May 18, 2023





ANNEXURE-III

FORM 'AOC-2'

[Pursuant to Clause (h) of Sub-section (3) of Section 134 of the Companies Act, 2013 and Rule 8(2) of the Companies (Accounts) Rules, 2014]

Disclosure of particulars of contracts/arrangements entered into by the Company with related parties referred to in sub-section (1) of section 188 of the Companies Act, 2013 including certain arm's length transactions under third proviso thereto.

- (1) **Details of contracts or arrangements or transactions not at arm's length basis:** The Company has not entered into any contract or arrangement or transaction with its related parties, which is not at arm's length during the year ended on March 31, 2023.
- (2) Details of material contracts or arrangement or transactions at arm's length basis:

		1		1
(a)	Name of the related party and nature of relationship	Birla Furukawa Fibre Optics Private Limited (BFFOPL).	Universal Cables Limited (UCL), a Promoter of the Company.	Birla Cable Limited (BCL), a Promoter Group Company.
		Shri Harsh V. Lodha is also Director (Chairman), Shri Y.S Lodha and Shri D.R. Bansal are also Directors on the Board of BFFOPL	Shri Harsh V. Lodha is also Director (Chairman), Shri D.G. Karnik is also Director and Shri Y.S. Lodha is also the Managing Director & CEO on the Board of UCL.	Shri Harsh V. Lodha is also Director (Chairman) and Shri D.R. Bansal is also Director on the Board of BCL.
(b)	Nature of contracts/ arrangements/ transactions	Purchase of various types and grades of optical fibre, a principal raw material for manufacturing optical fibre cable, sale of raw materials besides other transactions including reimbursement/ recovery of cost or other obligations, etc. and other business transactions as mutually agreed between the Company and BFFOPL.	Sale, purchase, supply, outsourcing of goods including raw materials, stores and consumables, semi-finished goods, finished goods, etc., carry out/ avail job work, avail/render marketing/ business and other services (including services under a turnkey contract by way of co-bidding/ consortium bidding), reimbursement/ recovery of cost or other obligations and other business transactions as mutually agreed between the Company and UCL.	finished/ finished goods, bought out components, accessories, packing materials and other goods, availing and/ or rendering of any services for business upto an amount of ₹ 100 Crores. (ii) Giving Cross Corporate Guarantee(s) to consortium of Bankers/other Lenders of BCL for securing the working capital credit facilities/loan(s), etc. availed/to be availed by BCL, in addition to Primary and Collateral security provided by BCL itself to such Bankers/lenders as per terms and conditions of the relevant sanction letters upto an amount of ₹ 350 Crores. (iii) Cross Corporate Guarantee(s) provided/ to be provided by BCL to Consortium of Bankers and certain other Lenders of the Company for securing the working capital credit facilities/loan(s), etc. availed/to be availed by the Company in addition to Primary and Collateral security provided by the Company itself to such Bankers/ lenders as per the terms and conditions of the relevant sanction letters upto an amount of ₹ 3000 Crores.
(c)	Duration of the contracts/ arrangements/ transactions	Ongoing and new contracts/ agreements from time to time. The unrelated shareholders of the Company accorded their approval through postal ballot on January 14, 2016, by way of an ordinary resolution for entering into contracts/ arrangements/transactions with Birla Furukawa Fibre Optics Private Limited upto a maximum amount of ₹ 250 Crores (Rupees Two Hundred and Fifty Crores) per financial year.	Ongoing and new contracts/agreements from time to time. The unrelated shareholders of the Company, at the Annual General Meeting of the Company held on August 18, 2020, accorded their approval by way of an ordinary resolution for entering into contracts/ arrangements/ transactions with Universal Cables Limited upto a maximum amount of ₹ 500 Crores (Rupees Five Hundred Crores) per financial year upto and including the financial year 2022-23.	Ongoing and new contracts/agreements from time to time. The unrelated shareholders of the Company, at the Annual General Meeting of the Company held on September 23, 2022, accorded their approval by way of an ordinary resolution for entering into contracts/ arrangements/ transactions with BCL under item (i) above upto a maximum amount of ₹100 Crores (Rupees One Hundred Crores) during the financial year 2022-23 whereas tenure of item(s) (ii) and (iii) are perpetual in nature until the respective working capital credit facilities/loan(s), etc. are outstanding against which the Cross Corporate Guarantees have been provided/taken.





Place : Satna

Date: May 18, 2023

(d)	Salient terms of the contracts or arrangements or transactions including the value, if any, (Financial Year 2022-23)	 (i) Purchase of various types and grades of optical fibre(s), a principal raw material for manufacturing optical fibre cable - ₹ 10325.10 lakhs. (ii) Sale of a raw material - ₹ 13.14 lakhs. (iii) Rent received - ₹ 6.00 lakhs (Transactions mentioned above are exclusive of Goods and Services Tax (GST), as applicable). The salient terms of contracts or arrangements or transactions were: (i) Purchase & sale of raw materials were entered into as per mutually agreed commercial terms and conditions by the parties in line with the prevalent business practices and generally comparable with unrelated parties in all material aspects. (ii) The rent is received as per terms and conditions mutually agreed upon. 	 (i) Purchase of raw materials/ consumables/traded goods/semi-finished/finished goods – ₹ 3568.88 lakhs. (ii) Sale of raw materials/consumables/ traded goods/semi-finished/ finished goods – ₹ 1486.60 lakhs. (iii) Other Service Charges received – ₹ 6.38 lakhs. (iv) Other Service Charges paid – ₹ 10.18 lakhs. (v) Dividend paid – ₹ 345.45 lakhs. (vi) Dividend received – ₹ 124.12 lakhs. (Transactions mentioned above are exclusive of Goods and Services Tax (GST), as applicable). The salient terms of contracts or arrangements or transactions were: (i) Purchase and sale of raw materials/ consumables/traded goods/ semi-finished/finished goods - As permutually agreed commercial terms and conditions in line with the prevalent business practices and generally comparable with unrelated parties in all material aspects. (ii) Sale of old and used fixed assets at realizable value as per terms and conditions mutually agreed by the parties and comparable with the prices offered by unrelated buyers. (iii) Other service charges paid/ received pertains to job work as per terms and conditions mutually agreed by the Parties. (iv) Dividend paid and received by the Company pertains to the Financial Year 2022-23. 	 (i) Purchase of raw materials/consumables/ traded goods/ semi-finished/finished goods – ₹ 284.47 lakhs. (ii) Sale of raw materials/consumables/traded goods/ semi-finished/finished goods – ₹ 2479.55 lakhs. (iii) Other Service Charges received – ₹ 18.19 lakhs. (iv) Other Service Charges paid – ₹ 0.19 lakhs. (v) Dividend paid – ₹ 0.01 lakhs. (vi) Dividend received – ₹ 87.00 lakhs. (Transactions mentioned above are exclusive of Goods and Services Tax (GST), as applicable). The salient terms of contracts or arrangements or transactions were: (i) Purchase and sale of raw materials/ consumables/traded goods/ semifinished/finished goods - As per mutually agreed commercial terms and conditions in line with the prevalent business practices and generally comparable with unrelated parties in all material aspects. (ii) Sale of old and used fixed assets at realizable value as per terms and conditions mutually agreed by the parties and comparable with the prices offered by unrelated buyers. (iii) Other service charges paid/received pertains to job work as per terms and conditions mutually agreed by the Parties. (iv) Dividend paid and received by the Company pertains to the financial year 2022-23. (v) As regards, Cross Corporate Guarantees, no charges/fees is levied either by the Company or BCL.
(e)	Date of approval by the Board, if any			The Audit Committee accorded its omnibus approval in its meeting held on February 10, 2022 and Shareholders' approval was obtained on September 23, 2022, pertaining to the financial year 2022-23.
(f)	Amount paid as advances	Nil	Nil	Nil

For and on behalf of the Board of Directors

Harsh V. Lodha Chairman (DIN: 00394094) Y. S. Lodha Managing Director & CEO (DIN: 00052861)

31





ANNEXURE-IV

DETAILS PERTAINING TO REMUNERATION AS REQUIRED UNDER SECTION 197(12) OF THE COMPANIES ACT, 2013 READ WITH RULE 5(1) OF THE COMPANIES (APPOINTMENT AND REMUNERATION OF MANAGERIAL PERSONNEL) RULES, 2014.

(i) The ratio of the remuneration of each Director to the median remuneration of the employees of the Company for the financial year 2022-23 and the percentage increase/ (decrease) in remuneration of each Director, Chief Financial Officer and Company Secretary during the financial year 2022-23 are as under:

SI. No.	Name of Director/KMP and Designation	Ratio of remuneration of each Director to the median remuneration of employees	Percentage increase/ (decrease) in Remuneration during the financial year 2022-23
1.	Shri Harsh V. Lodha - Chairman Non-Executive Non-Independent Refer Note (b) below	14.34	2024.49%
2.	Shri Shashi Kant Misra Independent Non-Executive	3.35	32.79%
3.	Shri R. C. Tapuriah* Independent Non-Executive	N.A.	N.A.
4.	Shri D. R. Bansal Non-Executive Non-Independent	2.62	34.75%
5.	Shri Pracheta Majumdar Non-Executive Non-Independent	3.36	37.08%
6.	Shri Shiv Dayal Kapoor Independent Non-Executive	3.53	34.74%
7.	Smt. Kiran Aggarwal Independent Non-Executive	3.06	47.02%
8.	Shri Dilip Ganesh Karnik Non-Executive Non-Independent	2.78	59.06%
9.	Shri P.S. Dasgupta Independent Non-Executive Refer Note (c) below	2.51	N.A
10.	Smt. Rashmi Dhariwal Independent Non-Executive**	N.A.	N.A.
11.	Shri Y.S. Lodha Managing Director & CEO	67.24	2.16%
12.	Shri Saurabh Chhajer Chief Financial Officer	N.A.	17.21%
13.	Shri Dinesh Kapoor Company Secretary Refer Note (d) below	N.A.	N.A.

^{*} Deceased on September 14, 2022

Note(s):

- (a) The remuneration paid/payable to Non-Executive Directors comprises of (i) Sitting Fees for attending meeting(s) of the Board of Directors or any Committee thereof during the financial year 2022-23; and (ii) remuneration/compensation by way of profit related commission for the financial year 2022-23, to each of the Non-Executive Directors including Independent Directors.
- (b) Shri Harsh V. Lodha, Chairman had voluntarily decided not to take remuneration/compensation by way of profit related commission pertaining to the financial year 2021-22, resulting into significant increase in remuneration as compared to previous year remuneration.

^{**} Appointed on November 14, 2022





Place: Satna

Date: May 18, 2023

- (c) Shri P.S. Dasgupta was appointed as a Non-Executive Independent Director of the Company with effect from November 21, 2021 and as such the percentage increase/decrease in remuneration as compared to previous year remuneration is not stated.
- (d) Shri Dinesh Kapoor, was appointed as the Company Secretary of the Company with effect from August 1, 2021 and as such the percentage increase/decrease in remuneration as compared to previous year remuneration is not stated.
- (e) "Median" means the numerical value separating the higher half of employees of the Company from the lower half and the median of a finite list of number may be found by arranging all the observations from lowest value to highest value and picking the middle one.
- (ii) The percentage increase in the median remuneration of employees during the financial year 2022-23 was 29.84% as compared to the previous year.
- (iii) There were 592 permanent employees on the rolls of the Company as on March 31, 2023.
- (iv) Average increase in the remuneration of employees (other than the managerial personnel) in the financial year 2022-23 was 10.35% whereas the average increase in the remuneration of managerial personnel for the same financial year was 2.16%. The increase in the remuneration of staff was in accordance with annual increment policy of the Company effective from July 1, each year guided by various factors such as inflation, overall performance evaluation, the financial performance of the Company, talent retention and reward for individual performance, etc. and performance linked incentive being variable component in respect of select employees of the Company. The increase in the wages of workers is governed by Wage Agreement and Variable Dearness Allowance payable in terms of the notification(s) issued by the state government from time to time. Remuneration of managerial personnel is adjusted periodically against the industry benchmark besides overall key indicators of financial performance of the Company.
- (v) It is hereby affirmed that the remuneration paid during the year ended March 31, 2023 is as per the Remuneration Policy of the Company.

For and on behalf of the Board of Directors

Harsh V. Lodha

Chairman

(DIN: 00394094)

Y. S. Lodha Managing Director & CEO

(DIN: 00052861)





ANNEXURE-V

STATEMENT OF PARTICULARS OF EMPLOYEES AS REQUIRED UNDER SECTION 197(12) OF THE COMPANIES ACT, 2013 READ WITH RULE 5(2) OF THE COMPANIES (APPOINTMENT AND REMUNERATION OF MANAGERIAL PERSONNEL) RULES, 2014 FOR THE YEAR ENDED MARCH 31, 2023.

SI. No.	Name	Designation	Nature of Employment whether contractual or otherwise	Qualification(s)	Age (in years)	Date of commencement of Employment	Total Experience (in years)	Gross Remuneration Per Annum (₹ in lakhs)	Previous employment/ designation before joining the Company
1.	Shri Y.S. Lodha	Managing Director & CEO	Contractual	B.Com, F.C.A., A.C.S.	59	04.11.2006	36	243.61	Birla Cable Ltd., Rewa, President & Secretary
2.	Shri Sandeep Chawla	President & CEO (EPC)	Non- contractual	B.E. (Mechanical), MBA	58	01.02.1994	35	221.07	Universal Cables Ltd., New Delhi, General Manager
3.	Shri Ramesh Singh	President (Works)	Non- contractual	B.E. (Electronics & Telecommunication)	56	16.02.2006	35	139.30	Himalaya Communications Ltd., Baddi (H.P.), President (Product & Business Development)

Note(s):

Place: Satna

Date: May 18, 2023

- (1) Gross remuneration comprises of Salary and Allowances, Performance Linked Incentives, Company's contribution to provident fund, superannuation fund, perquisites/benefits but specifically does not include provision/payment towards incremental liability on account of gratuity and compensated absences since actuarial variation for such provision/payment is done for the Company as a whole.
- (2) None of the aforesaid employees himself or along-with his spouse and dependent children, holds 2% or more of the equity share capital of the Company or is a relative of any Director of the Company.
- (3) None of the employees of the Company has received gross remuneration higher than that of the Managing Director & CEO.
- (4) Pursuant to the proviso to Section 136(1) of the Companies Act, 2013, the disclosure pertaining to employees other than those who were employed throughout the financial year 2022-23 and were in receipt of remuneration for the year which, in aggregate, was not less than one crore and two lakh rupees and if employed for a part of financial year 2022-23, were in receipt of remuneration for any part of the year, at a rate which, in the aggregate, was not less than eight lakh and fifty thousand rupees per month, will be sent to the members of the Company on request.

For and on behalf of the Board of Directors

Harsh V. Lodha

Chairman

(DIN: 00394094)

Y. S. Lodha

Managing Director & CEO

(DIN: 00052861)

VII



ANNEXURE-VI

DISCLOSURE OF CONSERVATION OF ENERGY, TECHNOLOGY ABSORPTION AND FOREIGN EXCHANGE EARNING AND OUTGO PURSUANT TO SECTION 134(3)(m) OF THE COMPANIES ACT, 2013 READ WITH RULE 8(3) OF THE COMPANIES (ACCOUNTS) RULES, 2014.

(A) Conservation of Energy:

The Company has made good strides in energy efficiency and conservation during the last few years through strategic and thoughtful approach and continue to lay its thrust on combination of energy conservation and transition technologies by adopting energy efficient technologies and practices for ensuring sustainable growth through responsible consumption and behavioural changes. In order to achieve the objective, the Company has taken a clarion call of striking the right balance between the green energy supplies and lowering energy demand through energy efficient cultural change. The identified material and key initiatives taken for conservation of energy during the financial year 2022-23 were:

(i) The steps taken or impact on conservation of energy:

- Installed energy efficient IE3 motors with variable frequency drives to replace old DC Motors and DC Drives.
- Real time monitoring of energy consumption through Energy Management System for optimum and productive usage of energy.
- Installed solar Geysers as a transition measure to renewable energy sources.
- Reduced air pressure to the plasma units to save energy.
- Continuous load optimisation and revision in contract demand depending upon the market condition and monitoring of load.
- Installed remote actuated circuit breakers to switch off power supply to Plant & Equipment not in use for a predefined time duration.
- Installed wall Insulation of critical process areas for improved efficiency of air conditioning and resultant energy saving.
- Installed infrared heating tunnels for impregnated glass roving manufacturing.

(ii) The steps taken by the Company for utilizing alternate sources of energy:

• In addition to contribution from ongoing energy conservation measures, the Company is harnessing and utilizing renewable energy to reduce its carbon footprint and environmental impact due to use of conventional electricity. The rooftop solar photo-voltaic (Solar PV) plant installed by the Company with a capacity of 2 MW as green/renewable energy source was working satisfactorily at rated capacity during the year 2022-23. The Company is also exploring dedicated power supply from 2 MW Wind-Solar Hybrid power plant by way of long term open access (LTOA) under intra-state group captive scheme in lieu of purchasing power under LTOA from a solar power producer.

(iii) The capital investment on energy conservation equipment:

Capital expenditure incurred on energy conservation equipments have not been accounted for separately.

(B) Technology absorption:

(i) The efforts made towards technology absorption:

The Company continued to strengthen its capabilities across the relevant technology domains to meet the emerging and future market needs. By careful selection of advanced engineering and future technology portfolio, the Company intends to capitalize and bookshelf the developed technologies for incorporation into the future products for making them more competitive and customer centric. The Company has:

- Proactively embraced compelling adjacencies to the core business, products and services by imperceptible innovations;
- Transformed the products development, new products launch, improved throughput as per evolving industry standards
 to adapt to the changing landscape in the wire & cable industry;
- Implemented value engineering through identification and usage of new and alternate raw materials and mechanisation in projects execution comparable to global benchmarks;
- Continued its efforts directed towards redefining the market place with disruptive innovation and diversified products portfolio; and
- Made investment in people and processes to consciously seed and steer work place innovation in manufacturing, packaging, product promotion and customer services.



(ii) The benefits derived like product improvement, cost reduction, product development or import substitution, etc:

The efforts made towards technology development and absorption yielded in identifying and meeting customer expectations across discovery to delivery lifecycle of products using advanced design thinking and state-of-the-art manufacturing facilities, introduction of new products, besides:

- Flexible, agile and eco-friendly manufacturing, optimized uptime and scheduling, improved productivity, consistency in quality, reduced wastages, import substitution, etc. keeping pace with rapidly changing market needs;
- Enhanced products range to address emerging market opportunities by adoption of contemporary manufacturing technologies;
- Development of products meeting newer applications by modifying manufacturing processes resulting in much wider products portfolio suitable for diverse applications;
- Differentiated products, improved service delivery and customer satisfaction; and
- Sustainability through reduced impact on environment & conservation of resources to the extent feasible and inclusivity through skilling, reskilling and upskilling.

(iii) In case of imported technology (imported during the last three years reckoned from the beginning of the financial year):

- (a) **Details of Technology Imported:** The Company entered into a Radox® Technology Cooperation Agreement with HUBER+SUHNER AG, Switzerland ("H+S") for manufacturing of H+S RADOX® products for Rolling stock cable applications in Indian Railway industry by using technical know-how and assistance of H+S.
- (b) Year of import: Financial Year 2022-23
- (c) Whether the technology has been fully absorbed: Not Yet
- (d) If not fully absorbed, areas where absorption has not taken place, and the reasons thereof: The imported technology is being gradually absorbed with emerging market demand for Rolling stock cables in Indian Railway industry.
- (iv) The expenditure incurred on Research and Development:
 - Research and Development expenditure has not been accounted for separately.

(C) Foreign exchange earnings and Outgo:

During the year, the foreign exchange outgo in terms of actual outflows was ₹ 13800.22 lakhs while foreign exchange earned in terms of actual inflows was ₹ 11064.54 lakhs. The Company continues to make concerted efforts to boost export turnover as a strategy in the new geopolitical scenario.

For and on behalf of the Board of Directors

Harsh V. Lodha

Y. S. Lodha Managing Director & CEO

Date: May 18, 2023

Place: Satna

(DIN: 00394094)

Chairman

(DIN: 00052861)

VTI



MANAGEMENT DISCUSSION AND ANALYSIS

INDUSTRY STRUCTURE AND DEVELOPMENTS

The Company is primarily engaged in the business of manufacturing and sale of a variety of Telecommunication Cables including optical fibre cables conforming to various national and international specifications, Railway Signaling and Quad Cables, other types of Wires & Cables, Solar PV Cables, FRP Rods/ Glass Rovings, Connectorized Cable Products, etc. (classified as Cable Segment) and Engineering, Procurement & Construction business (classified as EPC Segment).

After the Covid–19 Pandemic related business disturbances settled down, the Company has tremendously improved its performance parameters as a whole with contributions from both Cable and EPC business segments which have done reasonably well during the year under review.

Since the initial launch of 5G in October, 2022, the Indian telecom industry has made significant progress in deploying 5G services across the country led by two of the leading private telecom operators, which have rapidly rolled out their 5G services to the subscribers in major cities. 5G offers ultra-reliable low-latency communication, which minimises input lag and has the potential to transform sectors like online education, health care, surveillance in agriculture or simply traffic surveillance. The 5G latency and capacity requirements suggest that fibre will be necessary for backhaul links for achieving speed of 1 Gbps which is impossible with twisted pair copper. The backhaul link might be done with microwave or millimetre wave wireless systems but this will necessitate frequency licenses and line-of-sight engineering. Most carriers have therefore acknowledged that fibre is likely to be most effective for backhaul. For the previous generations, most mobile network operators have used coaxial cable for front haul applications. In recent years, however, there have been advances in miniaturising the digital-to-analog electronics so that some of the base station functions can be remoted to the radio head and other functions can be hauled over fibre from further away.

Indian mobile networks are among the most congested with some of the lowest pricing in the world. During the calendar year 2022, Europe saw more than \$15 billion of deals to deploy optical fibre cables underground or on poles, driven mostly by independent private investment funds looking for a nice long term return. The fibred-up home is truly future proof with the ability to receive ever growing bandwidth speeds way above 1 Gbps. The socioeconomic composition of more developed economies, with a dose of Covid lockdown, has already nudged households into the need for fibre optic broadband speeds and reliability. Hence, the economic case for the higher cost of laying fibre cables is stronger. There is demand with potentially the longest lifetime of any communications infrastructure. India is not there yet. 5G mobile speeds home broadband will have more immediate impact with quicker reach than taking new optical fibre cables to every home. However, fibre broadband exceeds all other types of delivery in every single measurement of broadband quality including speeds, uptime, latency, jitter and power consumption. For the consumer this has real world impacts like more productivity, better access to healthcare and education, more entrepreneurism and the option of more rural living. For society, this means more sustainability and ultimately, digital equity. It is estimated that by 2030 more than 70% of the population will be in the lower or upper middle class categories with genuine demand for the benefits that only fibre broadband can bring. In line with these developments, the Telecom Regulatory Authority of India (TRAI) has recently released its recommendations on 'Rating of Buildings or Areas for Digital Connectivity'. The emphasis of the recommendations is on providing a framework for creation of an ecosystem for Digital Connectivity Infrastructure (DCI) to be an intrinsic part of building development plans similar to other building services such as water, electricity or fire safety system. The move was also necessitated by the ongoing roll-out of the 5G network which has shown steps are needed to maintain seamless 5G experience specifically inside buildings as higher frequencies have a lower ability to penetrate walls. These recommendations will definitely boost demand for optical fibre cables and related passive networks infrastructure going forward.

The 5G user application cases are being made possible by way of using the existing optical fibre cable network in both backbone and access networks and telecom operators are planning to create Stand-alone (SA) as well as Non-standalone (NSA) 5G networks using dedicated cable network systems to have ultimate 5G user experience and delight. Further, in a historic step forward in public interest and to provide a major fillip to broadband uptake, the government has recently revised the definition of broadband connectivity and upgraded the minimum download speed fourfold. The earlier definition notified by the Department of Telecommunications (DoT) in July, 2013 had benchmarked 512 kbps as the minimum download speed. The new revised definition pegs the minimum download speed at 2 Mbps. This is a huge step by the government to improve the service experience, enhance consumer interest and help raise the overall quantum of per capita data consumption. It will particularly benefit rural and suburban areas, and metro cities, where the majority of consumers use heavy video and data-rich applications and will go a long way in bridging the digital divide in oft-ignored small towns and smaller urban settlements struggling with weak connectivity, thus taking forward the cause of creating a "Digital India". This would result in further building and replacement of optical fibre cable network which will provide huge business opportunities for both Cable and EPC business segments of your Company. Moreover, the EPC business segment expects a good share in the government funded passive Cable Network projects, next phase of which is likely to be launched including that for rural digital connectivity.

Fibre-based backhaul is required to achieve low latency, low interference and high network capacity. Experts suggest that by 2024, at least 70% of the towers need to be fiberized for a full-scale launch of 5G services, which would require an investment in the range of ₹ 1.50 to ₹ 2.50 trillion. Meanwhile, small cells are emerging as a critical component of the global 5G rollout strategy, given that most telecom operators are using millimeter wave spectrum, which has higher capacity rates but covers smaller distances. Thus, radios need to be closer than in 3G or 4G, making small cells a natural fit for 5G roll-out. Each small cell needs to be backhauled through fibre, further highlighting the importance of fiberisation for 5G deployment.



India has set an ambitious target of 500 GW of non-fossil based electricity generation capacity by 2030 as against the present installed capacity of approximately 177 GW. Most of the additions would come from solar and wind as contribution from hydro and nuclear is not likely to be more than 30 GW. Over the last seven decades, India's electric power capacity has grown at an annual average of about 8% although with significant variations over economic cycle. The plan for the next decade implies a similar overall growth rate but the focus on solar, with its planned 20% growth rate which effectively means that the new National Electricity Plan embodies a very focused vision of green energy development. This will result in significant requirement of E-Beam Solar Cables. Your Company is also a large scale manufacturer of electron beam irradiated power cables meant for diversified user segments like Solar Energy, Railways, Ship Building, and other some of the high temperature applications which are gradually picking up in both domestic and export market places. The Company is growing in a sustainable manner with continuous innovations thereby increasing its market share gradually in the industry.

As a leading player in the industry, your Company is improving further with its quality offerings of Signaling Cables and Quad Cables for Railway applications. The Company has increased its reach with its range of railway cables in both dedicated freight corridor railway networks and also the high speed railway networks.

The World Bank in its latest edition of the Global Economic Prospects Report has projected India's GDP growth for Financial Year 2024 at 6.30%, which is a healthy number despite a bleak global outlook, even as the Bank have marginally lowered India's estimated output from its January, 2023 forecast of 6.60%. According to a recent analysis by E&Y, India could look towards a multi-year growth cycle with a pickup in the private investment cycle for manufacturing and infrastructure. The Reserve Bank of India has also projected a GDP growth rate of 6.50% for the Financial Year 2023-24, primarily relying on the liberal capital expenditure (capex) announced by the Government in the last Union Budget. Capital investment outlay was increased by almost 33% to 10.00 lakh crores. The interest free loan of 1.30 lakh crores to states has also been made conditional with the rider that the amount shall be spent in the current fiscal year itself. Accordingly, the core sector of the Indian economy will continue to witness decent growth due to the focus on infrastructure creation which augurs well for EPC business segment of the Company. Your Company has built a decent order book and all the key verticals of your Company's EPC business segment are expected to witness robust growth in the foreseeable future. In various states, there are ambitious government plans and investment initiatives in segments of interest for your Company, both for infrastructure including for long term operations and maintenance. As the country is improving the infrastructure facilities for the citizens particularly in the rural areas through mega projects, your Company's EPC business segment is well poised to execute large ticket(s) turnkey projects across all its business verticals.

There is no other material change in the industry structure as was reported last year.

BUSINESS REVIEW AND OUTLOOK

In the domestic telecom market, right now the anticipated requirements in terms of government driven BharatNet project have not yet been announced, however, as per market information, the government is keen to pursue the next phase of ambitious rural broadband penetration project and eager to bridge the urban-rural divide to a significant extent. As tenders against these requirements are expected to be floated soon, it shall benefit the domestic optical fibre cable and related infrastructure industry in a big way. Apart from sizable business opportunities for Cable business segment from such prestigious government driven projects, it shall also throw enormous opportunities for EPC business segment of your Company which possesses requisite skills and resources for such projects relying upon its established credentials in order to enhance overall performance of the Company.

Similar to the telecom sector, the railway sector is also ramping up its network and undertaking modernization of the rail network given the substantial resource allocation in last Union Budget. The Company has done well in terms of fulfilling the requirements of Indian railways with its robust railway cables portfolio and constantly providing innovative cable solutions for this sector.

As for the introduction of 5G mobile communication technology for the Indian subscribers, the government is also encouraging trials of 5G use cases across a range of industries which may encourage private 5G network rollout in a variety of sectors including manufacturing. In comparison to the existing public cellular networks or Wi-Fi, private 5G networks promise a wide range of network related advantages to enterprises including enhanced security, greater control, efficient management and predictable services. In addition, private networks provide increased availability and coverage due to new spectrum bands dedicated specifically to private cellular networks. All these private 5G networks shall require significant quantity of optical fibre cables for backbone as well as access which augurs well for your Company's Cable business segment.

Traditionally, a telecom operator's backhaul network was dominated by microwave, which accounted for 75-80% of the network. While microwave served as an adequate backhauling medium in the 2G era, it is becoming less relevant in the 5G ecosystem which requires multifold fibre deployment from the backhaul point of view. An intensive optical fibre cable backhaul is necessary to achieve low latency, low interference and high network capacity, and seamlessly stream bandwidth-intensive applications for 5G. Further, with small cells becoming a crucial part of the 5G roll-out, fiberized backhaul will be the way forward in the future. As such, industry stakeholders are increasingly exploring to increase the fiberisation in the backhaul and the last mile. It is expected that by 2025, at least 70% of the towers in India will have to be fiberized for a full scale launch of 5G services. The level of fiberisation right now prevailing in the existing infrastructure is around 35% which is not considered sufficient to give real 5G services and experience to the subscribers. The fiberisation of towers presents a huge opportunity for both the business segments of the Company.

Overall, all these projects both government driven and private telecom operator segments coupled with planned massive roll-out of Fibre-To-The-Home (FTTH) projects may open up lot of opportunities for growth to the Company.

VTL



Recently, the National Highways Authority of India (NHAI) announced that they would be working towards creating optical fibre cable infrastructure across the country. The Central Government has also proposed mandatory common ducts and posts across all linear infrastructure in urban and industrial areas, housing projects and all central and state development works and has circulated Draft Standards for Common Duct and Post Infrastructure along Highways and Public Pathways. The document suggests that central and state governments look at phased installation of common ducts across road lengths where frequent installation and maintenance of underground facilities are required. These initiatives shall give ample opportunities of growth for the Company's Cable and EPC business segments. Further, the government's thrust on various infrastructure creation projects like PM's Gati Shakti program, Multimodal logistics parks creation, Bharatmala Project connecting the ports to be developed across the coastal belt in the country should provide more opportunities for the Company to offer solutions from its vast cable and services portfolio.

These engines of growth are supported by complimentary roles of energy sub-transmission and distribution, communication and information technology, water and irrigation, sewerage, city gas distribution and gag pipelines and other social infrastructure projects. These projects shall open up more opportunities, thereby generating more business for the Company's EPC business segment in utilizing its expertise in all the business verticals it operates to ultimately thrive and provide its value added services to global standards.

SEGMENT-WISE PERFORMANCE

Sale of Products (Cables, etc.)

During the year under review, the Company's Revenue from Operations of Cable business segment on account of sale of products comprising of telecommunication cables, other wires and cables, FRP Rod/Glass Rovings and traded goods, etc. increased from ₹ 56,024.74 lakhs in the previous year to ₹ 76,232.15 lakhs. The growth in the revenue is mainly achieved due to addition of new customers both in domestic and export markets and consequently volume growth with better product mix as a result of gradual expansion in production capacity keeping pace with demand trend. Revenue from exports has grown substantially with regular flow of orders backed by consistent performance in terms of deliverables and strong customer orientation by innovative product offerings.

Sale of Services (EPC Contracting/Turnkey Services)

The Company's Revenue from Operations during the year under report in the EPC business segment increased to ₹ 2,27,043.15 lakhs as compared to ₹ 85,940.76 lakhs in the corresponding previous year, mainly due to surge in order booking as a result of diversification of Company's EPC business segment to Water and Irrigation verticals. The EPC business segment is having at its disposal highly experienced team of professionals to offer high quality services for EPC contracting/turnkey project and related operations and management services to its esteemed customers with latest technology driven tools.

Existing EPC business segments, interalia, encompasses telecom network rollouts with IP-1 and EPC models, irrigation, sewerage, water supply infrastructure, power distribution and substation projects, civil construction and gas pipeline projects, etc. Based on Government of India's thrust on Har Ghar Jal, your Company bagged a big ticket order for underground water project in the state of Uttar Pradesh and now with a dedicated team, is poised to bid for similar projects in other states.

The EPC business segment of your Company has also bagged large value orders for power distribution in the states of Odisha, Madhya Pradesh and Bihar, thus augmenting the already healthy order book. The tenders for bridging the rural broadband divide under BharatNet are also expected in the current year in the EPC model and your Company will target sizeable business to add to its core telecom segment, which will give a boost to both Cable & EPC business segments of your Company. This project also proposes long period of O&M which will add to the growing O&M vertical of the EPC business segment in your Company.

Your Company is aligned with Government policies to exploit the opportunities in the priority areas to focus on calibrated diversification & continue the growth trajectory. The Company's EPC Business Segment is looking to increasing the order book in the water, telecom, irrigation, energy and other infrastructure sectors of interest by participating in selective tenders to maintain a healthy bottom line.

Company's IP-1 performance during the year was muted due to temporary slowdown in capital expenditure by the telecom service providers and delays in 5G roll-out plans of the service providers. This is despite the fact that the Company's IP-1 business model has delivered tremendous value to all the telecom operators who are its esteemed customers, deriving greater benefits out of the network built by the Company thereby offering latest digital services to the subscribers with ultimate customer delight.

OVERALL REVIEW

During the year under review, the Company has reported stellar financial performance. The Company has been able to scale up Revenue from Operations in both the business segments and also able to maintain the mark of trust earned by the Company in EPC business segment.

FINANCIAL REVIEW

- The Revenue from Operations increased by 119.05% to ₹2,90,010.86 lakhs during the year 2022-23 as compared to ₹1,32,394.90 lakhs in the corresponding previous year.
- The aggregate other income during the year 2022-23 decreased to ₹ 1,381.13 lakhs as against ₹ 3,100.63 lakhs in the previous year.



- The Company achieved profit before interest, depreciation/amortisation and tax of ₹ 27,988.33 lakhs during the year 2022-23 as compared to ₹ 18,609.83 lakhs in previous year. Profit before depreciation and tax during the year 2022-23 stood at ₹ 22,124.24 lakhs as against ₹ 13,420.18 lakhs in the previous year.
- The finance costs has increased to ₹ 7,311.54 lakhs (previous year ₹ 5,685.96 lakhs) primarily due to increase in borrowings to cater to the increased turnover.
- There was no change in the capital structure during the year. The Other Equity of the Company stood at ₹ 1,12,488.35 lakhs during the year under review as compared to ₹ 99,739.04 lakhs in the previous year.
- The additions to the fixed assets of ₹ 1,983.04 lakhs during the year mainly consist of additional capex for gradually augmenting the production capacity at its manufacturing facilities at Rewa (M.P.).
- The inventories increased to ₹ 96,111.26 lakhs as on March 31, 2023 from ₹ 76,021.27 lakhs as at the end of the previous year, due to increase in inventory of Work-in-Progress.
- The increase in trade receivables level stood at ₹ 1,02,680.14 lakhs as on March 31, 2023 as compared to ₹ 70,844.78 lakhs as
 on March 31, 2022 was due to increase in turnover.
- Key Financial Information (Standalone & Consolidated):

(₹ in lakhs)

Particulars	Standalone		Consolidated	
	F.Y 2022-23	F.Y 2021-22	F.Y 2022-23	F.Y 2021-22
Revenue from Operations	290011.06	132394.90	290011.06	132394.90
Profit before Finance Costs, Depreciation/Amortisation and Tax	29435.78	19106.14	33739.96	33735.81
Net Profit after Tax	15430.36	8460.59	18531.16	19327.97
Fixed Assets	10004.83	10191.85	10004.83	10191.85
Investments	20691.06	22444.69	306290.84	301580.29

- For detailed information on the financial performance with respect to operational performance, a reference may please be made to the financial statements.
- Details of significant changes in Key Financial Ratios:

Ratio	2022-23	2021-22	Variation	Reasons for Change	
Inventory Turnover Ratio (in Times)	3.35	1.75	91.80%	Change in Inventory Turnover Ratio is mainly due to significant increase in turnover.	
Debtors Turnover Ratio (in Times) (Debtors are inclusive of unbilled and exclusive of excess billed)		1.40 86.94% Change in Debtors Turnover Ratio is mainl significant increase in turnover.			
Interest Coverage Ratio (in Times)	4.47	3.16	41.56%	Change in Interest Coverage Ratio is due to Increase in profitability.	
Return on Net Worth (in %)	15.28	9.38	62.81% Change in Return on Net Worth is due to Incrin profitability.		

OPPORTUNITIES, THREATS & BUSINESS OUTLOOK

- Ongoing 5G network expansion and expected large scale investments in 5G network creation on a pan-India basis are one of the major business opportunity for both the business segments of the Company.
- Government driven BhartNet project which will require huge volume of optical fibre cable network deployment especially reaching out to the rural areas across the country offers very big opportunity for the Company.
- FTTH and Tower fiberisation projects are also expected to add to the huge opportunity pipeline for the Company.
- Constant product innovation coupled with world class and competitive solutions may generate good demand for Company's
 products in solutions in global market thereby derisking its business model by reducing reliance on domestic market.



- Government proposed capital outlay and Company's initiative in Energy, Water and Irrigation projects will ensure strong growth for EPC business segments in the foreseeable future.
- Sluggish economy inhibits the robust growth of telecom network as the investments shrink during downturn which remains as a threat to the industry, but it remains in the short term only and development in telecom network is bound to happen with latest technology innovations. Further, despite envisaged robust growth for optical fibre cables demand over the coming five years, the industry faces a number of significant challenges threatening to disrupt the rapid scale of growth and ability to meet the demand. The persistent issue of tight skilled labour market is now beginning to constrain cable deployment in developed and emerging markets besides challenges related to raw materials supply constraints, rising input costs and elevated deployment costs again all adding as notable headwinds when it comes to the speed of both private and public networks construction.
- Government's Policy initiatives always play a major role in shaping up the Telecom industry and also in the domain of Infrastructure creation in terms of its ups and downs.
- Right of Way (RoW) permissions and its guidelines from various Government Authorities traditionally played a role in the telecom network creation and hopefully, the various policy impetus is resolving the perils of the industry.
- The economy and its business activities get derailed in the extraordinary circumstances emanating from pandemic, geo-political
 tensions and rising inflation, etc. which in turn affect the business and operations of the industries and ensuing impact on
 profitability. The Company is not a stranger to these challenges and has taken appropriate measures by building agility and ability
 to pivot quickly.
- Rising Human Resource challenges like workforce planning, retention, succession planning and skill gaps and increasing wage/ social security benefits trend will play crucial role for the sustained viability and continuing success of the Company's businesses and can be categorized as Human Capital Risk to be dealt with as an important matter for future growth of both Cables and EPC business segments.
- In an increasingly uncertain and volatile world that is throwing up new challenges for businesses, ESG provides a framework
 for staying resilient by holistically safeguarding people, planet and profits. The Company has taken effective steps for gradual
 integration of environmental, local and governance aspects in all spectrum of its businesses thereby decreasing the risks arising
 from domestic and global factors.

RISKS AND CONCERNS

The risks that may affect the functioning of the Company include, but are not limited to:

- Substantial investment is required in setting up the underlying infrastructure for ramping up the 5G rollout by the telecom operators. Subsiding optical fibre deployment through viability gap funding (e.g. USOF) can significantly help accelerate rollout. Bandwidth sharing can be mandated and Category I Infrastructure Providers (IP-1) should be permitted to bid. In addition, greater alignment is required between states and local bodies Rights-of-Way policies in line with the Central RoW Rules. A national dig-once policy can be formulated for fibre deployment across states and municipal roads and national highways. These prudent policy measures, if implemented will help to bring down costs and reduce time-to-market;
- Financial and liquidity conditions in the economy in general and of the key customers of the Company in particular and Company's ability to retain these customers amid stiff competition;
- Dependence on concentrated customer base in cable business segment;
- Increasing cost of raw materials and logistics;
- Volatility in forex market and exposure of the Company to foreign currency movements;
- Technology challenges/information technology risks;
- Competitive market conditions;
- Inverted duty structure;
- Compliance and regulatory pressures including changes in tax laws;
- Delay in execution of turnkey projects leading to financial penalties and cost overrun;
- Retention of skilled manpower in the relevant areas of Cable and EPC business segments;
- Environment and safety risks;
- Digital transformation of manufacturing facilities to remain competitive and attain world-class status under Industry 4.0 concept;
- Structural risks represented by globalization, trade wars and macroeconomic interventions by the Government(s);
- Business disruptions during national disasters, pandemics, epidemics and other catastrophic events, supply chain disruptions and suppliers' risk due to regulatory and policy changes by the Government(s); and
- Geopolitical events as well as other events outside the Company's control that could cause a disruption to the manufacturing and service operations.



Risk management is an increasingly important business driver and is embedded in the activities of the Company through an enterprise-wide approach. Your Company has a defined risk management strategy with senior management identifying potential risk, evolving mitigation responses and monitoring the occurrence of risk. The Company is also in the process of implementing a forward looking and predictive risk identification and management program that will help businesses limit risk exposure, save costs and enhance value for stakeholders. The definition of risk management is also being enlarged to incorporate an array of operational, legal and financial objectives besides ensuring safety and sustainability of operations and project(s) execution and well-being of employees in the times of natural disasters and pandemic. The risks are identified on a regular basis, across functions and business segments and the Company strives to link each risk with mitigation step to ensure business continuity. Concerted efforts are being made to improve risk management programs so that both business and regulatory demands can be met, greater business value can be created and corporate reputation can be protected. Risk mapping updates are made available to Audit Committee and Risk Management Committee of the Board.

INTERNAL CONTROL FRAMEWORK

The Company's system of financial, operational and compliance control and risk management is embedded in the business process by which the Company pursues its objectives. The Company is also required to comply with the provisions of the Companies Act, 2013 as regards to maintaining adequate internal financial controls over financial reporting. The management is committed to ensuring an effective internal control environment, commensurate with the size and complexity of the business, which provides assurance on the efficacy of the Company's operations and safety/security of its assets besides orderly and legitimate conduct of Company's business in the circumstances, which may reasonably be foreseen. The Company has a defined organization structure, authority levels, delegated powers, internal procedures/SOPs, rules and guidelines, code of conduct, etc. for conducting business transactions, ensuring reliability of financial controls and compliance with applicable laws and regulations. To manage the risks profile of the Company, proper organization structures, EHS/other compliances, whistle blower mechanism, compliance management, performance reviews are conducted at regular intervals.

Further, to augment the internal controls, the Company has engaged a firm of Chartered Accountants for internal auditing, who besides conducting periodic audits, independently reviews and recommend measures to further strengthen the control mechanism. The Internal Audit programs cover the entire operations of both the business segments of the Company. The Internal Auditors regularly brief the Management and the Audit Committee on their significant audit observations/findings, steps to be taken with regard to deviations, if any, and the remedial measures as required are implemented by changing processes and/or setting up additional internal controls. The Audit Committee also reviews the adequacy and effectiveness of the Company's internal control environment and monitors the implementation of audit recommendations, if any.

ENVIRONMENT & SAFETY

The Company successfully continued with the implementation of occupational health and safety, quality and environmental protection measures and these are ongoing processes at the Company's plant and facilities. Various proactive measures have also been adopted and implemented which, inter alia, include adoption of cleaner technologies wherever feasible, conservation of resources through waste reduction and training of employees with a focus on sustainable development by improving standards on occupational health & safety and environment protection. As a recognition of these objectives, the entire range of products of the Company continue to remain certified to the requirement of international standard ISO 14001:2015 (Environmental Management System) and ISO 45001:2018 (Occupational Health and Safety Management System) by the DNV GL Business Assurance India Pvt. Ltd.

INDUSTRIAL RELATIONS AND HUMAN RESOURCE DEVELOPMENT

The Company sees its relationship with its employees as critical to the future and its employee relations agenda focuses on ensuring that employees feel valued, on managing change constructively, and on creating an environment and culture within which every employee can maximize his contribution. The Company follows the core values of "be thorough on safety first and compliance" and takes great pride in being compliant to all laws and regulations governing labour and employees and continues to exercise strong governance over all established procedures and practices.

The human ingenuity has always been one of the Company's greatest assets. Accordingly, your Company believes that the competence and commitment of the people are the principle drivers of competitive advantage which enhances competitive strength by differentiating it from competitors. The Company believes in encouraging and nurturing the innovative spirit of its employees and hence put in focused efforts to create strong innovation ecosystem in the organisaiton aimed at customer centric products, solutions and services with an eye on powering future-facing businesses. The Company emphasizes the development of home-grown leaders by capability development, growth and professionally rewarding and enriching work experience. Employees are also competitively rewarded and recognized. The focus is therefore increasingly going to be retaining talent and try to develop human resources capable of opening up the next generation by identification of key people, knowing their aspirations, designing their growth paths and realigning responsibilities, etc. Efforts are being made to strengthen organisational culture in order to attract and retain the best talent in the industry by redefining HR policies and processes in line with contemporary market practices. Training needs are identified in systematic manner, virtual as well as physical training programs were organized enabling the employees to grow their abilities for making the Company an enduring organisation, both economically successful and having impact on their operating environment. The Company is also gradually gearing up for new work realities to stay relevant and creating a work environment that fosters trust and empathy. The industrial relation climate of your Company continues to remain harmonious with focus on improving productivity, quality and safety.





The Board records its appreciation of the dedicated and exemplary services rendered by employees at all levels for safe and reliable operations throughout the year. The Company employed 2048 numbers of employees on its rolls as on March 31, 2023.

CAUTIONARY STATEMENT

The Management Discussion and Analysis Report may contain certain statements that might be considered "forward looking statements". These statements are subject to certain risks and uncertainties. Actual results may differ materially from those expressed or implied in the Statement as important factors could influence the Company's operations such as demand supply conditions, Government policies, local, political and economic development, industrial relations, risks inherent to the Company's growth and such other factors. The Company does not undertake any obligation to publicly update, inform or revise such statements, whether as a result of developments, events or actual materialization. Market data and product analysis contained in this report has been taken from internal company reports, industry & research publications, but their accuracy and completeness are not guaranteed and their reliability cannot be assured.



BUSINESS RESPONSIBILITY AND SUSTAINABILITY REPORT

[Regulation 34(2)(f) of the SEBI (Listing Obligations and Disclosure Requirements), Regulations, 2015]

This report has been prepared following the SEBI Guidelines for Business Responsibility and Sustainability Reporting (BRSR). Its primary objective is to demonstrate heightened transparency concerning the ways in which businesses generate value by actively contributing to a sustainable economy. The report underscores our unwavering commitment to creating long-term value for our stakeholders as we actively promote sustainable development.

SECTION A: GENERAL DISCLOSURES

I. DETAILS OF THE ENTITY

SI. No.	Particulars	Response
1.	Corporate identity Number (CIN) of the Entity	L31300MP1983PLC002134
2.	Name of the Entity	Vindhya Telelinks Limited
3.	Year of incorporation	1983
4.	Registered office address	Udyog Vihar, P.O. Chorhata, Rewa- 486006 (M.P.), India
5.	Corporate address	Commercial Plaza, 2 nd Floor, Wing-B, Radisson Hotel, N.H-8, Mahipalpur, New Delhi – 110037, India
6.	E-mail	headoffice@vtlrewa.com
7.	Telephone	07662400400
8.	Website	www.vtlrewa.com
9.	Financial year for which reporting is being done	2022-23
10.	Name of the Stock Exchange(s) where shares are listed	BSE Limited (BSE) National Stock Exchange of India Limited (NSE)
11.	Paid-up Capital	₹ 118,508,630 (Divided into 11850863 equity shares of ₹ 10/- each).
12.	Name and contact details (telephone, email address) of the person who may be contacted in case of any queries on the BRSR report	Shri Y.S. Lodha, Managing Director & CEO Phone: 011-45538800 e-mail: headoffice@vtlrewa.com
13.	Reporting boundary - Are the disclosures under this report made on a standalone basis (i.e., only for the entity) or on a consolidated basis (i.e., for the entity and all the entities which form a part of its consolidated financial statements, taken together).	The disclosures under this report are made on stand-alone basis, unless otherwise specified.

II. PRODUCTS/SERVICES

14. Details of business activities (accounting for 90% of the turnover):

SI. No.	Description of Main Activity	Description of Business Activity	% of Turnover of the entity	
1.	Manufacturing	Electrical equipment, General purpose and Special purpose Machinery & equipment, Transport equipment	21.71%	
2.	Construction	Roads, Railways, Utility projects	78.29%	



15. Products/Services sold by the entity (accounting for 90% of the entity's Turnover):

SI. No.	Product/Service	NIC Code*	% of total Turnover contributed
1.	Manufacturing of Telecommunication Cables including Jelly Filled Copper Cables, Optical Fibre Cables, Solar PV Cables, Railway Signalling and Quad Cables, Power Cables and other telecom fibre accessories.	31300; 33201	21.71%
2.	Engineering, Procurement & Construction (EPC) business in the key infrastructure sectors viz. Telecom, Power, Water Supply & Irrigation, Gas Pipeline and System Integration.		78.29%

^{*} Alphabetic Index 5 digit as prescribed by The Ministry of Statistics and Programme Implementation (MOSPI) in terms of Guidance Note on BRSR Reporting issued by SEBI.

III. OPERATIONS

16. Number of locations where plants and/or operations/offices of the entity are situated:

Location	Number of plants	Number of offices	Total
National	Cable Business - 1	Cable Business - 2	3
	EPC Business - 0	EPC Business - 8	8
International	Nil	Nil	Nil

17. Markets served by the entity:

(a) Number of locations

Locations	Number
National (No. of States)	The Cable Business Segment serves a total of 28 states and 3 Union territories within the country, while the EPC Business Segment at present operates in 19 states and 4 Union Territories across the nation.
	It demonstrate a strong presence in the national market, catering to a significant number of states and contributing to the entity's overall market reach domestically.
International (No. of Countries)	At the international level, the Cable Business Segment extends its services to 23 countries.

(b) Contribution of exports:

What is the contribution of exports as a percentage of the total turnover of the entity?	4.52%
I WHAL IS THE CONTINUTION OF EXPORTS AS A PERCENTAGE OF THE TOTAL TURNOVER OF THE ENTRY:	4.52 /0

(c) Type of Customers

A brief on types of customers

The Company operates in two Business Segments, namely Cable manufacturing and EPC (Engineering, Procurement, and Construction).

Cable Manufacturing:

Our Company is dedicated to supplying high-quality Telecom and Power Cables to various customers consisting of different Government Departments, including BSNL (Bharat Sanchar Nigam Limited) and APSFL (Andhra Pradesh State FiberNet Limited) and private sector telecom Companies such as Bharti Airtel, Reliance Jio etc., who rely on our cables for their communication infrastructure needs. We are proud to be a trusted supplier to these esteemed government organizations.

In addition to government departments, we also cater to the requirements of the Railways. Our cables play a crucial role in ensuring efficient and reliable communication and power transmission within the vast railway network. By providing cables specifically designed for railway applications, we contribute to the smooth functioning of the transportation system.

Telecom Operators form another significant customer segment for our Cable Business. We understand the importance of seamless connectivity in today's digital age, and we supply top-notch cables that enable telecom operators to deliver reliable voice and data services to their customers. Our cables undergo rigorous testing to meet the stringent standards set by the industry.

Furthermore, we are actively involved in the renewable energy sector by supplying Solar DC Cables. These cables are essential components of solar power installations and enable the efficient transmission of direct current generated from solar panels. By serving the renewable energy industry, we contribute to the growth of sustainable and clean energy sources.



Engineering, Procurement, and Construction:

EPC (Engineering, Procurement, and Construction) Business Segment boasts an impressive customer base encompassing various sectors.

We are proud to be associated with the Central and State Government bodies, as our Company has successfully bid for and won several contract / tenders. The trust placed in us by government organizations highlights our ability to deliver on large-scale projects and meet stringent quality standards. Through our partnership with the government, we contribute to the development and modernization of public infrastructure in the country.

Public Sector Undertakings also form an integral part of our customer base. These organizations, which play a vital role in various sectors such as telecom, water, irrigation, power, oil and gas, system integration etc. rely on our expertise for their engineering and construction needs. We collaborate closely with public sector undertakings to ensure the successful execution of their projects.

Additionally, we serve Private Sector Corporates, catering to their diverse engineering and construction requirements. We offer customized solutions that meet the specific needs of private sector companies, enabling them to enhance their operational efficiency and achieve their project goals.

Under the Company's IP-1 license for establishing a comprehensive optical fibre cable network, numerous telecom operators have been reliant on the network infrastructure developed by the Company. The network has been gradually expanded to encompass new geographical areas within India, thereby extending its coverage.

We are committed to delivering exceptional products and services to our valued customers and establishing long-term partnerships based on trust and mutual success.

IV. EMPLOYEES

18. Details at the end of the year of financial year:

(a) Employees and workers (including differently abled):

SI.	Particulars	Total (A)	Male		Female	
No			No. (B)	% (B / A)	No. (C)	% (C / A)
Emp	ployees					
1.	Permanent (D)	341	336	98.53%	5	1.47%
2.	Other than Permanent (E)	1456	1433	98.42%	23	1.58%
3.	Total employees (D + E)	1797	1769	98.44%	28	1.56%
Wor	kers					
1.	Permanent (F)	104	104	100%	Nil	0%
2.	Other than Permanent (G)	147	147	100%	Nil	0%
3.	Total workers (F + G)	251	251	100%	Nil	0%

(b) Differently abled Employees and workers:

SI.	Particulars	Total (A)	Ma	Male		nale
No			No. (B)	% (B / A)	No. (C)	% (C / A)
Diff	erently Abled Employees					
1.	Permanent (D)	1	1	100%	0	0%
2.	Other than Permanent (E)	0	0	0%	0	0%
3.	Total employees (D + E)	1	1	100%	0	0%
Diff	erently Abled Workers					
1.	Permanent (F)	0	0	0%	0	0%
2.	Other than Permanent (G)	0	0	0%	0	0%
3.	Total workers (F + G)	0	0	0%	0	0%



19. Participation/Inclusion/Representation of women:

Category	Total (A)	No. and per Fem	_
		No. (B)	% (B / A)
Board of Directors	10	2	20%
Key Management Personnel	3	0	0%

20. Turnover rate for permanent employees and workers:

(Disclose trends for the past 3 years)

Category	1	FY 2022-23 er rate in FY)	~	FY 2021-22 (Turnover rate in previous FY)			FY 2020-21 (Turnover rate in the year prior to the previous FY)			
	Male	Female	Total	Male	Female	Total	Male	Female	Total	
Permanent Employees	3.17%	Nil	3.17%	0.80%	Nil	0.80%	1.30%	Nil	1.30%	
Permanent Workers	1.58%	Nil	1.58%	Nil	Nil	Nil	Nil	Nil	Nil	

V. HOLDING, SUBSIDIARY AND ASSOCIATE COMPANIES (INCLUDING JOINT VENTURES)

21. Names of holding / subsidiary / associate companies / joint ventures:

SI. No.	Name of the holding / subsidiary / associate companies / joint ventures (A)	Indicate whether holding/ Subsidiary/ Associate/ Joint Venture	% of shares held by listed entity	Does the entity indicated at column A, participate in the Business Responsibility initiatives of the listed entity? (Yes/No)
1.	August Agents Limited	Subsidiary	100.00	No
2.	Insilco Agents Limited	Subsidiary	100.00	No
3.	Laneseda Agents Limited	Subsidiary	100.00	No
4.	Birla Visabeira Private Limited	Joint Venture	40.00	No
5.	Punjab Produce Holdings Limited	Associate	48.00	No
6.	Universal Cables Limited	Associate	23.85	No
7.	Birla Corporation Limited	Associate	8.29	No

VI. CORPORATE SOCIAL RESPONSIBILITY (CSR) DETAILS

22.

SI. No.	Requirement	Response				
1.	Whether CSR is applicable as per section 135 of Companies Act, 2013: (Yes/No)	Yes				
Finai	ncial year 2021-22					
Turn	over (in ₹ Lakhs)	₹ 1,32,394.90				
Net v	vorth (in ₹ Lakhs)	₹ 93,838.92				
Finai	Financial year 2022-23					
Turn	Turnover (in ₹ Lakhs) ₹ 2,90,011.06					
Net v	vorth (in ₹ Lakhs)	₹ 1,08,153.24				



VII. TRANSPARENCY AND DISCLOSURES COMPLIANCES

23. Complaints/Grievances on any of the principles (Principles 1 to 9) under the National Guidelines on Responsible Business Conduct:

whom complaint grievance redress policy)			FY 2022-23 nt Financial	Year	FY 2021-22 Previous Financial Year			
is received	grievance redress policy)		Number of complaints pending resolution at close of the year			Number of complaints pending resolution at close of the year		
Communities	Yes*	0	0	-	0	0	-	
Investors (including Shareholders)	Yes https://www.vtlrewa.com/investors-services.html	4	0	-	1	0	-	
Employees and workers	Yes*	0	0	-	0	0	-	
Customers	Yes*	0	0	-	0	0	-	
Value Chain Partners	Yes*	0	0	-	0	0	-	
Other (please specify)	-	-	-	-	-	-	-	

^{*} The Company has formulated a comprehensive Stakeholder Management Policy to establish a structured framework for addressing concerns and grievances raised by both internal and external stakeholders. This policy has been devised to proactively mitigate any potential social risks that could adversely affect the business operations.

In line with the policy, the Company places great emphasis on maintaining the highest level of confidentiality when managing grievances, thereby minimizing conflicts and nurturing robust stakeholder relationships. Stakeholders are strongly encouraged to utilize the dedicated redressal channel outlined in the policy, especially when alternative mechanisms are not accessible to them.

For further details, the Stakeholder Management Policy can be accessed via the following web link: https://www.vtlrewa.com/pdf/Stakeholder-Management-Policy.pdf.

24. Overview of the entity's material responsible business conduct issues:

Please indicate material responsible business conduct and sustainability issues pertaining to environmental and social matters that present a risk or an opportunity to your business, rationale for identifying the same, approach to adapt or mitigate the risk along-with its financial implications, as per the following format:



SI. No.	Material issue identified	Indicate whether risk or opportunity (R/O)	Rationale for identifying the risk / opportunity	In case of risk, approach to adapt or mitigate	Financial implications of the risk or opportunity (Indicate positive or negative implications)
+	Pootprint of operations	Risk & Opportunity	RISK The Company's only limited activities pose risks to the local environment and surrounding communities, including biodiversity impacts, emissions into the air, water discharges, natural resource consumption, and waste generation. Managing and accessing these environmental risks are crucial to avoid potential legal and reputational issues. OPPORTUNITY There are opportunities for the Company to address these risks and enhanceits reputation by implementing sustainable construction practices, conducting comprehensive environmental impact assessments, engaging stakeholders, and investing in innovation and research. By embracing these opportunities, the Company can minimize negative environmental impacts, comply with regulations, and position itself as a responsible and sustainable leader in the industry	The Company is actively mitigating the risk associated with footprints of operations by implementing robust environmental management systems, conducting regular assessments, and adopting sustainable practices. Through responsible resource consumption, waste reduction initiatives, and stakeholder engagement, the Company strives to minimize its environmental impact, protect local ecosystems, and ensure the wellbeing of surrounding communities.	NEGATIVE The financial implications of the identified risk include potential negative impacts such as increased costs for addressing environmental issues, potential fines or penalties for noncompliance with regulations, and potential legal expenses. These financial implications can lead to a decrease in profitability and cash flow if adequate measures are not taken to manage and mitigate environmental risks. POSITIVE Implementing sustainable construction practices and effectively managing environmental risks can enhance the Company's reputation and attractiveness to environmentally conscious clients and partners. This can lead to increased business opportunities, a competitive edge in obtaining new projects, and potentially higher project value. Additionally, proactive engagement with stakeholders and investment in research and innovation can drive efficiency, cost savings, and long-term financial sustainability.
લ	Energy Management	Opportunity	The identification of energy management as an opportunity for the Company stems from the potential benefits of enhancing overall energy efficiency, diversifying energy sources, and accessing alternative and renewable energy. By implementing energy-efficient technologies and systems, the Company can reduce costs, improve operational efficiency, and mitigate the risks associated with energy price fluctuations. Furthermore, the installation of a rooftop solar power plant demonstrates the Company's commitment to renewable energy, which not only reduces dependence on conventional sources but also aligns with sustainability goals. Embracing energy management as an opportunity can enhance competitiveness, contribute to a greener future, and strengthen the Company's environmental stewardship.		By enhancing overall energy efficiency, the Company can reduce energy consumption and associated costs, leading to potential cost savings and improved profitability. Diversifying energy sources and accessing alternative and renewable energy can also contribute to longterm financial sustainability by mitigating the risks of energy price fluctuations and reducing reliance on conventional energy sources. Additionally, investing in renewable energy initiatives, such as the rooftop solar power plant, may provide opportunities for incentives, subsidies, and long-term cost savings through reduced energy bills. Overall, effective energy management can positively impact the Company's financial performance and enhance its competitive position in the market.



Financial implications of the risk or opportunity (Indicate positive or negative implications)	POSITIVE By minimizing waste generation and promoting resource efficiency, the Company can reduce waste disposal costs, optimize material usage, and potentially generate revenue through the sale of reusable materials. Furthermore, complying with regulatory requirements mitigates the risk of fines and legal liabilities, while demonstrating a commitment to sustainable practices can enhance the Company's reputation, attract environmentally conscious clients, and contribute to long-term financial sustainability.	NEGATIVE Negative impacts such as community dissatisfaction, legal issues, and reputational damage can result in increased costs, potential litigation expenses, and a loss of business opportunities. Additionally, addressing environmental and social impacts may require additional investments in mitigation measures, potentially impacting profitability and cash flow in the short term. POSITIVE By prioritizing community engagement, respecting human rights, and obtaining a social license to operate, the Company can benefit from enhanced reputation and community support. This can lead to increased customer loyalty, attracting socially conscious investors, and opening doors to potential partnerships and business collaborations. The positive financial implications may include improved long-term profitability, access to new markets, and cost savings through streamlined operations and reduced conflicts with local communities.
In case of risk, approach to adapt or mitigate		The Company is committed to mitigating the risk associated with Community Development by promoting community development, respecting human rights, and fostering strong community relations, the Company aims to build trust, enhance its social license to operate, and create shared value for both the Company and the communities it serves.
Rationale for identifying the risk / opportunity	The Company has categorized waste management as an opportunity by implementing responsible waste management practices, such as minimizing waste generation and ensuring environmentally responsible disposal. Through meticulous waste segregation, reuse of materials within its operations, and responsible disposal through approved vendors, the Company aims to minimize its environmental footprint, conserve resources, and comply with regulatory requirements. This commitment to sustainable waste management not only reduces potential negative impacts but also presents opportunities for cost savings, resource efficiency, and enhanced environmental stewardship.	The categorization of Community Development (Human Rights & Community Relations) as both a risk and an opportunity stem from the potential impacts of the Company's long-term construction activities on local communities. Risks include community dissatisfaction and potential legal issues arising from environmental and social impacts. On the other hand, the opportunity lies in engaging with stakeholders and prioritizing community interests to foster positive relationships, obtain a social license to operate, enhance the Company's reputation, and drive long-term business sustainability.
Indicate whether risk or opportunity (R/O)	Opportunity	Risk & Opportunity
Material issue identified	Waste Management	Community Development
SI. No.	ဗ်	4.



Financial implications of the risk or opportunity (Indicate positive or negative implications)	NEGATIVE Workplace accidents and injuries can result in increased costs, including medical expenses, compensation claims, potential legal liabilities, and regulatory fines. Additionally, such incidents can lead to project delays, increased insurance premiums, and reputational damage, impacting the Company's profitability and hindering its ability to secure future projects	By strategically selecting suppliers with lower carbon footprints and incorporating sustainable practices, the Company can potentially reduce costs associated with energy consumption, waste management, and compliance with environmental regulations. Furthermore, meeting the growing demand for sustainable products and services can open new market opportunities, attract environmentally conscious customers, and strengthen the Company's competitive position. Additionally, a positive environmental reputation can enhance brand value and customer loyalty, leading to increased sales and long-term financial sustainability.
In case of risk, approach to adapt or mitigate	The Company prioritizes workforce health and safety by implementing comprehensive safety protocols, providing and fostering a strong safety culture. By conducting risk assessments, ensuring compliance with occupational health and safety regulations, and continuously monitoring and improving safety practices, the Company aims to protect the well-being of its employees. Through these efforts, the Company seeks to minimize accidents, injuries, and fatalities, creating a safe and healthy work environment while enhancing employee morale, productivity, and retention.	
Rationale for identifying the risk / opportunity	The categorization of Workforce Health and Safety as a risk is based on the high fatality and injury rates in the EPC industry compared to other sectors, as well as the increased vulnerability of temporary workers due to lack of training and experience. Failing to effectively manage these risks can result in human suffering, legal liabilities, and financial costs.	The categorization of Materials Sourcing as an opportunity is based on the potential to reduce direct and indirect greenhouse gas emissions and integrate value chain partner considerations effectively into the Company's business strategy. By strategically selecting suppliers with lower carbon footprints, promoting sustainable practices, and incorporating responsible supply chain management, the Company can enhance its environmental reputation, attract environmentally conscious customers, and meet the growing demand for sustainable products and services. This opportunity aligns with environmental sustainability goals, enhances operational efficiency, and positively impacts the Company's long-term financial performance.
Indicate whether risk or opportunity (R/O)	Risk	Opportunity
Material issue identified	Workforce Health and Safety	Materials Sourcing
SI. No.	က်	ဖ်





S	Material issue identified	Indicate whether risk or opportunity (R/O)	Rationale for identifying the risk / opportunity	In case of risk, approach to adapt or mitigate	Financial implications of the risk or opportunity (Indicate positive or negative implications)
~	Systematic Risk Management	Risk	The categorization of Systematic Risk Management as a risk is based on the need for the Company to successfully implement measures to address business continuity risks and enhance system resilience. Failure to effectively manage these risks can lead to operational disruptions, financial losses, and reputational damage. Although implementing such measures may incur upfront costs, the Company is likely to benefit from lower remediation expenses in the long term, as proactive risk management enhances operational efficiency, risk mitigation capabilities, and business continuity during high-impact disruptions.	The Company is dedicated to mitigating systematic risks by implementing robust risk management strategies and processes. Through proactive identification, assessment, and monitoring of potential risks, the Company aims to minimize the impact of high-impact disruptions on its operations. By establishing business continuity plans, implementing effective crisis management protocols, and fostering a culture of risk awareness and preparedness, the Company seeks to enhance its resilience and ensure the continuity of its operations. These systematic risk management efforts not only protect the Company's financial performance but also contribute to its long-term sustainability and ability to secure new projects with confidence.	NEGATIVE Failure to effectively address business continuity risks and enhance system resilience can result in significant financial losses due to operational disruptions, increased costs for remediation and recovery, and potential reputational damage. Additionally, the lack of preparedness for high-impact disruptions may lead to lost business opportunities, customer dissatisfaction, and potential legal liabilities, further impacting the Company's financial performance.
σ΄	Product and Process Innovation	Opportunity	The categorization of Product and Process Innovation as an opportunity is based on the potential to adopt sustainable construction methods that reduce the Company's environmental impact. By utilizing renewable and recyclable materials, minimizing embodied energy, reducing energy consumption, minimizing waste, and protecting natural habitats, the Company can enhance its environmental stewardship and reputation. Additionally, embracing innovative solutions and alternative strategies reflects a commitment to social and environmental responsibility, attracting conscious consumers, and gaining a conscious consumers, and gaining a competitive edge in the market. Overall, product and process innovation offer the Company a chance to align its operations with sustainability goals, drive positive change, and capitalize on the growing demand for sustainable practices.		Embracing product and process innovation in the adoption of sustainable construction methods can have positive financial implications for the Company. By using renewable and recyclable materials, reducing energy consumption, minimizing waste, and implementing innovative solutions, the Company can achieve cost savings through improved resource efficiency, reduced operational expenses, and decreased waste disposal costs. Moreover, the positive environmental reputation gained through these innovations can attract environmentally conscious customers, enhance brand value, and open new market opportunities, leading to increased sales, customer loyalty, and longterm financial sustainability.



Si. No.	Material issue identified	Indicate whether risk or opportunity (R/O)	Rationale for identifying the risk / opportunity	In case of risk, approach to adapt or mitigate	Financial implications of the risk or opportunity (Indicate positive or negative implications)
ത്	Business Integrity and Ethics	Risk	The categorization of Business Integrity and Ethics as a risk is based on the Company's emphasis on business integrity and exposure to various risks related to bribery, ethics by adhering to high ethical corruption, and anti-competitive practices. Either in the Manufacturing operations or of honesty and transparency. By in the EPC, the Company is entangled into implementing robust governance managing complexities arising out due to structures, conducting regular multiple local agents and subcontractors, the ethics training, and enforcing strict complications of project financing and project compliance measures, the Company permitting, the magnitude of the contracts. Through these efforts, the Company aims to safeguard its reputation, maintain the trust of stakeholders, and ensure long-term sustainability. By prioritizing business integrity and ethics, the Company not only mitigates legal and reputational risks but also fosters a positive working environment and fosters strong relationships with customers, suppliers, and partners.	The Company places a strong emphasis on business integrity and ethics by adhering to high ethical standards and promoting a culture of honesty and transparency. By implementing robust governance structures, conducting regular ethics training, and enforcing strict compliance measures, the Company strives to prevent bribery, corruption, and anti-competitive practices. Through these efforts, the Company aims to safeguard its reputation, maintain the trust of stakeholders, and ensure long-term sustainability. By prioritizing business integrity and ethics, the Company not only mitigates legal and reputational risks but also fosters a positive working environment and fosters strong relationships with customers, suppliers, and partners.	The categorization of Business Integrity and The Company places a strong INECATIVE Ethics as a risk is based on the Company's emphasis on business integrity and lorstances of bribery, corruption, and anti-competitive practices. Standards and promoting a coulture penatices, legal costs, and reputational in the Manufacturing operations of honesty and transparency. By damage. These negative outcomes can lead in the EPC, the Company is entangled into implementing nobust governance to loss of business opportunities, customer managing out due to structures, conducting regular (sistus, reduced market share, and potential multiple local agents and subcontractors, the choics training, and enforcing strict legal liabilities, all of which can significantly complications of project financing and project maniforms to prevent bribery, corruption, and ong-term sustainability. Prompting the magnitude of the contracts. Though these efforts, the Company impact the Company's financial performance and ensure long-term sustainability. By prioritizing business integrity and ethics can have positive financial manifarin the trust of stakeholders, implications for the Company can mitigates legal and ensure long-term sustainability. By prioritizing business integrity and ethics can have positive indicates accorded with risks but also fosters a positive unethical practices. This includes avoiding working environment and fosters a positive unethical practices. This includes avoiding working environment and fosters a positive unethical practices. This includes avoiding working environment and fosters a positive unethical practices. This includes avoiding suppliers, and partners. Commitment to business integrity and ethics can enhance by the company can intigrate a positive unethical practices. This includes avoiding can enhance and investors, and controls, attract ethical business partners and long-term financial sustainability. Company the effective processes and processes and processes and processes and processes and processes and



SECTION B: MANAGEMENT AND PROCESS DISCLOSURES

SI.	Disclosure Questions	P1	P2	P3	P4	P5	P6	P7	P8	P9
No	Disclosure Questions	FI	F2	FS	F#	F3	FU	Ε7	го	ГЭ
	F	Policy an	d manag	ement pr	ocesses					
1.	(a) Whether your entity's policy/ policies cover each principle and its core elements of the NGRBCs. (Yes/No)	Yes	Yes	Yes	Yes	Yes	Yes	Yes	Yes	Yes
	(b) Has the policy been approved by the Board? (Yes/No)	Yes	No	No	Yes	No	No	Yes	Yes	No
	Particulars of the Policies	Anti-Corruption or Anti- Bribery Policy	Sourcing with Human Dignity Policy	Non-Discrimination, Diversity and Equal Opportunity Policy	Stakeholder Management Policy	Modern Slavery Policy, Human Dignity Policy	Sustainability Policy	Policy on Responsible Advocacy	Corporate Social Responsibility Policy	Information Security Management System Policy
	(c) Web Link of the Policies, if available	https://www.vtlrewa.com/pdf/Anti-Bribery-and-Anti-Corruption-Policy.pdf	https://www.vtlrewa.com/pdf/VTL-Sourcing-with-Human-Dignity.pdf	https://www.vtlrewa.com/pdf/Non-Discrimination-Diversity-and-Equal-Opportunity-Policy.pdf	https://www.vtirewa.com/pdf/Stakeholder-Management-Policy.pdf	https://www.vtlrewa.com/pdf/VTL-Modern-Slavery-Policy.pdf https://www.vtlrewa.com/pdf/VTL-Human-Dignity-Policy.pdf	https://www.vtlrewa.com/pdf/VTL-sustainability-policy.pdf	https://www.vtlrewa.com/pdf/Policy-on-Responsible-Advocacy.pdf	https://www.vtlrewa.com/Policies/CSR.pdf	https://www.vtlrewa.com/ISMS-Policy.pdf
2.	Whether the entity has translated the policy into procedures. (Yes / No)	outline the The Confollow. T	ne specific npany ens his transla	c steps ar sures clar ation pror	nd actions ity and pr notes cor	he policy s required ovides a pasistency atthroughou	to implen oractical f and reduc	nent the p ramework es ambig	olicies eff	fectively.



3.	Do the enlisted policies extend to your
	value chain partners? (Yes/No)

Yes, the policies of the Company extend to its value chain partners whenever appropriate and feasible. The Company understands the significance of aligning policies with its partners to ensure consistency and shared standards. The Company also considers entering into an 'Integrity Pact' with key Vendors/Partners as deemed necessary.

By fostering collaboration and upholding common values, the Company promotes a responsible and harmonious business ecosystem for all stakeholders involved.

4. Name of the national and international codes/certifications/labels/standards (e.g., Forest Stewardship Council, Fairtrade, Rainforest Alliance, Trustea) standards (e.g. SA 8000, OHSAS, ISO, BIS) adopted by your entity and mapped to each principle.

The Company is having various management system certifications, BIS Licences and Other Product Certification.

- Management Systems:
 - 1. ISO 9001: 2015 Quality Management Systems
 - TL 9000 (R 6.3 / 5.7H) Quality Management Systems for International Telecommunications Industry
 - ISO/TS 22163 : 2017 Quality Management Systems for International Rail Industry
 - 4. ISO 14001 : 2015 Environment Management Systems
 - 5. ISO 45001: 2018 Occupational Health and Safety Management Systems
 - 6. ISO 27001 : 2013 Information Security Management Systems
 - 7. ISO 22301 : 2019 Business Continuity Management Systems
- BIS Licences:
 - 1. BIS License for LT Power and Control Cables as per IS 1554 (Pt-1): 1988
 - BIS License for LT PVC Insulated Flexible Cables & Cords as per IS 694: 2010
 - BIS License for LT XLPE Insulated Power Cables per IS 7098 (Pt-1): 1988
 - BIS License for XLPE Insulated Power Cables for working voltages from 3.3 kV Up to and incl. 33 kV as per IS 7098 (Pt-2): 2011
- Other Product Certifications:
 - Solar PV Cable (As per EN 50618:2014) (E-Beam Crosslinkable Cable) from TUV Rheinland
 - Electric cables for photovoltaic systems with a voltage rating of 1.5 kV DC (As per IEC 62930:2017) from TUV Rheinland

5. Specific commitments, goals and targets set by the entity with defined timelines, if any.

During the financial year 2022-23, the Company has set several goals to enhance its sustainability efforts and overall corporate social responsibility. These goals include:

- Establishing and maintaining systematic sustainability databases: The Company plans to develop comprehensive databases to effectively track and manage sustainability-related data. These databases will ensure smooth reporting in the future and enable the Company to measure its progress towards sustainability goals.
- Reducing electricity consumption from the grid: The Company aims to reduce its reliance on grid electricity by a certain percentage. This reduction could be achieved through various means such as implementing energyefficient technologies, optimizing energy usage, and exploring renewable energy sources.
- Monitoring and evaluating E, S, & G parameters: The Company intends
 to actively monitor and evaluate the performance and risks associated with
 Environmental (E), Social (S), and Governance (G) parameters. This helps the
 Company identify areas for improvement and mitigate risks associated with
 sustainability issues.
- 4. Strengthening the training division and educating employees: The Company plans to enhance its training division to educate all employees and workers on issues related to Environmental, Social, and Governance (E,S&G) practices. By March, 2024, all employees will receive training on the actions and initiatives undertaken by the organization to address these issues effectively.



- 5. CO2 Emission Reduction in Construction Activities: To accomplish this goal, we are committed to adopting and deploying state-of-the-art technologies, practices, and processes that effectively mitigate the release of CO2 during our construction operations. Our focus is on utilizing the best available means to significantly reduce the environmental impact associated with our activities, thus contributing to the global efforts towards carbon footprint reduction and environmental sustainability. By prioritizing the reduction of CO2 emissions, we aim to demonstrate our dedication to responsible environmental stewardship in all aspects of our operations.
- 6. Ensuring Full Compliance with Policies and Zero Tolerance for Bribery and Unethical Practices: The Company upholds the highest ethical standards, maintaining zero tolerance for bribery and unethical practices. We have implemented stringent policies, rigorous training, and regular monitoring to ensure compliance across all levels. Our commitment to integrity and fair practices fosters trust among stakeholders, as we strive to be an industry role model for ethical business conduct.

These goals collectively reflect the Company's commitment to sustainable practices, social responsibility, and the continuous improvement of its environmental, social, and governance performance.

6. Performance of the entity against the specific commitments, goals and targets along-with reasons in case the same are not met

The Company has set specific commitments, goals and targets during the period 2022-23, hence the performance of the Company against the specific commitments, goals and targets along with reasons will be reported next year.

Governance, leadership and oversight

7. Statement by director responsible for the business responsibility report, highlighting ESG related challenges, targets and achievements

"As the Director responsible for business responsibility at VTL, I am honoured to provide an update on our Company's progress in addressing key Environmental, Social, and Governance (ESG) challenges. Today, I am proud to share that our commitment to sustainability has led to significant advancements in our operations, positively impacting the environment, our stakeholders, and the communities we serve.

Despite the ongoing challenges presented by the global pandemic, we have successfully achieved important milestones in various areas. Through our unwavering dedication to ESG principles, we have notably reduced our carbon footprint, ensuring a more sustainable future. Furthermore, we have actively engaged and invested in local communities through comprehensive Corporate Social Responsibility (CSR) framework that encompasses a range of focus areas viz. animal welfare, promoting healthcare, sanitation facilities, special education including employment enhancing vocational skills. By investing in these crucial areas, we actively contribute to the well-being of our planet and society.

We firmly believe in the importance of continuous improvement, which is why we are setting new targets for the future. Our ultimate aspiration is to become a leading force in sustainability, not only within our industry but across all sectors. By exemplifying best practices in ESG, we aim to inspire positive change and be recognized as pioneers in creating a better world.

Our Company has a comprehensive Corporate Social Responsibility (CSR) framework that encompasses a range of focus areas. These include animal welfare, promoting preventive healthcare and sanitation facilities, ensuring environmental sustainability, disaster management, and relief and rehabilitation activities. By investing in these crucial areas, we actively contribute to the well-being of our planet and society.

To ensure the safety and well-being of our employees, we have implemented a robust system that covers all aspects of our operations. This system includes health and safety training, hazard identification, risk assessment, incident reporting, and ongoing monitoring and improvement. Our goal is to provide a secure and healthy work environment, in compliance with relevant regulations and standards, and empower our employees to report any potential risks or hazards.



Moreover, we recognize the importance of stakeholder engagement and have developed a comprehensive framework to facilitate this process. This framework considers both the interests and influence of our stakeholders. By analysing factors such as dependency, responsibility, attention, and influence, we identify and engage with stakeholders in a manner that fosters meaningful dialogue and collaboration. Additionally, our commitment to good corporate governance practices is unwayering. We have assembled a team of exceptional Directors who serve on various committees, including CSR, Audit, Nomination and Remuneration Committee, Stakeholder's Relationship Committee, and Risk Management Committee, Their expertise and guidance ensure that our operations align with the highest standards of accountability, transparency, and ethical conduct. I am immensely proud of the progress we have made in our ESG endeavours. Our Company remains steadfast in its dedication to continuously improve our performance and set new benchmarks for the future. By prioritizing sustainability. engaging with stakeholders, and upholding good corporate governance practices, we strive to make a positive and lasting impact on our environment, society, and the lives of our employees." - Y.S. Lodha (Managing Director & CEO) 8. Details of the highest authority The highest authority responsible for the implementation and oversight of the responsible for implementation Business Responsibility policies has been given to Shri Y.S. Lodha (DIN: 00052861). and oversight of the Business the Managing Director and Chief Executive Officer of the Company. Further, he Responsibility policy(ies). is accountable for implementing policies and making decisions on sustainabilityrelated issues. Does the entity have a specified Committee of the Board/ Director responsible for decision making on sustainability related issues? (Yes / No). If yes, provide details.

10. Details of Review of NGRBCs by the Company:

Subject for Review		Indicate whether review was undertaken by Director / Committee of the Board/ Any other Committee					Q	Frequency (Annually/ Half yearly/ Quarterly/ Any other – please specify)											
	P1	P1 P2 P3 P4 P5 P6 P7 P8 P9						P9	P1	P2	РЗ	P4	P5	P6	P7	P8	P9		
Performance against above policies and follow up action		es, performance review was undertaken by oard of Directors.								A	nnual	ly							
Compliance with statutory requirements of relevance to the principles, and, rectification of any noncompliances	requi rega	Tes, the Company comply with statutory equirements relevant to the principles with egard to Statutory requirements and review was undertaken by the Board of Directors.								A	nnual	ly							

11. Independent assessment/ evaluation of the working of its policies by an external agency:

Has the entity carried out independent		P2	P3	P4	P5	P6	P7	P8	P9			
assessment/ evaluation of the working of its policies by an external agency?	The Company has not undertaken any external assessment or evaluation of the											
(Yes/No). If ves. provide name of the	the effectiveness of its policies. However, an extensive internal management evaluate process is in place to thoroughly assess all policies. Subsequently, the Board											
adeliev.	•			oughly as olicies ba			•	•				



12. If answer to question (1) above is "No" i.e., not all Principles are covered by a policy, reasons to be stated:

Questions	P1	P2	Р3	P4	P5	P6	P7	P8	P9
The entity does not consider the principles material to its business (Yes/No)	-	-	-	-	-	-	-	-	-
The entity is not at a stage where it is in a position to formulate and implement the policies on specified principles (Yes/No)	-	-	-	-	-	-	-	-	-
The entity does not have the financial or/human and technical resources available for the task (Yes/No)	-	-	-	-	-	-	-	-	-
It is planned to be done in the next financial year (Yes/No)	-	-	-	-	-	-	-	-	-
Any other reason (please specify)	-	*	*	-	*	*	-	-	*

^{*} These policies have been embedded into the systems and procedures followed by the Company for a considerable period of time. It is imperative to emphasize that strict adherence to these procedures is enforced to enhance operational efficiency and ensure the achievement of a sustainable business model.

SECTION C: PRINCIPLE WISE PERFORMANCE DISCLOSURE

The purpose of this section is to assist organizations in showcasing their proficiency in integrating principles and core elements into critical processes and decisions. The Company has duly provided all mandatory disclosures as per the BRSR framework. Efforts are underway to disclose leadership indicators for forthcoming fiscal years.

PRINCIPLE 1: BUSINESSES SHOULD CONDUCT AND GOVERN THEMSELVES WITH INTEGRITY, AND IN A MANNER THAT IS ETHICAL, TRANSPARENT AND ACCOUNTABLE







ESSENTIAL INDICATORS:

1. Percentage coverage by training and awareness programmes on any of the Principles during the financial year:

Segment	Total number of training and awareness programmes held	Topics / principles covered under the training and its impact	% age of persons in respective category covered by the awareness programmes
Board of Directors	1	BRSR Awareness Program	80%
Key Managerial Personnel	1	BRSR Awareness Program	100%
Employees other than BOD and KMPs	Cable Business:	Awareness of ISO 45001, BCMS, ISMS, MSA. Training on Health & Wellbeing, Basic First Aid and Safety.	100%
	EPC Business:	i.Awareness of Integrated Management. requisite based on QMS (ISO 9001:2015), EMS (45001:2018) HSE (ISO 14001:2018)	50%
	52	ii.Training on Health & Wellbeing, Basic First Aid and Safety Prevention of Sexual Harassment, Code of Discipline, Social Security Training, On Job Training, IT Awareness training.	
Workers	Cable Business: 40	Awareness of ISO 45001, BCMS, ISMS, 5S. Training on Health & Wellbeing, Basic First Aid, Safety and On Job Training.	100%
	EPC Business:	Training on Health & Wellbeing, Basic First Aid and Safety, Prevention of Sexual Harassment, Code of Discipline, Social security, On Job Training	

The Company recognizes the importance of training for the development and growth of its employees, and for the success of the business. We believe that training is an investment that yields long-term benefits for both the individual and the organization.



In order to ensure the highest level of safety and quality in all our operations, the Company provides training programs for the Board of Directors, Key Management Personnel, Employees, and Workers. Our goal is to create a culture of continuous learning and improvement, where every individual is equipped with the knowledge and skills required to perform their job effectively and safely.

We understand that training is an ongoing process, and we are committed to providing our employees with the necessary support and resources to achieve their full potential. We believe that investing in our employees is key to our success, and we will continue to prioritize their growth and development.

Details of fines / penalties /punishment/ award/ compounding fees/ settlement amount paid in proceedings (by the entity or by directors / KMPs) with regulators/ law enforcement agencies/ judicial institutions, in the financial year, in the following format:

	MONETARY											
Particulars	NGRBC Principle	Name of the regulatory/ enforcement agencies/ judicial institutions	Amount (In INR)		Has an appeal been preferred? (Yes/No)							
Penalty/ Fine	Nil	NA	NA	NA	NA							
Settlement	Nil	NA	NA	NA	NA							
Compounding fee	Nil	NA	NA	NA	NA							

NON-MONETARY										
Particulars	NGRBC Principle	Name of the regulatory/ enforcement agencies/ judicial institutions	Case	Has an appeal been preferred? (Yes/No)						
Imprisonment	Nil	NA	NA	NA						
Punishment	Nil	NA	NA	NA						

The Company takes immense pride in its unwavering commitment to upholding the highest standards of ethical and legal conduct across all its operations. Consequently, neither the Company nor its directors or key managerial personnel (KMPs) have incurred any fines, penalties, punishments, awards, compounding fees, or settlement amounts in any form of proceedings,

Of the instances disclosed in Question 2 above, details of the Appeal/ Revision preferred in cases where monetary or non-monetary action has been appealed:

Case Details	Name of the regulatory/ enforcement agencies/ judicial institutions
This pa	articular section is not applicable to the Company

Anti-corruption or Anti-bribery policy:

Does the entity have an anti-corruption or provide a web-link to the policy.

Yes, the Company has developed a comprehensive Anti-Corruption or Anti-Bribery Policy, showcasing our unwavering dedication to maintaining the highest ethical standards throughout our business anti-bribery policy? If operations and fostering a climate of transparency and equitable business practices. This policy ves, provide details in reflects our firm commitment to establishing and enforcing robust measures to detect, prevent, and **brief and if available,** combat corrupt activities, including bribery.

> For detailed information and access to the policy, kindly visit the following web link: https://www.vtlrewa.com/pdf/Anti-Bribery-and-Anti-Corruption-Policy.pdf.

> This policy serves as a guiding framework to ensure that all stakeholders, including employees, partners, and suppliers, are aware of our zero-tolerance approach towards corruption and bribery, and can actively contribute to the maintenance of a fair and ethical business environment.

5. Number of Directors/KMPs/employees/workers against whom disciplinary action was taken by any law enforcement agency for the charges of bribery/ corruption:

	FY 2022-23 (Current Financial Year)	FY 2021-22 (Previous Financial Year)
Directors	Nil	Nil
KMPs	Nil	Nil
Employees	Nil	Nil
Workers	Nil	Nil



No disciplinary action has been taken by any law enforcement agency against any director, KMP, employees or workers of our Company for charges of bribery or corruption. Our Company maintains a zero-tolerance policy towards corruption and is dedicated to upholding the highest standards of ethical conduct and transparency in all business dealings.

6. Details of complaints with regard to conflict of interest:

		22-23 ancial Year)	FY 2021-22 (Previous Financial Year)		
	Number	Remarks	Number	Remarks	
Number of complaints received in relation to issues of Conflict of Interest of the Directors	Nil	-	Nil	-	
Number of complaints received in relation to issues of Conflict of Interest of the KMPs	Nil	-	Nil	-	

7. Corrective Actions:

Provide details of any corrective action taken or underway on issues related to fines / penalties / action taken by regulators/law enforcement agencies/judicial institutions, on cases of corruption and conflicts of interest.

This particular section does not pertain to the Company, as it has not incurred any fines, penalties, or regulatory, law enforcement, or judicial actions with respect to instances involving corruption and conflicts of interest.

PRINCIPLE 2: BUSINESSES SHOULD PROVIDE GOODS AND SERVICES IN A MANNER THAT IS SUSTAINABLE AND SAFE





















ESSENTIAL INDICATORS:

1. Percentage of R&D and capital expenditure (capex) investments in specific technologies to improve the environmental and social impacts of product and processes to total R&D and capex investments made by the entity, respectively:

Particulars	Current Financial Year	Previous Financial Year	Details of improvements in environmental and social impacts
R&D	-	-	NA
Сарех	-	13.11%	Energy Conservation

2. Sustainable sourcing:

Does the entity have procedures in place for sustainable sourcing? (Yes/No)

Cable Business:

Yes, the Company has successfully incorporated a Supplier Framework with the explicit objective of fostering sustainable sourcing practices. This comprehensive framework encompasses the meticulous evaluation and selection of suppliers, primarily based on three fundamental criteria, namely:

- Quality: This criterion pertains to the meticulous assessment of the suppliers' products or services, encompassing factors such as performance, durability, reliability, and compliance with industry standards. By prioritizing quality, the Company aims to ensure that the sourced materials or services meet the highest standards and align with its own commitment to excellence.
- Pricing: The Company diligently considers the financial aspect when assessing potential suppliers. This entails evaluating the overall cost-effectiveness and competitiveness of the proposed pricing structures. By meticulously scrutinizing pricing, the Company strives to strike a balance between obtaining optimal value for its investments while maintaining profitability and cost-efficiency.
- Delivery: Timeliness and reliability of delivery are key factors in the selection process. The Company places great emphasis on suppliers' ability to deliver products or services within agreed-upon timeframes, maintaining consistency and minimizing disruptions to its own operations. By prioritizing efficient and reliable delivery, the Company seeks to uphold its commitment to meet customer demands and operational timelines.



Further, suppliers are evaluated and ranked according to their performance in relation to the aforementioned parameters. Additionally, the Company has established Environmental Requirements for its suppliers, which are communicated to them.

During the supplier registration process, the Company conducts an evaluation to assess their suitability. A Supplier Registration Questionnaire is sent to suppliers to gather information regarding Quality, Environment, Occupational Health & Safety, and compliance with Statutory & Regulatory Requirements.

EPC Business:

Within the framework of the EPC Business Segment, materials are procured using two distinct channels: direct sourcing and sourcing through contractors. Throughout the sourcing process, careful attention is given to the following factors:

- Standards & Specifications: The procurement process adheres to established benchmarks, such as BIS certifications, which serve as quality and compliance standards for the materials being sourced.
- Contractor Selection: A comprehensive criterion is employed to select & empanel contractors.
 This criterion encompasses a range of parameters which includes evaluation of various technocommercial as well as financial parameters enabling the ranking of contractors and facilitating informed decisions regarding sourcing preferences.
- Ongoing Contractor Monitoring: Regular and periodic evaluations are conducted to monitor
 the performance of contractors on the basis of performance, quality consciousness, target
 achievement & other parameters. This monitoring process ensures that contractors consistently
 meet the required standards and maintain the expected level of quality and efficiency.

By incorporating these considerations into the sourcing procedures under the EPC Business Segment, the organization ensures that materials are procured in accordance with predefined standards and specifications while maintaining a robust system for contractor evaluation and monitoring.

If yes, what percentage of inputs were sourced sustainably?

100%

3. Processes in place to reclaim products for reuse, recycle and safe disposal of products at the end of life:

Describe the processes in place to safely reclaim your products for reusing, recycling and disposing at the end of life, for (a) Plastics (including packaging) (b) E-waste (c) Hazardous waste and (d) other waste.

the Cable Business:

The Company ensures that the cables supplied to customers possess a minimum lifespan of 25-30 years. To ensure transparency and proper handling of end-of-life treatment, customers are provided with a comprehensive Material Safety Data Sheet (MSDS) that contains detailed information on the appropriate procedures for disposal or treatment.

Given that the cables are predominantly utilized by industrial entities, the responsibility for the effective management of end-of-life treatment lies with the customers themselves. This entails adhering to the guidelines specified in the MSDS and complying with the relevant laws and regulations in force during that period.

Regarding waste generated within the Company, stringent measures are implemented to ensure compliance with environmental laws and consent conditions. Specific waste categories are handled as follows:

- Plastic Waste: The Company responsibly sells plastic waste to authorized recyclers, thereby promoting sustainable waste management practices.
- **E-Waste:** In line with regulatory requirements, the Company sells electronic waste exclusively to authorized recyclers, ensuring proper recycling and disposal.
- Acid Batteries: The Company follows a buy-back policy with Original Equipment Manufacturers (OEMs) to ensure the safe and environmentally sound disposal of acid batteries.
- Hazardous Waste: All hazardous waste generated is meticulously disposed of through authorized recyclers, adhering to strict guidelines and safety protocols.
- Other Non-Hazardous Waste: The Company adopts a responsible approach by selling nonhazardous waste to trusted vendors who can appropriately handle and utilize the materials.



EPC Business:

Within the EPC Business Segment, two primary waste streams are generated: Construction & Demolition waste and Metallic Scrap waste. These waste materials are effectively managed through well-defined procedures. Construction & Demolition waste is reused wherever possible during ongoing operations, minimizing waste generation and promoting resource efficiency.

Metallic Scrap waste, on the other hand, is sold exclusively to authorized vendors who possess the necessary expertise and infrastructure for proper recycling, disposal and utilization of these materials. By adopting such practices, the Company aims to reduce environmental impacts and contribute to sustainable waste management practices within the EPC Business Segment.

4. Extended Producer Responsibility (EPR) plan:

Whether Extended Producer Responsibility (EPR) is applicable to the Extended Producer Responsibility (EPR) is entity's activities (Yes / No). If yes, whether the waste collection plan is in applicable and the Company has obtained line with the Extended Producer Responsibility (EPR) plan submitted to EPR registration under Importer category. Pollution Control Boards? If not, provide steps taken to address the same.

PRINCIPLE 3: BUSINESSES SHOULD RESPECT AND PROMOTE THE WELL-BEING OF ALL EMPLOYEES, INCLUDING THOSE IN THEIR VALUE CHAINS

















ESSENTIAL INDICATORS:

(A) Details of measures for the well-being of employees:

Category		% of employees covered by											
	Total (A)	Health insu	Health insurance		surance	Maternity b	enefits	Paternity B	enefits	Day Care fa	acilities		
		Number (B)	% (B/A)	Number (C)	% (C/A)	Number (D)	% (D/A)	Number (E)	% (E/A)	Number (F)	% (F/A)		
Permanent em	Permanent employees												
Male	336	336	100%	336	100%	0	0%	0	0%	0	0%		
Female	5	5	100%	5	100%	5	100%	0	0%	0	0%		
Total	341	341	100%	341	100%	5	1%	0	0%	0	0%		
Other than Per	manent e	mployees											
Male	1433	0	0%	1433	100%	0	0%	0	0%	0	0%		
Female	23	0	0%	23	100%	23	100%	0	0%	0	0%		
Total	1456	0	0%	1456	100%	23	2%	0	0%	0	0%		



(B) Details of measures for the well-being of workers:

Category					% of emp	oloyees cove	red by						
	Total (A)	Health insurance		Accident ins	surance	Maternity b	enefits	Paternity B	enefits	Day Care facilities			
		Number (B)	% (B/A)	Number (C)	% (C/A)	Number (D)	% (D/A)	Number (E)	% (E/A)	Number (F)	% (F/A)		
Permanent wo	Permanent workers												
Male	104	104	100%	104	100%	0	0%	0	0%	0	0%		
Female	0	0	0%	0	0%	0	0%	0	0%	0	0%		
Total	104	104	100%	104	100%	0	0%	0	0%	0	0%		
Other than Per	rmanent w	orkers											
Male	147	147	100%	147	100%	0	0%	0	0%	0	0%		
Female	0	0	0%	0	0%	0	0%	0	0%	0	0%		
Total	147	147	100%	147	100%	0	0%	0	0%	0	0%		

2. Details of retirement benefits, for Current Financial Year and Previous Financial Year:

Benefits	(Cur	FY 2022-23 (Current Financial Year)		FY 2021-22 (Previous Financial Year)		
	No. of employees covered as a % of total employees	No. of workers covered as a % of total workers	deposited with the	No. of employees covered as a % of total employees	No. of workers covered as a % of total workers	Deducted and deposited with the authority (Y/N/N.A.)
PF	100%	100%	Yes	100%	100%	Yes
Gratuity	100%	100%	Yes	100%	100%	Yes
ESI	79%	NA	73%	NA	Yes	
Others - Mediclaim	The Compa	ny has Workm	en Compensatio	n Policy in pla	ce of ESI for a	II the Workers

3. Accessibility of workplaces:

Are the premises / offices of the entity accessible to differently abled employees and workers, as per the requirements of the Rights of Persons with Disabilities Act, 2016? If not, whether any steps are being taken by the entity in this regard.

Yes, the premises and offices of the Company are designed to be accessible to employees and workers with disabilities.

Given that there is presently only one differently abled employee, meticulous attention has been given to providing suitable facilities both within the factory premises and in the Company's township where the employee resides. These accommodations are implemented to ensure that the employee can navigate and perform their duties comfortably and efficiently, in line with their unique requirements and abilities.

4. Equal Opportunity Policy:

Does the entity have an equal opportunity policy as per the Rights of Persons with Disabilities Act, 2016? If so, provide a web-link to the policy.

Yes, the Company has adopted an Equal Opportunity Policy that ensures individuals of all age, religion, race, region, ethnicity, gender, ability, and sexual orientation work collectively in an environment that flourishes on originality.

For more information regarding the Equal Opportunity Policy, please visit the following web link:

https://www.vtlrewa.com/pdf/Non-Discrimination-Diversity-and-Equal-Opportunity-Policy.pdf. This policy document outlines the principles and guidelines that the Company upholds to promote equal opportunities and non-discrimination within the organization.



5. Return to work and Retention rates of permanent employees and workers that took parental leave:

Gender	Permanent er	nployees	Permanent workers		
	Return to work rate	Retention rate	Return to work rate	Retention rate	
Male	NIL	NIL	NIL	NIL	
Female	NIL	NIL	NIL	NIL	
Total	NIL	NIL	NIL	NIL	

6. Is there a mechanism available to receive and redress grievances for the following categories of employees and worker? If yes, give details of the mechanism in brief:

	Yes/No (If yes, then give details of the mechanism in brief)
Permanent Workers	Certainly, the Company has established mechanisms to receive and address grievances in a formal
Other than Permanent Workers	and structured manner, ensuring that employees and workers have an avenue to voice their concerns. The following channels are available for the receipt of grievances:
Permanent Employees	• <u>Suggestion Boxes:</u> These designated boxes allow employees and workers to submit their grievances or suggestions anonymously, ensuring confidentiality and encouraging open communication.
Other than Permanent Employees	Emails: The Company provides an official email address where employees and workers can send their grievances directly to the relevant department or designated personnel responsible for grievance handling.
	• <u>Display Boards:</u> Display boards are strategically placed within the premises, prominently featuring the mobile numbers of designated personnel who are responsible for addressing grievances. This ensures easy access and communication for employees and workers.
	• <u>Site Safety Person's Interactions:</u> The Site Safety Person actively engages in daily interactions with employees and workers, providing them with an opportunity to voice their concerns and grievances related to safety or any other relevant issues.
	 Head of HR Interactions: The Head of HR regularly interacts with employees and workers, creating an open and approachable environment where grievances can be discussed and resolved.
	Once a grievance is received, the Company ensures a responsive approach to address the concern. Grievances are thoroughly examined, and necessary corrective actions are taken promptly.
	This includes conducting investigations, analysing the root causes, and implementing appropriate measures to resolve the issues raised. The Company is committed to fair and effective grievance resolution, ensuring that the concerns of employees and workers are acknowledged, heard, and appropriately addressed.

7. Membership of employees and worker in association(s) or Unions recognised by the entity:

Category	(C	FY 2022-23 Current Financial Year)		FY 2021-22 (Previous Financial Year)				
	Total employees / workers in respective category (A)	No. of employees / workers in respective category, who are part of association(s) or Union (B)	% (B / A)	Total employees / workers in respective category (C)	No. of employees / workers in respective category, who are part of association(s) or Union (D)	% (D / C)		
Total Permanent Employees	341	156	45.7%	348	147	42.2%		
Male	336	154	45.8%	341	144	42.2%		
Female	5	2	40.0%	7	3	42.9%		
Total Permanent Workers	104	104	100.0%	111	111	100.0%		
Male	104	104	100.0%	111	111	100.0%		
Female	0	0	0%	0	0	0%		

The aforementioned details are exclusive to the cable business, as the employees and workers within the EPC business segment are not affiliated with any association or recognized union.



8. Details of training given to employees and workers:

Category	FY	2022-23 (Current Financial Year)			ar)	FY 2021-22 (Previous Financial Year)				
	Total (A)	On Hea	ilth and ety		On Skill upgradation		Total (D) On Health and safety measures		On Skill upgradation	
		No. (B)	% (B / A)	No. (C)	% (C / A)		No. (E)	% (E / D)	No. (F)	% (F / D)
Employees	Employees									
Male	1769	1769	100%	1769	100%	1256	1244	99%	1244	99%
Female	28	28	100%	28	100%	22	22	100%	22	100%
Total	1797	1797	100%	1797	100%	1278	1266	99%	1266	99%
Workers										
Male	251	251	100%	231	92.03%	237	224	94.51%	217	91.56%
Female	0	0	0%	0	0%	0	0	0%	0	0%
Total	251	251	100%	231	92.03%	237	224	94.51%	217	91.56%

9. Details of performance and career development reviews of employees and worker:

Category	FY 2022-23	FY 2022-23 (Current Financial Year)			FY 2021-22 (Previous Financial Year)			
	Total (A)	No. (B)	% (B / A)	Total (C)	No. (D)	% (D / C)		
Employees	Employees							
Male	1769	1725	97.51%	1256	1244	99.04%		
Female	28	26	92.86%	22	20	90.91%		
Total	1797	1751	97.44%	1278	1264	98.90%		
Workers	Workers							
Male	251	231	92.03%	237	231	97.47%		
Female	0	0	0.00%	0	0	0.00%		
Total	251	231	92.03%	237	231	97.47%		

10. Health and safety management system:

SI. No.	Particulars	Response
(a)	· -	Yes, the Company has implemented an occupational health and safety management system. The coverage of the system includes all aspects of the Company's operations, including employee and worker health and safety training, hazard identification and risk assessment, incident reporting and investigation, and ongoing monitoring and improvement. The system is designed to ensure a safe and healthy work environment for all employees and to comply with relevant health and safety regulations and standards.
(b)	_	The Company recognize that identifying work-related hazards and assessing risks is critical for ensuring the safety and well-being of our employees. To achieve this, we employ several processes and procedures, including the following: (a) Work safety analysis, standard operating procedure, and operational control plan are observed to monitor routine activities.
		(b) Non-routine activities are supervised using a seven-type work permit system, which covers various types of hazardous activities, including hot work operations, cold work activities, electrical installation and maintenance, working at heights, confined space entry, and heavy lifting operations.



SI. No.	Particulars	Response
		By following these processes and procedures, we strive to ensure the health and safety of our personnel, equipment, and materials involved in our operations.
		The Company is committed to minimizing the risks associated with non-routine activities, preventing accidents and injuries, and creating a safe and healthy work environment for all the employees and workers.
(c)	Whether you have processes for workers to report the work-related hazards and to remove themselves from such risks. (Y/N)	Yes, the Company has implemented robust mechanisms to enable workers to report work-related hazards and safeguard themselves from such risks. These mechanisms encompass well-defined reporting channels and procedures for employees to promptly communicate hazards, near-misses, and incidents. Moreover, the Company provides comprehensive training and resources to empower workers in identifying and reporting potential hazards effectively.
		Furthermore, the Company has implemented explicit policies and procedures to safeguard workers' rights to refuse unsafe work, without encountering any form of retaliation or reprisal. These measures are in place to uphold the principle of ensuring a secure and healthy work environment for all employees.
(d)	of the entity have access to non-occupational medical and healthcare services?	The Company offers its employees access to medical and healthcare services that are not directly related to occupational illnesses or injuries. These services may comprise health insurance coverage or the ability to obtain medical services through third-party providers.
	(Yes/ No)	The primary objective of these services is to promote the general health and welfare of the employees, both on and off the job.

11. Details of safety related incidents, in the following format:

Safety Incident/Number	Category	FY 2022-23 (Current Financial Year)	FY 2021-22 (Previous Financial Year)
Lost Time Injury Frequency Rate (LTIFR) (per	Employees	0	0
one million-person hours worked)	Workers	86.84	286.94
Total recordable work-related injuries	Employees	0	1
	Workers	25	12
No. of fatalities	Employees	0	0
	Workers	0	0
High consequence work-related injury or ill-	Employees	0	0
health (excluding fatalities)	Workers	0	0

12. Measures to ensure a safe and healthy workplace:

Describe measures taken by safe and healthy work place.

the The Company has implemented robust operational controls to proactively identify and mitigate potential work-related hazards and associated risks. With the utmost commitment to ensuring a safe the entity to ensure a and healthy workplace, the following comprehensive measures have been adopted:

- Daily health and safety briefing exercises: Regular sessions are conducted to disseminate essential information and updates on health and safety practices to all employees. These briefings serve as a vital platform for promoting awareness and reinforcing the importance of maintaining a secure working environment.
- On-the-job safety training through Site Safety Trainings: Employees undergo rigorous training sessions specifically tailored to their respective job roles and work environments. These trainings equip them with the necessary knowledge and skills to identify potential hazards, apply preventive measures, and respond effectively to emergencies.
- Toolbox Trainings: Supplementing the on-the-job safety training, Toolbox Trainings further enhance employee awareness and proficiency in safety practices. These interactive sessions provide practical guidance on using tools, equipment, and machinery safely, thereby minimizing the risk of accidents and injuries.



- Display of proper safety instructions on board and signages: Visual aids, including prominently
 displayed safety instructions, signage, and posters, are strategically placed throughout the
 workplace. These visual cues serve as constant reminders of the importance of adhering to safety
 protocols and guidelines.
- Feedback and suggestions: The Company regularly records feedback and suggestions from employees to continually improve working conditions. This feedback is analysed, and appropriate measures are taken to address any issues raised.
- Engaging in reactive monitoring activities: The Company engages in reactive monitoring activities to identify potential hazards that may have been overlooked during routine inspections. This approach allows the Company to address potential hazards proactively, reducing the likelihood of accidents or injuries

The primary objective of these measures is to bolster the safety and well-being of all employees and diminish the likelihood of work-related accidents or illnesses.

13. Number of Complaints on the following made by employees and workers:

Particulars	FY (2022-23) Current Financial Year			FY (2021-22) Previous Financial Year			
	Filed during the year	resolution at		Filed during the year		Remarks	
Working Conditions	Nil	Nil	NA	Nil	Nil	NA	
Health & Safety	Nil	Nil	NA	Nil	Nil	NA	

The Company takes pride in maintaining a healthy and safe workplace, and is pleased to report that no complaints have been received from employees or workers concerning working conditions or health and safety. This underscores the Company's commitment to providing a positive work environment for all.

14. Assessments for the year:

	% of your plants and offices that were assessed (by entity or statutory authorities or third parties)
Health and safety practices	100%
Working Conditions	100%

15. Corrective Actions:

Provide details of any corrective action taken or underway to address safety-related incidents (if any) and on significant risks / concerns arising from assessments of health & safety practices and working conditions.

This specific section is deemed inapplicable as the assessments conducted on Health & Safety practices and working conditions did not reveal any notable risks or concerns.

Through proactive measures and continuous improvement initiatives, the Company strives to maintain a safe working environment, adhering to industry best practices and relevant regulatory requirements. Our commitment to the health and safety of our workforce remains unwavering, and we will promptly address any emerging issues to further enhance our practices and working conditions.



PRINCIPLE 4: BUSINESSES SHOULD RESPECT THE INTERESTS OF AND BE RESPONSIVE TO ALL ITS STAKEHOLDERS













ESSENTIAL INDICATORS:

1. Identification of stakeholders group:

Describe the processes for identifying key stakeholder groups of the entity

The Company has developed a stakeholder engagement framework to improve the process of identifying stakeholders. This framework is intended to increase the effectiveness of engagement with stakeholders, which is essential for maintaining the Company's reputation, building trust, and creating value for all stakeholders.

The stakeholder engagement framework consists of two dimensions, which are crucial in identifying stakeholders. The first dimension relates to the stakeholder's interests, while the second dimension is concerned with the stakeholder's level of influence. By considering both of these dimensions, the organization can identify stakeholders and determine the appropriate modes and levels of engagement required for each stakeholder group.

In addition to these dimensions, the Company also takes into account several criteria when identifying stakeholder groups. These include:

- (a) The stakeholders' level of dependency on the organization,
- (b) The level of responsibility they have in relation to the organization,
- (c) The amount of attention they receive from the organization, and
- (d) Their level of influence over the organization.

By using this stakeholder engagement framework and considering these criteria, the Company can better identify the stakeholders who are most crucial to its success and develop engagement strategies that align with their needs and interests. This approach is critical for maintaining positive relationships with stakeholders and achieving the organization's strategic objectives.

2. List stakeholder groups identified as key for your entity and the frequency of engagement with each stakeholder group:

Stakeholder Group	Whether identified as Vulnerable & Marginalized Group (Yes/ No)		Frequency of engagement (Annually/ Half yearly/ Quarterly / others – please specify)	Purpose and scope of engagement including key topics and concerns raised during such engagement
Shareholders	No	 Annual General Meeting, Shareholder meets, Email, Stock Exchange (SE) intimations, Annual report, quarterly results, media releases and Company's website 	Quarterly, Half yearly and annually	Share price appreciation, dividends, profitability and financial stability, robust ESG practices, risks, growth prospects.
Employees & Workers	No	EmailsTeam EngagementEngagement through Training ProgramsNotice Board	Periodically	Hearing of all employee concerns Conducting meetings People voice meeting Suggestion Schemes Conducting enquiries



Stakeholder Group	Whether identified as Vulnerable & Marginalized Group (Yes/ No)	Channels of communication (Email, SMS, Newspaper, Pamphlets, Advertisement, Community Meetings, Notice Board, Website), Other	Frequency of engagement (Annually/ Half yearly/ Quarterly / others – please specify)	Purpose and scope of engagement including key topics and concerns raised during such engagement
Customers	No	EmailsRegular MeetsPersonal Visits / InterviewsSatisfaction Surveys	Regular	Queries/suggestions/assurance/ complaints etc. Understating the customers' requirements
Suppliers	No	EmailsSupplier Meetings	Regular	Queries/suggestions/ assurance/ complaints etc. Raising our concerns with suppliers
Government and Regulators	No	Reporting / FilingsSubmissions/ ApplicationsIndustry forum meets	On periodical basis as provided under relevant legislations	In relation to Compliances with applicable laws, Industry concerns, changes in regulatory frameworks, skill and capacity building, employment.
Community	No	Periodical Meets Personal Visits	Periodically	Under CSR projects covering Community development, livelihood support, disaster relief, Animal welfare, Sanitation etc
Board of Directors	No	Emails Regular meetings	Quarterly and on any event/need basis	Company's business operations, planning, strategies etc.
Contractors	No	EmailsNeed based meetingsPeriodical Reports	Periodically	Contractual Agreements, Performance evaluation, Fair and timely payment, Quality and performance.
Industry & Trade Associations	No	EmailsRegular meetingsPeriodical Reports	Periodically	Networking opportunities and industry specific updates
Trade Unions	No	Emails Need based meetings	Requirement basis	Collective Bargaining, Worker welfare, Change in Employment practices, Labour relations
Subsidiaries	No	Emails Need based meetings Periodical Reports	Quarterly and need basis	Discussions on major Investment/ expansion plans', Sharing of performance Data, facilitate decision making on major topics.
Professional & Consultants	No	EmailsNeed based meetingsPeriodical Reports	Quarterly and need basis	Compliance to legal requirements, advice on business, legal, tax and environment etc. related issues.
Bankers	No	Periodical MeetingsPeriodical ReportsEmails	Requirement basis	Understand the banking compliance Maintaining rapport with our bankers Banking/Credit facilities.
Waste Collection Agents	No	EmailsNeed based meetings	Requirement basis	Compliance to legal requirements, to carry out sound management of the waste generated by the Company.



PRINCIPLE 5: BUSINESSES SHOULD RESPECT AND PROMOTE HUMAN RIGHTS







ESSENTIAL INDICATORS:

 Employees and workers who have been provided training on human rights issues and policy(ies) of the entity, in the following format:

Category	FY 2022	-23 (Current Financi	al Year)	FY 2021-22 (Previous Financial Year)			
	Total (A)	No. of employees / workers covered (B)	% (B / A)	Total (C)	No. of employees / workers covered (D)	% (D / C)	
Employees							
Permanent	341	341	100%	348	348	100%	
Other than permanent	1456	1456	100%	930	930	100%	
Total Employees	1797	1797	100%	1278	1278	100%	
Workers							
Permanent	104	104	100%	111	111	100%	
Other than permanent	147	147	100%	126	126	100%	
Total Workers	251	251	100%	237	237	100%	

2. Details of minimum wages paid to employees and workers, in the following format:

Category	FY 2022-23 (Current Financial Year)				ar)	FY 2021-22 (Previous Financial Year)				
	Total (A)		Minimum ige		than m Wage	Total (D)		Minimum age		than m Wage
		No. (B)	% (B / A)	No. (C)	% (C / A)		No. (E)	% (E / D)	No. (F)	% (F / D)
Employees										
Permanent	341	0	0%	341	100%	348	0	0%	348	100%
Male	336	0	0%	336	100%	341	0	0%	341	100%
Female	5	0	0%	5	100%	7	0	0%	7	100%
Other than Permanent	1456	0	0%	1456	100%	930	0	0%	930	100%
Male	1433	0	0%	1433	100%	915	0	0%	915	100%
Female	23	0	0%	23	100%	15	0	0%	15	100%
Workers										
Permanent	104	0	0%	104	100%	111	0	0%	111	100%
Male	104	0	0%	104	100%	111	0	0%	111	100%
Female	0	0	0%	0	0%	0	0	0%	0	0%
Other than Permanent	147	0	0%	147	100%	126	2	2%	124	98%
Male	147	0	0%	147	100%	126	2	2%	124	98%
Female	0	0	0%	0	0%	0	0	0%	0	0%

The Company provides fair and competitive compensation to all employees and workers, as part of our responsibility and ethical practices. We believe that a fair wage is crucial for the well-being and dignity of our workforce, and we aim to pay above the minimum wage in all our operations. We acknowledge that offering fair compensation is not only the right thing to do but also critical to attracting and retaining a skilled and motivated workforce.



We regularly evaluate our compensation policies and practices to ensure that they align with our commitment to providing fair and competitive wages to all employees and workers. We are proud to have a valued and respected workforce, and we remain committed to upholding our promise of fair and equitable compensation.

3. Details of remuneration/salary/wages, in the following format:

Category	Male		Female	
	Number	Median remuneration/ salary/ wages of respective category	Number	Median remuneration/ salary/ wages of respective category
Board of Directors (BOD)	8	1112500	2	747500
Key Managerial Personnel (KMP)	3	7094178	0	0
Employees other than BOD and KMP	333	684804	5	587592
Workers	251	357045	0	0

4. Focal point for addressing human rights:

Do you have a focal point (Individual/ Committee) responsible for addressing human rights impacts or issues caused or contributed to by the business? (Yes/No)

Yes, the Cable Business Segment of the Company has designated the Head of Human Resources as the focal point responsible for addressing any human rights impacts or issues that may arise as a result of the business's operations.

Additionally, within the EPC Business Segment, the Project Monitoring Committee serves as the designated focal point for addressing human rights issues.

5. Internal mechanisms in place to redress grievances related to human rights issues:

Describe the internal mechanisms in place to redress grievances related to human rights issues.

The Company has implemented an internal grievance redressal mechanism that incorporates a well-defined Code of Discipline. Within this framework, individuals have the opportunity to lodge complaints directly with the Project Monitoring Committee or the Head of Human Resources, should any violations occur.

Upon receiving a complaint, the designated focal point, in collaboration with the Human Resources department, initiates a thorough investigation into the matter. Prompt and appropriate remedial actions are then taken to address the situation effectively.

Furthermore, the Company maintains open and transparent channels of communication with its stakeholders, including local communities, civil society organizations, and relevant government agencies. This proactive approach ensures that any grievances related to human rights are promptly and efficiently addressed, fostering a harmonious and responsible relationship with all stakeholders involved.

6. Number of Complaints on the following made by employees and workers:

Category	FY 2022	FY 2022-23 (Current Financial Year)			FY 2021-22 (Previous Financial Year)			
	Filed during the year	Pending resolution at the end of year	Remarks	Filed during the year	Pending resolution at the end of year	Remarks		
Sexual Harassment	NIL	NIL	None	NIL	NIL	None		
Discrimination at workplace	NIL	NIL	None	NIL	NIL	None		
Child Labour	NIL	NIL	None	NIL	NIL	None		
Forced Labour/Involuntary Labour	NIL	NIL	None	NIL	NIL	None		
Wages	NIL	NIL	None	NIL	NIL	None		
Other human rights related issues	NIL	NIL	None	NIL	NIL	None		



7. Prevention of discrimination and harassment cases:

Mechanisms to prevent adverse consequences to the complainant in discrimination and harassment cases

The Company is firmly committed to maintaining a workplace environment that is free from all forms of harassment, including sexual harassment. To ensure compliance with this commitment, the Company maintains a strict Code of Conduct for Sites and Project Operations, which requires the reporting of all harassment concerns and ensures prompt resolution of any complaints received.

Moreover, the Company has established internal committees across various locations to investigate allegations of sexual harassment and recommend appropriate action, as necessary. Additionally, regular awareness and training sessions are conducted to ensure that employees are fully aware of the nuances of sexual harassment and the relevant redressal mechanisms.

8. Human rights requirements forming part of your business agreements and contracts:

Do human rights requirements form part of your business agreements and contracts? (Yes/No)

Yes, the Company diligently ensures the inclusion of specific human rights requirements within its business contracts. These requirements encompass the following:

- 1. Sellers, vendors, and suppliers are obligated to provide an Anti-Corruption Undertaking.
- 2. Suppliers are required to abstain from employing child labour in any of their manufacturing or general activities conducted within the factory premises.
- 3. Suppliers are expected to diligently comprehend and faithfully adhere to safety and environmental protocols.

In addition to the aforementioned clauses, other contextual and necessity-based requirements are also incorporated into the business contracts.

9. Assessments for the year:

Category	% of your plants and offices that were assessed (by entity or statutory authorities or third parties)
Child labour	100 %
Forced/involuntary labour	100 %
Sexual harassment	100 %
Discrimination at workplace	100 %
Wages	100 %

10. Corrective Actions to address significant risks / concerns arising from the assessments:

Provide details of any corrective actions taken or underway to address significant risks / concerns arising from the assessments at Question 9 above.

The Company's self-assessment and customer diligence did not reveal any noteworthy risks or concerns. The organization is committed to upholding human rights and has implemented a comprehensive framework to address significant risks and concerns associated with forced labour, child labour, sexual harassment, discrimination, and wages. This framework includes periodic evaluations to detect any potential violations and regular employee training to foster awareness and prevent such occurrences.

In the event of any violations being discovered, the Company takes swift and effective corrective action, which may involve suspending work, ending contracts, or pursuing legal action as appropriate. Furthermore, the Company continually assesses and improves its policies and procedures to ensure that human rights are upheld throughout all its operations.



PRINCIPLE 6: BUSINESSES SHOULD RESPECT AND MAKE EFFORTS TO PROTECT AND RESTORE THE ENVIRONMENT





















ESSENTIAL INDICATORS:

1. Details of total energy consumption (in Joules or multiples) and energy intensity, in the following format:

Parameter	FY 2022-23 (Current Financial Year)	FY 2021-22 (Previous Year)
Total electricity consumption (A)	46310 GJ	28156 GJ
Total fuel consumption (B)	1838 GJ	298 GJ
Energy consumption through other sources (C)*	10387 GJ	10190 GJ
Total energy consumption (A+B+C)	58535 GJ	38644 GJ
Energy intensity per rupee of turnover (Total energy consumption/turnover in rupees)	7.7 GJ	7 GJ

Note: Indicate if any independent assessment/ evaluation/assurance has been carried out by an external agency? (Y/N) If yes, name of the external agency.

During the FY 2022-2023, The Company's total energy consumption saw an increase of 19891 GJ (51.5%) and an increase of 38% in total sales.

2. Designated Consumers (DCs) under the Performance, Achieve and Trade (PAT) Scheme of the Government of India:

This particular section is not applicable, as the Company has not been identified as designated consumer under Performance, Achieve and Trade (PAT) Scheme of the Government of India.

3. Provide details of the following disclosures related to water, in the following format:

Parameter	FY 2022-2023	FY 2021-2022
Water withdrawal by source (in kilolitres)		
(i) Surface water	Nil	Nil
(ii) Groundwater	131192	137912
(iii) Third party water	Nil	Nil
(iv) Seawater / desalinated water	Nil	Nil
(v) Others	Nil	Nil
Total volume of water withdrawal (in kilolitres) (i + ii + iii + iv + v)	131192	137912
Total volume of water consumption (in kilolitres)	131192	137912
Water intensity per rupee of turnover (Water consumed / turnover)	20.7 KL/Million Rs.	25.0 KL/Million Rs.
Water intensity (optional) – the relevant metric may be selected by the entity	-	-

Note: Indicate if any independent assessment/ evaluation/assurance has been carried out by an external agency? (Y/N) If yes, name of the external agency. The Company has not conducted any independent assessment, evaluation or assurance by an external agency.

4. Mechanism for Zero Liquid Discharge:

Has the entity implemented a mechanism for Zero Liquid Discharge? If yes, provide details of its coverage and implementation.

The Company has implemented a Zero Liquid Discharge (ZLD) system at its manufacturing plant located in Rewa, which has been operational since 1999. This mechanism ensures that no liquid waste is discharged from the facility.

Water is primarily used for cooling purposes in the plant's operations and is circulated within a closed loop, without any release of industrial effluent into the environment.

Additionally, the domestic wastewater generated within the facility is treated in a Sewage Treatment Plant (STP), and the resulting treated water is then employed for horticultural purposes within the Company premises. This ensures a sustainable and environmentally conscious approach to water management within the organization.





5. Please provide details of air emissions (other than GHG emissions) by the entity, in the following format:

The Company's cable business segment do not utilize any stacks that release air emissions.

Further, we would like to address an important matter regarding the emissions generated by our Engineering, Procurement, and Construction (EPC) business segment, during the reporting period, our EPC business faced significant challenges in measuring and documenting emissions due to the inherent complexities associated with its activities. Consequently, we regretfully acknowledge our inability to include any specific figures or data for this period within the report.

We are fully aware of the significance of environmental stewardship and the importance of transparent reporting. As such, we are actively taking steps to address this issue and enhance our emissions measurement system.

Currently, we are in the process of establishing a robust and reliable system that will enable us to accurately measure and document emissions for future financial years. We are committed to implementing comprehensive methodologies and leveraging advanced tools and technologies to ensure accurate reporting in the future.

Parameter	Please specify unit	FY 2022-2023	FY 2021-2022
NOx	-	Nil	Nil
SOx	-	Nil	Nil
Particulate matter (PM)	-	Nil	Nil
Persistent organic pollutants (POP)	-	Nil	Nil
Volatile organic compounds (VOC)	-	Nil	Nil
Hazardous air pollutants (HAP)	-	Nil	Nil
Others – please specify	-	Nil	Nil

Note: Indicate if any independent assessment/ evaluation/assurance has been carried out by an external agency? (Y/N) If yes, name of the external agency.

The Company has not conducted any independent assessment, evaluation or assurance by an external agency. Nevertheless, the Company monitors ambient air quality on a quarterly basis through a National Accreditation Board for Testing and Calibration Laboratories (NABL) accredited agency.

6. Provide details of greenhouse gas emissions (Scope 1 and Scope 2 emissions) & its intensity, in the following format:

Parameter	Unit	FY 2022-2023	FY 2021-2022
Total Scope 1 emissions (Break-up of the GHG into CO2, CH4, N2O, HFCs, PFCs, SF6, NF3, if available)	Metric tonnes of CO2 equivalent	128	21
Total Scope 2 emissions (Break-up of the GHG into CO2, CH4, N2O, HFCs, PFCs, SF6, NF3, if available)	Metric tonnes of CO2 equivalent	13387	9054
Total Scope 1 and Scope 2 emissions per rupee of turnover	Metric tonnes of CO2 equivalent	1.77 MT/Million Rs	1.64 MT/Million Rs
Total Scope 1 and Scope 2 emission intensity (optional) – the relevant metric may be selected by the entity	Metric tonnes of CO2 equivalent	-	-

Note: Indicate if any independent assessment/ evaluation/assurance has been carried out by an external agency? (Y/N) If yes, name of the external agency.

The Company has not conducted any independent assessment, evaluation or assurance by an external agency. Nevertheless, the Company does perform quarterly monitoring of ambient air quality through an agency accredited by the National Accreditation Board for Testing and Calibration Laboratories (NABL).

7. Project related to reducing Green House Gas emission:

Does the entity have any project						
related	to	reducing	G	ireen		
House	Gas	emission?	lf	Yes,		
then pr	ovide	details.				

The Company has implemented a rooftop solar power plant with a capacity of 2 MW, which has significantly aided in reducing its carbon footprint.

Through the utilization of solar power, the Company has succeeded in curbing its CO2 emissions by 2406 MT in the fiscal year 2021-22 and by 2452 MT in the fiscal year 2022-23.



8. Provide details related to waste management by the entity, in the following format:

Parameter	FY 2022-2023	FY 2021-2022		
Total Waste generated (in metric tonnes)				
Plastic waste (A)	445 MT	310 MT		
E-waste (B)	Nil	Nil		
Bio-medical waste (C)	Nil	Nil		
Construction and demolition waste (D)	Nil	Nil		
Battery waste (E)	Nil	5.41 MT		
Radioactive waste (F)	Nil	Nil		
Other Hazardous waste. Please specify, if any. (G)	4.8 MT	4.91 MT		
Other Non-hazardous waste generated (H). Please specify, if any. (Break-up by composition i.e. by materials relevant to the sector)	608 MT	615 MT		
Total (A+ B + C + D + E + F + G + H)	1057.8 MT	935.32 MT		
For each category of waste generated, total waste recovered thro (in metric tonnes)	ugh recycling, re-using or	other recovery operations		
(i) Recycled	The plastic and other hazardous waste produced by the Company is vendored to a registered recycler, while other non-hazardous waste is similarly sold for recycling, wherever feasible.			
(ii) Re-used				
(iii) Other recovery operations				
Total				
For each category of waste generated, total waste disposed by n	ature of disposal method (i	n metric tonnes)		
Category of waste	The Company's waste management system			
(i) Incineration		waste disposal methods.		
(ii) Landfilling	Nonetheless, the Company is not executing any disposal methods as specified.			
(iii) Other disposal operations				
Total				

Note: Indicate if any independent assessment/ evaluation/assurance has been carried out by an external agency? (Y/N) If yes, name of the external agency.

The Company has not conducted any independent assessment, evaluation or assurance by an external agency.

9. Waste management practices adopted in the establishment:

Briefly describe the waste management practices adopted in your establishments. Describe the strategy adopted by your company to reduce usage of hazardous and toxic chemicals in your products and processes and the practices adopted to manage such wastes.

describe the The Company has implemented a suite of waste management practices to curtail waste generation management and ensure that all waste is handled in an ecologically responsible manner.

Cable Business:

The storage, collection, and disposal of hazardous waste adheres to consent conditions. The hazardous waste generated is disposed of by vending it to Authorised Recyclers approved by the Central Pollution Control Board (CPCB). Similarly, solid waste is also disposed of in compliance with Consent Conditions.

Although the manufacturing process of cables employs non-hazardous materials, certain waste material is categorized as hazardous due to the recycling process involved.

EPC Business:

This Business Segment places significant emphasis on the proper segregation of waste materials.

Following meticulous sorting, two primary approaches are taken: firstly, where possible, segregated waste materials are reused internally to minimize waste production and encourage efficient resource usage.

Secondly, any waste that cannot be reused in-house is vended to approved vendors who have the competence to responsibly handle and manage such materials. These practices exemplify the Company's commitment to sustainable waste management and play a part in reducing the environmental impact of our operations.



10. If the entity has operations/offices in/around ecologically sensitive areas (such as national parks, wildlife sanctuaries, biosphere reserves, wetlands, biodiversity hotspots, forests, coastal regulation zones etc.) where environmental approvals / clearances are required, please specify details in the following format:

	Location of operations/offices		Whether the conditions of environmental approval / clearance are being complied with? (Y/N) If no, the reasons thereof and corrective action taken, if any.				
The	The Company does not have any offices or operational sites in the vicinity of any ecologically sensitive area.						

11. Details of environmental impact assessments of projects undertaken by the entity based on applicable laws, in the current financial year:

The aforementioned section is not relevant to the Company. Nevertheless, the Company carries out an Aspect Impact Analysis of all its manufacturing processes as required by ISO 14001.

12. Is the entity compliant with the applicable environmental law/ regulations/ guidelines in India; such as the Water (Prevention and Control of Pollution) Act, Air (Prevention and Control of Pollution) Act, Environment protection act and rules thereunder (Y/N). If not, provide details of all such non-compliances, in the following format

Yes, the Company is fully compliant with all the applicable environmental laws/regulations/quidelines in India including but not limited to Water (Prevention and Control of Pollution) Act, Air (Prevention and Control of Pollution) Act, Environment protection act and rules.

PRINCIPLE 7: BUSINESSES, WHEN ENGAGING IN INFLUENCING PUBLIC AND REGULATORY POLICY, SHOULD DO SO IN A MANNER THAT IS RESPONSIBLE AND TRANSPARENT



















ESSENTIAL INDICATORS:

(A) Affiliations with trade and industry chambers/ associations:

Number of affiliations with trade and industry chambers/ associations.	
The Company is affiliated with five (5) trade and industry chambers/associations.	

(B) List the top 10 trade and industry chambers/ associations (determined based on the total members of such body) the entity is a member of/affiliated to:

SI. No.	Name of the trade and industry chambers/ associations	Reach of trade and industry chambers/ associations (State/National)
1.	Indian Electrical and Electronics Manufacturers Association (IEEMA)	National
2.	Engineering Export Promotion Council of India (EEPC)	National
3.	Telecom Equipment and Services Export Promotion Council (TEPC)	National
4.	Federation of Indian Export Organisations (FIEO)	National
5.	Bombay Chamber of Commerce & Industry (BCCI)	State

Provide details of corrective action taken or underway on any issues related to anticompetitive conduct by the entity, based on adverse orders from regulatory authorities:

Name of authority	Brief of the case	Corrective action taken		
-	-	-		

The Company has not engaged in any anti-competitive conduct.



PRINCIPLE 8: BUSINESSES SHOULD PROMOTE INCLUSIVE GROWTH AND EQUITABLE DEVELOPMENT































The Company places significant emphasis on its Social Policy, which encompasses a range of objectives including animal welfare, the establishment of environmentally sustainable social infrastructure, improved health facilities, the eradication of hunger, and the promotion of education pertaining to culture.

Furthermore, the Company actively engages in contributing to the social and economic advancement of the communities in which it operates. This commitment is reflected in the comprehensive Corporate Social Responsibility (CSR) policy, which encompasses the formulation, implementation, monitoring, evaluation, documentation, and reporting of CSR activities undertaken by the Company.

Through its social investments, the Company addresses various needs of the communities residing in the proximity of its facilities and plants. It achieves this by undertaking sustainable initiatives in critical areas such as health, education, animal welfare, infrastructure and community development, as well as responding to natural disasters and pandemics. By undertaking these initiatives, the Company strives to make a positive and lasting impact on the well-being and development of the local communities it serves.

ESSENTIAL INDICATORS:

1. Details of Social Impact Assessments (SIA) of projects undertaken by the entity based on applicable laws, in the current financial year:

Name and brief details of project	SIA Notification No.	notification		Results communicated in public domain (Yes / No)	Relevant Web link	
This section is not applicable to the Company as there were no projects that required SIA to be undertaken under Law.						

2. Provide information on project(s) for which ongoing Rehabilitation and Resettlement (R&R) is being undertaken by your entity, in the following format:

SI.	Name of Project for	State	District	No. of Project Affected	% of PAFs	Amounts paid to PAFs
No.	which R&R is ongoing			Families (PAFs)	covered by R&R	in the FY (In INR)

This section is not applicable to the Company as there were no projects that required Rehabilitation and Resettlement (R&R).

3. Community redressal mechanism:

Describe the mechanisms to receive and redress grievances of the community.

The implementation of an effective Grievance Redressal Mechanism (GRM) is vital in fostering a strong bond with the community and acquiring the essential social license to carry out community-focused endeavours.

To ensure that community members have a platform to voice their concerns, the Company has established a readily accessible and efficient grievance redressal mechanism. Within this framework, local employees regularly engage with the community, actively seeking out grievances and addressing them in a timely manner.

Upon receiving feedback or complaints, the Company undertakes a comprehensive investigation of the matter at hand, leaving no stone unturned. This diligent process enables the Company to gather all relevant information and ascertain the appropriate actions required to rectify the situation. Swift corrective measures are then implemented to effectively resolve the grievances and maintain a harmonious relationship with the community.

By upholding such a responsive and transparent approach, the Company endeavours to foster trust, open communication, and mutual respect with the community, thereby ensuring that their concerns are acknowledged and addressed in a satisfactory manner.



4. Percentage of input material (inputs to total inputs by value) sourced from suppliers:

Category	FY 2022-23 (Current Financial Year)	FY 2021-22 (Previous Financial Year)
Directly sourced from MSMEs/ small producers	35.35%	33.12%
Sourced directly from within the district and neighbouring districts	47.53%	44.23%

PRINCIPLE 9: BUSINESSES SHOULD ENGAGE WITH AND PROVIDE VALUE TO THEIR CONSUMERS IN A RESPONSIBLE MANNER













The Company places great importance on its commitment to responsibly engage with and provide value to its consumers, considering it a fundamental aspect of its business strategy. This approach not only builds trust and loyalty among customers but also contributes to a sustainable future for all stakeholders involved.

As a responsible entity, the Company acknowledges the significance of engaging with and offering value to its consumers in a responsible manner. It strives to ensure that its products and services not only meet the needs of customers but also minimize any potential adverse effects on society and the environment.

In pursuit of this objective, the Company actively seeks to understand the preferences and requirements of its customers. It maintains diverse channels of communication to interact with them, aiming to deliver the best possible experience. Moreover, the Company is committed to providing accurate and transparent information about its products and services. This includes comprehensive details about their safety, quality, and environmental impact.

By adopting this customer-centric approach, the Company aims to foster long-lasting relationships with its customers while upholding its commitment to social and environmental responsibility. Through these efforts, the Company strives to create a positive impact and contribute to a sustainable future for all stakeholders involved.

ESSENTIAL INDICATORS:

1. Consumer Complaints and feedback:

Describe the mechanisms in place to receive and respond to consumer complaints and feedback.

The Company has implemented various channels through which customers can easily communicate their concerns and engage with the Company. To facilitate this, the contact information for all branches and marketing offices of the Company can be found on its website at https://www.vtlrewa.com/contact.html.

In addition to these avenues, the Company has taken the initiative to assign a dedicated accounts manager to key customers. This personalized support ensures that the specific requirements, grievances, and expectations of these customers are effectively addressed.

When a customer complaint is received, it is promptly conveyed to the sales department in Rewa. The details of the complaint are duly recorded in a customer complaint register, enabling a systematic approach to resolution. The Company takes immediate corrective and preventive actions to address the complaint and ensures that the customer is kept informed about the steps taken to resolve the issue.

To gauge the satisfaction levels of its customers, the Company conducts an annual consumer satisfaction survey. This survey allows customers to provide feedback on their experiences, enabling the Company to identify areas for improvement and effectively address any issues raised by its customers.

By establishing these comprehensive mechanisms, the Company strives to maintain open lines of communication with its customers, promptly address their concerns, and continuously enhance its services based on customer feedback.

2. Turnover of products and/ services as a percentage of turnover from all products/service that carry information about:

Category	As a percentage to total turnover
Environmental and social parameters relevant to the product	100%
Safe and responsible usage	100%
Recycling and/or safe disposal	Not applicable



3. Number of consumer complaints in respect of the following:

Category		FY 2022-23 Remarks FY 2021-22 (Previous Financial Year)			Remarks	
	Received during the year	Pending resolution at end of year		Received during the year	Pending resolution at end of year	
Data Privacy						
Advertising						
Cyber Security						
Delivery of essential Services				-22 and 2022-23,		
Restrictive Trade Practices		has not received any complaints within the specified categories.				
Unfair Trade Practices						
Other						

4. Details of instances of product recalls on account of safety issues:

Particulars	Number	Reasons for recall
Voluntary recalls	Nil	Nil
Forced recalls	Nil	Nil

5. Cyber security policy:

Does the entity have a framework/ policy on cyber security and risks related to data privacy? (Yes/No) If available, provide a web-link of the policy.

The Company has implemented a robust Information Security Management Policy that clearly outlines its dedication to upholding the confidentiality, integrity, and availability of information.

Furthermore, the Company has attained ISO 27001 certification for its Information Security Management System, which serves as a testament to its unwavering commitment to maintaining the highest levels of information security. This certification underscores the Company's adherence to globally recognized standards in safeguarding sensitive information.

For detailed information regarding the Information Security Management Policy, please refer to the Policy document, which can be accessed at the following weblink: https://www.vtlrewa.com/ISMS-Policy.pdf.

This document provides comprehensive insights into the Company's practices and procedures for ensuring the security of information assets, reinforcing its commitment to protecting valuable information from unauthorized access, disclosure, alteration, or destruction.

6. Corrective Actions:

Provide details of any corrective actions taken or underway on issues relating to advertising, and delivery of essential services; cyber security and data privacy of customers; re-occurrence of instances of product recalls; penalty / action taken by regulatory authorities on safety of products / services

This particular section is not applicable.



Report on Corporate Governance

Pursuant to Regulation 34(3) read with Para C of Schedule V of the SEBI (Listing Obligations and Disclosure Requirements) Regulations, 2015, the Report on Corporate Governance of Vindhya Telelinks Limited ('the Company") for the year ended March 31, 2023 is set out below:

1. CORPORATE GOVERNANCE PHILOSOPHY

Good Corporate Governance is an integral part of the Company's management and business philosophy. The Company operates within accepted standards of propriety and justice with transparency in all dealings, without compromising on integrity, corporate social responsibility and regulatory compliances concerning business and operations of the Company.

The importance of Corporate Governance lies in its contribution both to business prosperity and to accountability. Corporate Governance envisages commitment of the Company towards the attainment of high levels of transparency, accountability and business prosperity with the ultimate objective of realising long term shareholder value, whilst taking into account the interest of all other stakeholders for wealth creation. The Company will continue its efforts towards raising its standard in Corporate Governance and will also review its systems and procedures constantly in order to keep pace with the changing governance and economic environment.

The Company has complied with the applicable requirements of Corporate Governance and the Disclosures as contained in this Report are in accordance with Regulation 34(3) read with Para C of Schedule V of the SEBI (Listing Obligations and Disclosure Requirements) Regulations, 2015 as amended from time to time. (hereinafter referred to as the "Listing Regulations").

2. BOARD OF DIRECTORS

The Board of Directors of the Company has an optimum combination of Executive and Non-Executive Directors. The present strength of the Board of Directors is Ten (10) including Two Independent Woman Directors. The Company has a regular Non-Executive Chairman who is not related to the Managing Director & CEO of the Company as per definition of the term "relative" defined under the Companies Act, 2013. The number of Independent Directors on the Board is Five (5), which is half of the total number of Directors. The number of Non-Executive Directors is Nine (9), which is more than fifty percent of the total number of Directors, as laid down under Regulation 17 of the Listing Regulations. The composition of the Board of Directors is also in conformity with the provisions of Section 149 of the Companies Act, 2013.

None of the Directors on the Board is a member in more than Ten (10) Board level committees or acts as chairman of more than Five (5) Board level committees across all the public limited companies (listed or unlisted) in which he/she is a Director. The necessary disclosures regarding Committee memberships/chairmanships have been made by the Directors. None of the Independent Directors serves as such on the Board of more than Seven (7) listed companies. Further, the Independent Directors do not serve as Whole-Time Director/ Managing Director on the Board of any listed company. None of the Independent Directors has any material pecuniary relationship or transactions with the Company other than (i) the sitting fees payable and reimbursement of incidental expenses incurred by them for attending the Meeting(s) of Board of Directors and Committee thereof; and (ii) remuneration/ compensation by way of profit related commission or otherwise as permissible for each financial year commencing on or after April 1, 2019 of such sum or sums in such proportion/manner and upto such extent as the Board of Directors shall determine from time to time within the overall maximum limit of 1% (One percent) per annum of Net Profits of the Company for the relevant financial year computed in the manner as laid down in Section 198 and other governing provisions of the Companies Act, 2013 and rules made thereunder. The Non-Executive Independent Directors fulfil the conditions of independence specified in Section 149(6) of the Companies Act, 2013 and Regulation 16(1)(b) of the Listing Regulations and individually have submitted a declaration that they meet the criteria of independence and that they are not aware of any circumstance or situation, which exist or may be reasonably anticipated, that could impair or impact their ability to discharge their duties with an objective independent judgment and without any external influence. In the opinion of Board of Directors, the Independent Directors fulfill the conditions specified in the Companies Act, 2013, Listing Regulations and are independent of the management. No Independent Director of the Company has resigned before the expiry of his/her tenure.

The terms and conditions of appointment of Independent Directors can be accessed on the Company's website through given web link i.e. https://www.vtlrewa.com/Terms-of-Appointment-ID.pdf.

During the financial year ended on March 31, 2023, five (5) Board Meetings were held on May 23, 2022 August 09, 2022, September 24, 2022, November 14, 2022 and February 10, 2023. The maximum time gap between any two consecutive Meetings was not more than the period as stipulated under Section 173(1) of the Companies Act, 2013, Regulation 17(2) of the Listing Regulations and the Secretarial Standard (SS-1) issued by the Institute of Company Secretaries of India.

The following table gives the composition and category of the Directors on the Board, their attendance at the Board Meetings during the year and at the last Annual General Meeting, as also the number of Directorships and Committee Memberships/ Chairmanships held by them in other companies:



Name of the Director	Category		ndance No. of other Directorship(s) and Commi iculars Membership(s)/Chairmanship(s)			
		Board Meetings	Last AGM	Other Directorship(s)	Committee Membership(s)	Committee Chairmanship(s)
Shri Harsh V. Lodha (Chairman)	Non-Executive, Non-Independent	5	Yes	14*	1	1
Shri S.K. Misra	Independent Non-Executive	5	No	1	None	None
Shri D.R. Bansal	Non-Executive, Non-Independent	4	No	3	None	None
Shri Pracheta Majumdar	Non-Executive, Non-Independent	5	No	2**	None	None
Shri Shiv Dayal Kapoor	Independent Non-Executive	5	Yes	3	3	3
Smt. Kiran Aggarwal	Independent Non-Executive	5	No	None	None	None
Shri Dilip Ganesh Karnik	Non-Executive, Non-Independent	5	No	5	3	None
Shri P.S. Dasgupta	Independent Non-Executive	4	No	13	5	3
Smt. Rashmi Dhariwal***	Independent Non-Executive	1	No	9	7	1
Shri Y. S. Lodha (Managing Director & CEO)	Executive	5	Yes	3	None	None
Shri R.C. Tapuriah#	Independent Non-Executive	2	-	-	-	-

- * As per the disclosure given by Shri Harsh V. Lodha, Punjab Produce Holdings Ltd., Baroda Agents & Trading Co. Pvt. Ltd., East India Investment Co. Pvt. Ltd., Gwalior Webbing Co. Pvt. Ltd. and The Punjab Produce & Trading Co. Pvt. Ltd. have filed Form DIR-12 with the Ministry of Corporate Affairs on the basis of an illegal direction from one of the Administrators Pendentelite of the Estate of Priyamvada Devi Birla purportedly acting as a chairman of a meeting of Board of Directors of the abovementioned companies held on October 19, 2020 that Shri Harsh V. Lodha has ceased to be a director in the said companies. The wrongful act has been done without Shri Harsh V. Lodha's knowledge, consent and without proper compliance with the provisions of law which has been legally challenged by him. There has been no valid cessation of Shri Harsh V. Lodha's directorship in the said companies. The legality of such actions is also subject to the decision of Court. Therefore, Shri Harsh V. Lodha has disclosed the same and as and when the matter is decided finally he will act accordingly.
- ** As per the disclosure given by Shri Pracheta Majumdar, East India Investment Co. Pvt. Ltd. has filed Form DIR-12 with the Ministry of Corporate Affairs on the basis of an illegal direction from one of the Administrators Pendentelite of the Estate of Priyamvada Devi Birla purportedly acting as a Chairman of a meeting of Board of Directors of the said company that Shri Pracheta Majumdar has ceased to be a director in the said company. The wrongful act has been done without Shri Pracheta Majumdar's knowledge, consent and without proper compliance with the provisions of law which has been challenged by Shri Harsh Vardhan Lodha in procedings filed before the Hon'ble High Court at Calcutta. There has been no valid cessation of Shri Pracheta Majumdar's directorship in the said company. The legality of such actions is also subject to the decision of Court. Therefore, Shri Pracheta Majumdar has disclosed the same and as and when the matter is decided finally he will act accordingly.
- *** Appointed on November 14, 2022.
- * Deceased on September 14, 2022.

Note(s):

(i) Number of other Directorships held by the Directors, as mentioned above, includes Directorships in Public Limited and Private Limited Companies and are based on the latest declarations received from the Directors. The details of Committee Membership/Chairmanship is in accordance with Regulation 26(1)(b) of the Listing Regulations and reflect the Membership/ Chairmanship of the Audit Committee and the Stakeholders Relationship Committee of all other Indian public limited companies.



- (ii) None of the Non-Executive Directors/Managing Director & CEO holds any Equity Shares of the Company as per the declarations received from them except Shri Dilip Ganesh Karnik who holds 500 Equity Shares of the Company.
- (iii) None of the Directors on the Board has inter-se relationship with other Directors of the Company.
- (iv) Names of other Listed entities where Directors of the Company are Directors and Category of Directorship are given herein:

Name of the Director	No. of other Listed Companies in which the Director is a Director	Names of Listed Entities	Category of Directorship
Shri Harsh V. Lodha (Chairman)	4	 Universal Cables Ltd Birla Cable Ltd. Birla Corporation Ltd. Alfred Herbert (India) Ltd. 	 Non-Executive Chairman Non-Executive Chairman Non-Executive Chairman Non-Executive Non-Independent Director
Shri S. K. Misra	-	-	-
Shri D. R. Bansal	1	Birla Cable Limited	Non-Executive Non-Independent Director
Shri Pracheta Majumdar	-	-	-
Shri Shiv Dayal Kapoor	-	-	-
Smt. Kiran Aggarwal	-	-	-
Shri Dilip Ganesh Karnik	3	 Birla Corporation Ltd. Universal Cables Ltd. ICICI Prudential Life Insurance Company Ltd. 	Non-Executive Non-Independent Director Non-Executive Non-Independent Director Independent Director
Shri P.S. Dasgupta	5	 Ester Industries Ltd. Cummins India Ltd. Maral Overseas Ltd. RSWM Ltd. Timken India Ltd. 	 Independent Director Independent Director Independent Director Independent Director Independent Director
Smt. Rashmi Dhariwal	2	 Devyani International Ltd. Varun Beverages Ltd. 	Independent Director Independent Director
Shri Y. S. Lodha (Managing Director & CEO)	1	Universal Cable Ltd.	Managing Director & CEO

Facilities for the participation of a Director in Board/Committee meetings through video conferencing or other audio visual mode were provided by the Company in accordance with the provisions of the Companies Act, 2013 read with the Companies (Meetings of Board and its Powers) Rules, 2014 and circular/notifications issued thereunder from time to time, and revised Secretarial Standard (SS-1). During the Financial Year 2022-23, all the Board/Committee meeting(s) of the Company were held through video conferencing platform or other audio visual mode.

The notice and detailed agenda alongwith the relevant notes and other material information are circulated to the Directors before the meeting including minimum information as required under Regulation 17(7) read with Schedule-II of the Listing Regulations, to the extent applicable and relevant and in exceptional cases tabled at the meeting with the approval of the Board of Directors. All the Directors have complete and unrestricted access to any information required by them to understand the transactions and take decisions. This enables the Board to discharge its responsibilities effectively and make an informed decision. The compliance report pertaining to all laws applicable to the Company as well as steps taken by the Company to rectify instances of non-compliances, if any, as prepared and compiled by the Company Secretary of the Company is circulated to all the Directors along with the Agenda and is placed/reviewed on quarterly basis in the Board Meeting.

The Board has laid down a Code of Conduct for its Board Members and senior management personnel of the Company and the same has been posted on the website of the Company and can be accessed through given web link i.e. https://www.vtlrewa.com/Code-of-Conduct.pdf. For the year under review, all Board Members and senior management personnel of the Company have affirmed their adherence to the provisions of the said Code.

In accordance with Regulation 36(3) of the Listing Regulations, the information including brief resume and profile of Director retiring by rotation and eligible for re-appointment at the ensuing 40th Annual General Meeting (AGM) are given in the Annexure to the Notice of AGM of the Company.



A skill matrix setting out the core skills/expertise/competencies identified by the Board of Directors as required in the context of Company's business(es) and sector(s) for it to function effectively and those actually available with the Board are stated below:

Iden	tified core skills/expertise/competencies	Shri Harsh V.Lodha	Shri S.K.Misra	Shri D.R.Bansal	Shri Pracheta Majumdar	Shri Shiv Dayal Kapoor	Smt. Kiran Aggarwal	Shri Dilip Ganesh Karnik	Shri P.S. Dasgupta	Smt. Rashmi Dhariwal	Shri Y. S. Lodha
1.	Knowledge and insight of Company's businesses of Cable and Engineering, Procurement and Construction (EPC), strategic plans, policies and culture including those policies which are approved by the Board or any committee of the Board, major risks/threats and potential opportunities and knowledge of the industry segments in which the Company operates.	√		√	√	√					√
2.	Behavioral Skills comprising of, interalia, attributes and competencies to use their knowledge and skills to contribute effectively to the growth of the Company, adequate commitment to the Board and the Company, demonstration of highest level of integrity and maintenance of confidentiality, devotion of sufficient time for effective participation in Board and other meetings, regularity in attending Board and other meetings from time to time.	V	√	√	√	√	√	√	√	V	√
3.	Business strategy and planning, sales and marketing, Corporate Governance, foreign exchange management, administration, strategic thinking and decision making, selecting the leadership team while ensuring that the Company has right strategy in place together with competitiveness and sustainability of its operations.	√		√	√	√		√	√	√	√
4.	Financial and Management skills	√	√	√	√	√	√				√
5.	Technical and professional skills and specialised knowledge with respect to Company's business and operations.	√		√	√	√					√
6.	Knowledge of legal regulations to the extent apply and extend to the Company and its business segments viz. Cable and Engineering, Procurement and Construction, social and Corporate Social Responsibility activities, compliance to environmental laws/regulations and other applicable laws, safety and security of Company's human resources, property, plant & equipment, etc.	√	√	√			√	√	√	√	√

3. AUDIT COMMITTEE

The Audit Committee has been duly re-constituted by the Board of Directors of the Company on September 24, 2022 as per applicable legal and regulatory requirements. The Audit Committee as at March 31, 2023 consists of three Independent Non-Executive Directors and one Non-Executive Director as specified below:

Name of the Member	Designation	Category
Shri Shiv Dayal Kapoor*	Chairman	Independent Non-Executive Director
Shri S.K. Misra	Member	Independent Non-Executive Director
Shri Pracheta Majumdar	Member	Non-Executive Director
Smt. Kiran Aggarwal**	Member	Independent Non-Executive Director

^{*} Appointed as the Chairman on September 24, 2022 due to demise of Shri R.C. Tapuriah, Member (Chairman) on September 14, 2022.

^{**} Appointed as a Member on September 24, 2022.



All the members of the Audit Committee are financially literate and possess expertise in accounting and financial management. The Secretary of the Company acts as the Secretary to the Audit Committee as required by Regulation 18(1)(e) of the Listing Regulations.

The composition, quorum, powers, role and scope of Audit Committee and information being reviewed by the Audit Committee are in accordance with Regulation 18(3) read with Part-C of Schedule-II of the Listing Regulations as well as Section 177 of the Companies Act, 2013. The Terms of Reference of Audit Committee, inter-alia, include the following:

- Oversight of the company's financial reporting process and the disclosure of its financial information to ensure that the financial statement is correct, sufficient and credible;
- (ii) Recommendation for appointment, remuneration and terms of appointment of auditors of the Company;
- (iii) Approval of payment to statutory auditors for any other services rendered by the statutory auditors;
- (iv) Reviewing with the management the Annual Financial Statements and Auditor's Report thereon before submission to the Board for approval, with particular reference to:
 - Matters required to be included in the Director's Responsibility Statement to be included in the Board's report in terms of clause (c) of sub-section 3 of section 134 of the Companies Act, 2013;
 - Changes, if any, in accounting policies and practices and reasons for the same;
 - Major accounting entries involving estimates based on the exercise of judgment by management;
 - Significant adjustments made in the financial statements arising out of audit findings:
 - Compliance with listing and other legal requirements relating to financial statements;
 - Disclosure of any related party transactions; and
 - Modified opinion(s), if any, in the draft audit report.
- (v) Reviewing with the management the quarterly financial statement before submission to the Board for approval;
- (vi) Reviewing with the management the statement of uses / application of funds raised through an issue (Public Issue, Rights Issue, Preferential Issue, etc.), the statement of funds utilized for purposes other than those stated in the offer document / prospectus / notice and the report submitted by the monitoring agency monitoring the utilisation of proceeds of a Public or Rights Issue or preferential issue or qualified institutional placement, and making appropriate recommendations to the Board to take up steps in this matter;
- (vii) Reviewing and monitoring the auditor's independence and performance and effectiveness of audit process;
- (viii) Approval or any subsequent modification of transactions of the Company with related parties;
- (ix) Scrutiny of inter-corporate loans and investments:
- (x) Valuation of undertakings or assets of the Company, wherever it is necessary;
- (xi) Evaluation of internal financial controls and risk management systems;
- (xii) Reviewing with the management performance of statutory and internal auditors, adequacy of the internal control systems;
- (xiii) Reviewing the adequacy of internal audit function, if any, including the structure of the internal audit department, staffing and seniority of the official heading the department, reporting structure coverage and frequency of internal audit;
- (xiv) Discussion with internal auditors of any significant findings and follow up there on;
- (xv) Reviewing the findings of any internal investigations by the internal auditors into matters where there is suspected fraud or irregularity or a failure of internal control systems of a material nature and reporting the matter to the Board;
- (xvi) Discussion with statutory auditors before the audit commences, about the nature and scope of audit as well as post-audit discussion to ascertain any area of concern;
- (xvii)To look into the reasons for substantial defaults in the payment to the depositors, debenture holders, shareholders (in case of non-payment of declared dividends) and creditors;
- (xviii) To review the functioning of the Whistle Blower Mechanism;
- (xix) Approval of appointment of Chief Financial Officer after assessing the qualifications, experience and background, etc. of the candidate;
- (xx) Reviewing the utilization of loans and/ or advances from/investment by the holding company in the subsidiary exceeding rupees 100 crore or 10% of the asset size of the subsidiary, whichever is lower including existing loans / advances / investments;
- (xxi) Consideration and comment on rationale, cost-benefits and impact of schemes involving merger, demerger, amalgamation etc., on the Company and its shareholders; and
- (xxii) Carrying out any other function as is mentioned in the Terms of Reference of the Audit Committee.



Details of Meetings of the Audit Committee held during the year and attendance thereof are given below:

Name of the Member	Meetings held and attendance particulars						
	May 23, 2022	August 09, 2022	September 24, 2022	November 14, 2022	February 10, 2023		
Shri Shiv Dayal Kapoor	Yes	Yes	Yes	Yes	Yes		
Shri S. K. Misra	Yes	Yes	Yes	Yes	Yes		
Shri Pracheta Majumdar	Yes	Yes	Yes	Yes	Yes		
Smt. Kiran Aggarwal	-	-	-	Yes	Yes		
Shri R.C. Tapuriah*	Yes	Yes	-	-	-		

^{*} Deceased on September 14, 2022.

The Meetings of Audit Committee were also attended by the Secretary of the Committee and the necessary quorum was present at all the Meetings. The Statutory Auditors are permanent invitees to the Audit Committee Meetings. The Internal Auditors and Cost Auditors, as needed, are also invitees to the Meetings. The Managing Director & CEO, President, Chief Financial Officer (CFO) and other invited executives also attended the Meetings to answer and clarify the issues raised in the Meetings. The Minutes of the Audit Committee Meeting(s) were noted at the Board Meeting(s).

4. NOMINATION AND REMUNERATION COMMITTEE

The Nomination and Remuneration Committee has been duly re-constituted by the Board of Directors of the Company on September 24, 2022 as per applicable legal and regulatory requirements. The Nomination and Remuneration Committee as at March 31, 2023 consists of two Independent Non-Executive Directors and one Non-Executive Director as specified below:

Name of the Member	Designation	Category
Shri Shiv Dayal Kapoor*	Chairman	Independent Non-Executive Director
Shri D.R. Bansal	Member	Non-Executive Director
Shri Kiran Aggarwal**	Member	Independent Non-Executive Director

^{*} Appointed as the Chairman on September 24, 2022 due to demise of Shri R.C. Tapuriah, Member (Chairman) on September 14, 2022.

The Nomination and Remuneration Committee acts in consonance with the prescribed provisions of Section 178 of the Companies Act, 2013 and Regulation 19(4) read with Part-D of Schedule-II of the Listing Regulations. The Terms of Reference of the Nomination and Remuneration Committee as approved by the Board of Directors are briefly set out below:

- to identify persons who are qualified to become directors and who may be appointed in senior management in accordance with the criteria laid down, recommend to the Board for their appointment and removal;
- (ii) to formulate the criteria for determining qualifications, positive attributes and independence of a director and recommend to the Board a policy, relating to the remuneration for the directors, key managerial personnel and other employees;
- (iii) to formulate criteria for evaluation of Independent Directors and the Board and to carry out evaluation of every director's performance;
- (iv) For every appointment of an independent director, the Nomination and Remuneration Committee shall evaluate the balance of skills, knowledge and experience on the Board and on the basis of such evaluation, prepare a description of the role and capabilities required of an independent director. The person recommended to the Board for appointment as an independent director shall have the capabilities identified in such description. For the purpose of identifying suitable candidates, the Committee may:
 - (a) use the services of an external agencies, if required;
 - (b) consider candidates from a wide range of backgrounds, having due regard to diversity; and
 - (c) consider the time commitments of the candidates.
- (v) whether to extend or continue the term of appointment of the independent director, on the basis of the report of performance evaluation of independent director;
- (vi) to devise a policy on Board diversity; and
- (vii) to recommend to the Board, all remuneration, in whatever form, payable to Senior Management.

^{**} Appointed as a Member on September 24, 2022.



Details of Meetings of the Nomination and Remuneration Committee held during the year and attendance thereof are given below:

Name of the Member	Meetings held and attendance particulars			
	May 19, 2022	August 09, 2022	November 14, 2022	
Shri Shiv Dayal Kapoor	Yes	Yes	Yes	
Shri D.R. Bansal	Yes	Yes	Yes	
Smt. Kiran Aggarwal	-	-	Yes	
Shri R.C. Tapuriah*	Yes	Yes	-	

^{*}Deceased on September 14, 2022.

The Company Secretary of the Company who acts as Secretary of the Committee was present at the Meetings and the necessary quorum was also present at each of the meetings. The Minutes of the Nomination and Remuneration Committee Meeting(s) were noted at the Board Meeting(s).

4.1 Remuneration Policy

The Company's Remuneration Policy, inter-alia, provides a framework for remuneration to the members of the Board of Directors, Key Managerial Personnel (KMPs) and Senior Management Personnel (SMPs). The said Policy earmarks the principles of remuneration to enable the Company to provide a well-balanced and performance related compensation package to KMPs/SMPs, taking into account shareholders' interests, industry practices and relevant corporate regulations in India. The remuneration for the Senior Management including Managing Director and other KMPs mainly consists of salary, allowances, benefits, perquisites and retirement/post-retirement benefits which are fixed components and performance linked incentive/yearly Special Allowance being variable component to select cadre of employees. The overall performance of the individual is a key consideration when determining salary increase and determination of performance linked incentive. The competitive remuneration package for the Managing Director is recommended by the Nomination and Remuneration Committee to the Board for its consideration, based on criteria laid down in the Remuneration Policy. Independent Directors/ Non-Executive Directors are paid remuneration by way of Sitting Fees and reimbursement of expenses for participation in the Meeting(s) of the Board of Directors of the Company or any duly constituted Committee thereof and such other payments/benefits (excluding stock options, if any) including remuneration/ compensation by way of profit related commission or otherwise as permissible for each financial year commencing on or after April 1, 2019 of such sum or sums in such proportion/manner and upto such extent as the Board of Directors shall determine from time to time within the overall maximum limit of 1% (One percent) per annum of Net Profits of the Company for the relevant financial year computed in the manner as laid down in Section 198 and other governing provisions of the Companies Act, 2013 and rules made thereunder. Further, the maximum remuneration payable to any one Managing Director or maximum overall remuneration payable to all Directors including Managing Director shall be within overall limits as defined in the Companies Act, 2013 and rules framed thereunder read with Circulars/Guidelines issued by the Central Government and other authorities from time to time, subject to approvals of shareholders, as and when required. The premium paid by the Company for the Directors and Officers Liability Insurance Policy taken by the Company on behalf of its Directors for indemnifying them against any liability in respect of any negligence, default, misfeasance, breach of duty or breach of trust is not treated as part of the remuneration. The Remuneration Policy of the Company has been posted on the website of the Company and can be accessed through given web link i.e. https://www.vtlrewa.com/Policies/Remuneration.pdf.

4.2 Remuneration of Directors/Managing Director & CEO

The details of remuneration of Non-Executive Directors/Managing Director & CEO for the financial year ended March 31, 2023, are set out below:

(i) Sitting Fees for attending the Meetings of the Board of Directors and /or Committee thereof and remuneration/compensation by way of profit related commission aggregating to ₹ 96.00 lakhs (excluding Goods and Services Tax, if any, thereon) for the financial year 2022-23, to the Non-Executive Directors including Independent Directors of the Company.

The details of Remuneration paid to the Non-Executive Directors/Independent Directors during the year are as under:

(₹ in lakhs)

Name of the Director	Sitting Fees	Remuneration/ Compensation by way of Commission	Total
Shri Harsh V. Lodha	4.05	48.00	52.05
Shri S. K. Misra	6.15	6.00	12.15
Shri D.R. Bansal	3.50	6.00	9.50
Shri Pracheta Majumdar	6.20	6.00	12.20
Shri Shiv Dayal Kapoor	6.80	6.00	12.80





(₹ in lakhs)

Name of the Director	Sitting Fees	Remuneration/ Compensation by way of Commission	Total
Smt. Kiran Aggarwal	5.10	6.00	11.10
Shri Dilip Ganesh Karnik	4.10	6.00	10.10
Shri P.S. Dasgupta	3.10	6.00	9.10
Smt. Rashmi Dhariwal*	0.85	3.00	3.85
Shri R.C. Tapuriah**	2.60	3.00	5.60

Appointed as an Independent Non-Executive Director on November 14, 2022.

(ii) Remuneration to Shri Y. S. Lodha, Managing Director & CEO of the Company is paid in accordance with the applicable provisions of the Companies Act, 2013. Annual increment together with Performance Linked Incentive (PLI)/Special Allowance to the existing remuneration/compensation structure is recommended by the Nomination and Remuneration Committee to the Board in accordance with the terms of appointment as approved by the shareholders for the Managing Director & CEO of the Company. The payment of PLI is made in equated monthly/quarterly/half-yearly or annual installment(s) or as specifically approved at the discretion of the Board.

The details of Remuneration to the Managing Director & CEO for the year are as under:

(₹ in lakhs)

Name	Salary	Perquisites, etc.	Total
Shri Y. S. Lodha	199.05	44.56	243.61

Notes:

- (a) Sitting fees include fees paid for attending Committee Meetings.
- (b) All appointments are non-contractual except that of the Managing Director & CEO which is for Five (5) years with effect from November 4, 2020. The appointment of the Managing Director & CEO is conditional upon and subject to termination by either party (the Company or the Managing Director & CEO) by giving to other party six (6) calendar month's prior notice in writing of such termination or the Company paying six month's remuneration (including allowances and perguisites/ benefits) in lieu of the notice.
- (c) The above remuneration of Managing Director & CEO does not include provision/payment towards incremental liability on account of gratuity and compensated absences since actuarial variation is done for the Company as a whole.
- (d) As per the terms of agreement, for the purpose of gratuity, Company's contribution to superannuation fund and leave encashment benefits, the services of the Managing Director & CEO are considered continuous service with the Company from the date he joined the services of associate/sister concern(s)/group company or this Company in any capacity from time to time.
- (e) The Company does not have any scheme for grant of Stock Options to its Directors, Managing Director & CEO or other employees.
- (f) None of the employees is related to any of the Directors/Managing Director & CEO of the Company.

5. STAKEHOLDERS RELATIONSHIP COMMITTEE

The Stakeholders Relationship Committee has been duly re-constituted by the Board of Directors of the Company on September 24, 2022 as per applicable legal and regulatory requirements. The Stakeholders Relationship Committee as at March 31, 2023 consists of one Independent Non-Executive Director and two Non-Executive Directors as specified below:

Name of the Member	Designation	Category
Shri Shiv Dayal Kapoor*	Chairman	Independent Non-Executive Director
Shri D.R. Bansal	Member	Non-Executive Director
Shri Dilip Ganesh Karnik**	Member	Non-Executive Director

^{*} Appointed as the Chairman on September 24, 2022 due to demise of Shri R.C. Tapuriah, Member (Chairman) on September 14, 2022.

^{**} Deceased on September 14, 2022.

^{**} Appointed as a Member on September 24, 2022.





The Terms of Reference of Stakeholders Relationship Committee as approved by the Board of Directors are briefly set out below:

- To approve issuance of duplicate share certificate(s), issue of fresh certificate(s) on consolidation/sub-division of share Certificate(s) and also for issuance of share Certificate(s) on rematerialisation of equity shares of the Company;
- (ii) To approve or authorise transmission/consolidation/ sub-division/ dematerialisation or rematerialisation of equity shares of the Company;
- (iii) Resolving the grievances of the shareholders including complaints related to transfer/transmission of shares, non-receipt of annual report, non-receipt of declared dividends, issue of new/duplicate certificates, general meetings, etc;
- (iv) Review of measures taken for effective exercise of voting rights by shareholders;
- (v) Review of adherence to the service standards adopted by the Company in respect of various services being rendered by the Registrar and Share Transfer Agents; and
- (vi) Review of the various measures and initiatives taken by the Company for reducing the quantum of unclaimed dividends and ensuring timely receipt of dividend warrants/annual reports/statutory notices by the shareholders of the Company.

Details of Meetings of the Stakeholders Relationship Committee held during the year and attendance thereof are given below:

Name of the Member	Meetings held and attendance particulars
	March 20, 2023
Shri Shiv Dayal Kapoor	Yes
Shri D.R. Bansal	Yes
Shri Dilip Ganesh Karnik	Yes

The Company Secretary of the Company also functions as the Compliance Officer.

The Secretarial Department of the Company and the Registrar and Share Transfer Agents viz. Link Intime India Private Ltd. attend to all grievances of the shareholders received directly or through SEBI, Stock Exchanges, Ministry of Corporate Affairs, Registrar of Companies, etc. The Minutes of the Stakeholders Relationship Committee Meeting is circulated to the Board of Directors for its noting at the Board Meeting.

During the year under review, Four (4) complaints (excluding those correspondences which are not in the nature of complaints) was received from a shareholder/investor directly or through regulatory authorities, which was promptly attended to and resolved to the satisfaction of the complainant. No investor grievances remained unattended/pending for more than thirty (30) days as on March 31, 2023 except disputed cases and sub-judice matters, which would be resolved on final disposal of the cases by the judicial and other authorities. No request for share transfer was pending for approval as on March 31, 2023.

6. CORPORATE SOCIAL RESPONSIBILITY COMMITTEE

The Corporate Social Responsibility Committee has been constituted by the Board of Directors of the Company in compliance to the provisions of Section 135 of the Companies Act, 2013 read together with the Companies (Corporate Social Responsibility Policy) Rules, 2014. The Corporate Social Responsibility Committee as at March 31, 2023 consists of two Independent Non-Executive Directors and one Non-Executive Director as specified below:

Name of the Member	Designation	Category
Shri Harsh V. Lodha	Chairman	Non-Executive Director
Shri S. K. Misra	Member	Independent Non-Executive Director
Smt. Kiran Aggarwal	Member	Independent Non-Executive Director

The Terms of Reference of the Corporate Social Responsibility Committee of the Company are as under:

- (i) To formulate and recommend to the Board, a Corporate Social Responsibility(CSR) Policy which shall indicate the CSR activities to be undertaken by the Company as specified in Schedule VII of the Companies Act, 2013 read together with the Companies (Corporate Social Responsibility Policy) Rules, 2014 and amendment(s) thereof, if any, from time to time;
- (ii) To recommend the amount of expenditure to be incurred on the CSR activities in a financial year;
- (iii) To monitor the Corporate Social Responsibility Policy of the Company from time to time; and
- (iv) Any other matter/things as may be considered expedient by the members in furtherance of and to comply with the Corporate Social Responsibility Policy of the Company.





Details of Meetings of the Corporate Social Responsibility Committee held during the year and attendance thereof are given below:

Name of the Member	Meetings held and attendance particulars		
	August 09, 2022	November 14, 2022	
Shri Harsh V. Lodha	Yes	Yes	
Shri S.K. Misra	Yes	Yes	
Smt. Kiran Aggarwal	Yes	Yes	

The Company Secretary of the Company who acts as Secretary of the Committee was present at the Meetings and the necessary quorum was also present at each of the meetings. The Minutes of the Corporate Social Responsibility Committee Meeting(s) were noted at the Board Meeting(s).

7. RISK MANAGEMENT COMMITTEE

The Risk Management Committee has been constituted by the Board of Directors of the Company in compliance to the provisions of Regulation 21 of the Listing Regulations, and Part D of Schedule II of Listing Regulations, as amended. The Composition of the Risk Management Committee are given below:

Name of the Member	Designation	Category
Shri Shiv Dayal Kapoor	Chairman	Independent Non-Executive Director
Shri Pracheta Majumdar	Member	Non-Executive Director
Shri Dilip Ganesh Karnik	Member	Non-Executive Director
Shri Sandeep Chawla	Member	President/CEO (EPC Division)

The Terms of Reference of the Risk Management Committee of the Company are as under:

- (i) To formulate a detailed Risk Management Policy which shall include:
 - (a) A framework for identification of internal and external risks specifically faced by the listed entity, in particular including financial, operational, sectoral, sustainability (particularly, Environmental, Social and Governance (ESG) related risks), information, cyber security risks or any other risk as may be determined by the Committee.
 - (b) Measures for risk mitigation including systems and processes for internal control of identified risks.
 - (c) Business Continuity Plan.
- (ii) To ensure that appropriate methodology, processes and systems are in place to monitor and evaluate risks associated with the business of the Company:
- (iii) To monitor and oversee implementation of the risk management policy, including evaluating the adequacy of risk management systems;
- (iv) To periodically review the risk management policy, at least once in two years, including by considering the changing industry dynamics and evolving complexity;
- (v) To keep the Board of Directors informed about the nature and content of its discussions, recommendations and actions to be taken;
- (vi) The appointment, removal and terms of remuneration of the Chief Risk Officer, if any, shall be subject to review by the Risk Management Committee;
- (vii) To coordinate its activities with other committees, in instances where there is any overlap with activities of such committees, as per the framework laid down by the Board of Directors;
- (viii) To seek information from any employee, obtain outside legal or other professional advice and secure attendance of outsiders with relevant expertise, if it considers necessary; and
- (ix) Any other function(s) required to be carried out by Risk Management Committee as per the SEBI (Listing Obligations and Disclosure Requirements) Regulations, 2015, as may be amended from time to time.





Details of Meetings of the Risk Management Committee held during the year and attendance thereof are given below:

Name of the Member	Meetings held and attendance particulars			
	April 29, 2022 September 29, 2022		March 20, 2023	
Shri Shiv Dayal Kapoor	Yes	Yes	Yes	
Shri Pracheta Majumdar	Yes	Yes	Yes	
Shri Dilip Ganesh Karnik	No	Yes	Yes	
Shri Sandeep Chawla	Yes	Yes	Yes	

The Company Secretary of the Company who acts as Secretary of the Committee was present at the Meetings and the necessary quorum was also present at each of the meetings. The Minutes of the Risk Management Committee Meeting(s) were noted at the Board Meeting(s).

8. INDEPENDENT DIRECTORS' MEETING

During the year under review, a separate meeting of Independent Directors was held on March 20, 2023, inter-alia, to discuss:

- (i) Evaluation and review of the performance of Non-Independent Directors and the Board of Directors as a whole;
- (ii) Evaluation and review of the performance of the Chairman of the Company, taking into account the views of the Managing Director and Non-Executive Directors; and
- (iii) Evaluation and access of the quality, content and timeliness of flow of information between the Company management and the Board of Directors that is necessary for the Board of Directors to effectively and reasonably perform its duties.

All the Independent Directors of the Company were present at the meeting.

9. PERFORMANCE EVALUATION OF BOARD, COMMITTEES AND DIRECTORS

Pursuant to the governing provisions of the Companies Act, 2013, the Listing Regulations and Guidance Note on Board Evaluation issued by SEBI, a formal annual evaluation was carried out by the Board of its own performance and that of its Committees and the performance of Individual Directors. During the year under review, one (1) meeting of the Independent Directors of the Company was held on March 20, 2023, without the presence of Non-Independent Directors, Managing Director and management representatives, wherein the performance of Non-Independent Directors, Chairman (Non-Executive), Managing Director and the Board of Directors as a whole were reviewed. The review of performance of the Chairman of the Company was carried out, inter alia, taking into account the views of the Non-Executive Directors and Managing Director & CEO. The Independent Directors also assessed the quality, quantity and timeliness of flow of information between the Company management and the Board of Directors that is necessary for the Board of Directors to effectively and reasonably perform their duties.

The performance evaluation of the Board, its Committees and Individual Directors was carried out by the entire Board, excluding the Director being evaluated, inter-alia, taking into account the criteria for evaluation formulated by the Nomination and Remuneration Committee. The Board, its Committees and Directors evaluation provided a formal process of communication in raising issues that might not otherwise be vetted by the Board, with the underlying objectives to develop an action plan to enhance the Board performance, inter-alia, by ensuring compliance with the requirements of the Companies Act, 2013 and code of corporate governance as enshrined in the Listing Regulations.

The structured evaluation process was focused on identifying areas of improvement, if any, such as creating balance of power between the Board and management, long term strategy, more effectively fulfilling the Board's oversight responsibilities, the adequacy of committee(s) structures, the assessment of Board culture to ascertain whether the same is conducive to attract right individuals to join the Board and updating the evaluation process itself.

A review of fiduciary duties of the Board, governance policy adopted by the Company and acquaintance and familiarisation of Independent Directors with the Company and its business model, their roles, rights, responsibilities in the Company, nature of the industry in which the Company operates, etc. and contribution by each Director, committees of the Board was also carried out during the process of evaluation. The appraisal of the Managing Director & CEO and his level of engagement in the affairs of the Company was an important component of the Board evaluation.

The final evaluation was thereafter deliberated and assessed taking into account inputs from the Board about evaluation of Individual Directors and various Committees of the Board and suggesting action plan for further enhancing Board performance and plan for next Board, its Committee(s) and individual Directors evaluation.



10. GENERAL BODY MEETINGS

Location and time where General Body Meetings were held in the last three (3) years are given below:

Financial Year	Venue of the Meeting	Type of Meeting	Date of Meeting	Time of Meeting
2021-22	Registered Office of the Company -Udyog Vihar, P.O. Chorhata, Rewa - 486 006 (M.P.)	39 th AGM	September 23, 2022	03.00 P.M.
2020-21	Same as above	38 th AGM	September 23, 2021	11.30 A.M.
2019-20	Same as above	37 th AGM	August 18, 2020	11.30 A.M.

All the resolutions set out in the respective notices of the above meetings were passed by the members as ordinary resolutions save and except the followings:

- (i) Special Resolutions concerning: (a) Re-appointment of Shri Y. S. Lodha as Managing Director & Chief Executive Officer of the Company, not liable to retire by rotation, for a further period of five (5) consecutive years effective from November 4, 2020 to November 3, 2025 on the terms and conditions including remuneration, perquisites and benefits, etc. as set out in the agreement approved by members and entered into between the Company and Shri. Y. S. Lodha; and (b) Payment of annual remuneration/compensation by way of profit related commission or otherwise pertaining to the Financial Year 2020-21 as permissible to Shri Harsh V. Lodha, Non-Executive Chairman of the Company, which may exceed fifty percent of the total annual remuneration/ compensation payable to all Non-Executive Directors of the Company, within the overall maximum limit of 1% per annum of the Net Profit of the Company to all Non-Executive Directors as fixed/ approved by the members of the Company, pursuant to Regulation 17(6)(ca) of Listing Regulations as amended, read with Sections 197, 198 and any other applicable provisions, if any, of the Companies Act, 2013 and the Rules made thereunder (including any statutory modification or re-enactment thereof for the time being in force), which were passed by shareholders of the Company with requisite majority at 37th AGM of the Company held on August 18, 2020.
- (ii) None of the businesses proposed to be transacted in the ensuing Annual General Meeting requires passing a Special Resolution through Postal Ballot mandatorily.
- (iii) Resolution passed through Postal Ballot:

During the financial year 2022-23, a special resolution was passed through Postal Ballot Notice dated November 14, 2022, only by way of Remote e-Voting process pursuant to Section 108, 110 of the Companies Act, 2013 read with Rules 20 and 22 of the Companies (Management and Administration) Rules, 2014 and other applicable provisions of the Act and the Rules, Regulation 44(1) of the Listing Regulations for the appointment of Smt. Rashmi Dhariwal (DIN: 00337814) as a Non-Executive Independent Director of the Company, not liable to retire by rotation, for a term of five (5) consecutive years with effect from November 14, 2022 to November 13, 2027.

The results were announced at the Registered Office as well as Corporate Office of the Company on December 24, 2022. Summary of the voting pattern was as under:

Description	No. of valid vote cast	Percentage of vote cast
Total number of votes cast in favour of the resolution	6255157	78.45
Total number of votes cast against the resolution	1718145	21.55

The above special resolution was passed with the requisite majority. Shri Rajesh Kumar Mishra (Certificate of Practice No. 4433), Partner, R.K. Mishra & Associates, Company Secretaries in wholetime practice or failing him, Shri Hemant Singh (Membership No. 413866), Practising Chartered Accountant were appointed by the Board of Directors as the Scruitiniser(s) for conducting the Postal Ballot exercises for the aforesaid matter.

11. MEANS OF COMMUNICATION

(a) Quarterly Financial Results:

Quarterly financial results are taken on record by the Board of Directors and submitted to the Stock Exchanges as per requirements of the Listing Regulations.

(b) Newspapers wherein results are normally published:

English Newspaper – Financial Express (All editions)

Vernacular Newspaper – Dainik Jagran (Rewa edition)

- (c) Any website, where displayed: www.vtlrewa.com
- (d) Whether it also displays official news releases: No
- (e) The presentations made to institutional investors or to the analysts: Nil



12. GENERAL SHAREHOLDER INFORMATION

12.1 Company Registration Details : L31300MP1983PLC002134

12.2 Annual General Meeting

Date and Time : September 11, 2023 at 2:30 P.M.
Venue : Registered Office of the Company at

Udyog Vihar, P.O.Chorhata, Rewa – 486 006 (M.P.)

12.3 **Financial Year** : Begins on 1st April and ends on 31st March of the following year.

12.4 Financial Calendar (2023-24)

(tentative)

Quarterly Financial Results

ending June 30, 2023 : On or before second week of August, 2023 ending September 30, 2023 : On or before second week of November, 2023 ending December 31, 2023 : On or before second week of February, 2024 ending March 31, 2024 : On or before third week of May, 2024

12.5 Book Closure date(s) : Tuesday, the September 5, 2023 to Monday, the September 11, 2023

(both days inclusive)

12.6 **Dividend Payment date** : On or before October 10, 2023

12.7 Listing on Stock Exchanges : (a) BSE Limited (BSE)

Phiroze Jeejeebhoy Towers,

Dalal Street,

Fort, Mumbai - 400 001

(b) National Stock Exchange of India Ltd. (NSE)

Exchange Plaza, C-1, G.Block,

Bandra-Kurla Complex,

Bandra (East), Mumbai - 400 051

The Company has timely paid the annual listing fees for the financial year 2022-23 as well as 2023-24 to BSE & NSE.

12.8 Stock Code - Physical : BSE, Mumbai – 517015

NSE, Mumbai - VINDHYATEL

Demat ISIN Number for NSDL : INE707A01012

& CDSL

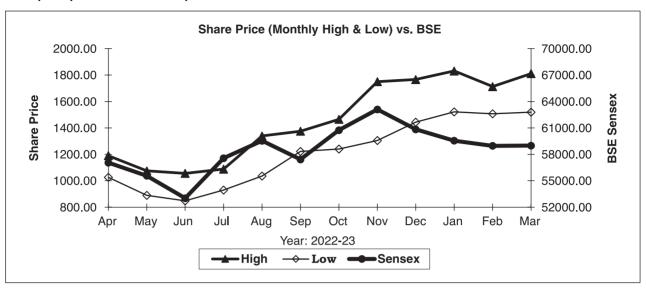
12.9 Stock Market Data:

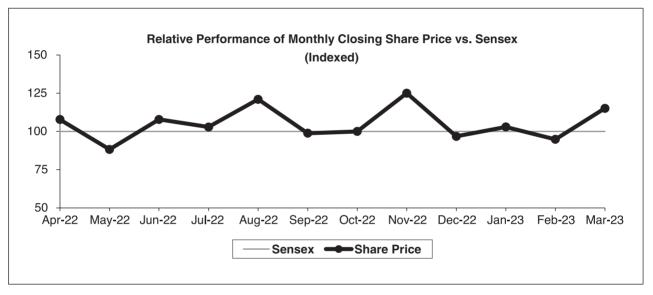
Monthly high and low quotations of Shares and volume of Equity Shares traded on BSE Limited (BSE), Mumbai and National Stock Exchange of India Ltd. (NSE), Mumbai are as follows:

Month	lonth BSE				NSE	
	High (in ₹)	Low (in ₹)	Monthly Volume (in Nos.)	High (in ₹)	Low (in ₹)	Monthly Volume (in Nos.)
April, 2022	1189.95	1026.50	23898	1188.95	1025.75	208600
May, 2022	1075.25	890.00	13596	1089.00	888.10	139216
June, 2022	1056.55	849.00	10611	989.80	846.85	146375
July, 2022	1088.35	930.30	6457	1084.55	926.90	131305
August, 2022	1339.50	1035.80	40330	1341.05	1032.55	380953
September, 2022	1375.00	1221.85	33023	1380.00	1223.45	322969
October, 2022	1465.05	1239.90	36298	1465.00	1243.55	313810
November, 2022	1750.00	1305.00	54012	1750.00	1320.85	801681
December, 2022	1766.60	1444.20	42346	1769.85	1438.60	314523
January, 2023	1831.15	1521.05	34371	1828.15	1524.10	325175
February, 2023	1713.00	1506.45	16150	1704.00	1508.55	163655
March, 2023	1810.90	1519.15	25557	1810.00	1519.55	227845



12.10 Share price performance in comparison to broad based indices - BSE Sensex:





12.11 Registrar and Share Transfer Agents: Messrs Link Intime India Pvt. Ltd.

C-101, 247, Park

L.B.S. Marg, Vikhroli (West)

Mumbai - 400 083

Phone: +91-22-49186000 Fax: +91-22-49186060

Email: mumbai@linkintime.co.in

12.12 Share Transfer System:

The trading in Company's equity shares on the stock exchanges is permitted only in dematerialised form for all classes of investors as per the applicable provisions of the Listing Regulations.

All transactions in connection with transfer, transmission, etc. during the year under review were processed by the Registrar and Share Transfer Agents of the Company on weekly basis and the same were placed before the Committee of Directors/ Committee of Officers, as the case may be, for approval at regular interval. With a view to expedite the process of share transfer in physical segment, the Board of Directors has delegated the authority to a Committee of Officers for approving transfer upto one thousand (1000) equity shares in each request.



Further, to expedite the process of share transfer, the powers for processing of share transfer have been delegated to the Registrar and Share Transfer Agents of the Company in compliance with SEBI Circular No. CIR/MIRSD/8/2012 dated July 5, 2012. A summary of transfer/transmission of equity shares so approved by the Committee of officers was placed at every Board Meeting on quarterly basis. The Registrar and Share Transfer Agents / delegated authority /Stakeholders Relationship Committee attended the formalities pertaining to transfer of shares at least once in a fortnight, while generally ensuring that transmission requests were processed for shares held in dematerialized mode and physical mode within seven (7) days and twenty one (21) days respectively, after receipt of specified documents, complete in all respect, and dispatch of share certificates were generally completed within fifteen (15) days, while the request for dematerialisation of equity shares is generally confirmed/rejected within an average period of fifteen (15) days. The Company obtains from a Company Secretary in practice half-yearly certificate of compliance with the share transfer formalities as required under Regulation 40(9) of the Listing Regulations and files a copy of the certificate with the Stock Exchanges.

The Company's representatives visit the office of the Registrar and Share Transfer Agents as and when required/deemed appropriate to monitor, supervise and ensure that there are no delays or lapses in the system.

Members may further note that as per amended Regulation 40 of the Listing Regulations, requests for effecting transfer of securities shall not be processed unless the securities are held in the dematerialized form with a depository. Further, As per SEBI Circular dated January 25, 2022, while processing any investor service request for issuance of duplicate share certificate, claim from Unclaimed Suspense Account, renewal/exchange of securities certificate, endorsement, transmission or transposition, etc., the securities shall be issued in dematerialized form only. Members are therefore advised to dematerialise their holding of equity shares in the Company.

12.13 (a) Distribution of Shareholding as on March 31, 2023:

No. of Equity Shares held	No. of Shareholders	% of Shareholders	No. of Shares held	% of Shareholding
1 – 500	12739	94.73	814273	6.87
501 – 1000	294	2.19	223579	1.89
1001 – 2000	141	1.05	210069	1.77
2001 – 3000	74	0.55	184904	1.56
3001 – 4000	50	0.37	175869	1.48
4001 – 5000	20	0.15	92353	0.78
5001 - 10000	48	0.35	340785	2.88
10001 and above	82	0.61	9809031	82.77
GRAND TOTAL	13448	100.00	11850863	100.00
Physical Mode	1084	8.06	163237	1.38
Electronic Mode	12364	91.94	11687626	98.62

(b) Category of Shareholders as on March 31, 2023:

Category	No. of	% of	No. of Shares	% of
	Shareholders	Shareholders	held	Shareholding
Promoter and Promoter Group	11	0.08	5160205	43.54
Mutual Funds/Unit Trust of India	4	0.03	1026083	8.66
Alternate Investment Funds	1	0.01	157153	1.33
Foreign Portfolio Investor	37	0.27	145087	1.22
FI/Banks/Foreign Bank	10	0.07	2915	0.02
Individuals	12411	92.29	2592821	21.88
HUF/LLP	368	2.73	145923	1.23
IEPF	1	0.01	65573	0.55
Non Resident Indians	352	2.62	167054	1.41
Directors and their Relatives	1	0.01	500	0.01
Persons Acting in Concert	9	0.07	1254586	10.59
Associated Company	1	0.01	100	0.00
Unclaimed Shares	1	0.01	1501	0.01
Clearing Member	11	0.08	5217	0.05
Bodies Corporate	230	1.71	1126145	9.50
GRAND TOTAL	13448	100.00	11850863	100.00



12.14 **Dematerialisation of Shares and liquidity:** 11687626 Equity Shares representing 98.62% of total equity capital of the Company are held in dematerialised form with National Securities Depository Limited (NSDL) and Central Depository Services (India) Limited (CDSL) as on March 31, 2023.

Company's shares are reasonably liquid and are traded on the BSE Limited (BSE) and National Stock Exchange of India Ltd. (NSE) during the financial year 2022-23. Relevant data for the approximate average daily turnover in terms of volume for the financial year 2022-23 is given below:

BSE	NSE	BSE + BSE
1352	13960	15312

[Source: This information is compiled from the data available on the websites of BSE and NSE]

- 12.15 Outstanding GDRs/ADRs/Warrants or any Convertible instruments, Conversion date and likely Impact on equity: The Company has not issued any of these instruments so far.
- 12.16 Commodity price risk or foreign exchange risk and hedging activities: During the year 2022-23, the Company had managed the foreign exchange risk and hedged to the extent considered necessary. The Company enters into forward contracts for hedging foreign exchange exposures against imports on selective basis based on professional opinion/judgement. The Company does not enter into hedging of Commodities. The details of foreign currency exposure and the exposure to Commodity and Commodity risk faced by the Company are disclosed in Note No(s) 46(a)(i) and 46(a)(iv) respectively to the financial statements.
- 12.17 **Unclaimed Dividends:** The amount of dividends remaining unpaid/unclaimed for seven (7) years from the date of its transfer to the Unpaid Dividend Accounts of the Company is required to be transferred to the Investor Education and Protection Fund (IEPF) administered by the Central Government. The Company has transferred ₹ 7,96,195/- being the unpaid and unclaimed dividend amount for the financial year 2014-15 on September 3, 2022 to the Investor Education and Protection Fund to the Central Government.

The Company has also transferred 4,182 Equity Shares to the Investor Education and Protection Fund (IEPF) Authority on September 9, 2022 in compliance of Section 124(6) of the Companies Act, 2013 read with the Investor Education and Protection Fund Authority (Accounting, Audit, Transfer and Refund) Rules, 2016.

The details of unpaid/unclaimed dividend are available on the website of the Company, i.e. www.vtlrewa.com:

Year	Type of dividend	Unpaid/ unclaimed dividend lying in the unpaid account as on March 31, 2023	Corresponding Share	Due date for transfer to IEPF
2015-16	Equity	960156.00	160026	24.09.2023
2016-17	Equity	1062929.00	151847	29.08.2024
2017-18	Equity	1415860.00	141586	05.09.2025
2018-19	Equity	1502664.00	125222	10.09.2026
2019-20	Equity	1417019.00	150861	23.09.2027
2020-21	Equity	1423262.00	151505	29.10.2028
2021-22	Equity	810735.00	85615	29.10.2029

12.18 Plant Location:

Udyog Vihar Industrial Area, P.O. Chorhata, Rewa -486 006 (M.P.), India

12.19 Address for Correspondence:

Messrs Link Intime India Pvt.Ltd. OR Share Department

C-101, 247 Park, L.B.S. Marg, Vindhya Telelinks Limited,

Vikhroli (West), Mumbai – 400 083 Udyog Vihar, P.O. Chorhata, Rewa - 486 006 (M.P.)

investorgrievance@vtlrewa.com



12.20 Credit Ratings:

The List of All Credit Ratings obtained by the Company for all debt instruments or any scheme or proposal of the Company involving mobilization of funds, whether in India or abroad, during financial year 2022-23 (including revisions) are stated herein:

SI. No.	Credit Rating Obtained	Type of Borrowing	Amount of Borrowing (₹ in Crores)	Whether reviewed rating or fresh rating	In case of reviewed rating, earlier rating
(i)	Withdrawn	Non-Convertible Debenture	Nil (Reduced from 50.00)	Reviewed	CARE A+; Stable (Single A Plus); Outlook:Stable
(ii)	CARE A+; Stable (Single A Plus); Outlook: Stable	Long-Term Bank Facilities	1174.87 (Enhanced from 649.00)	Reviewed	CARE A+; Stable (Single A Plus); Outlook: Stable
(iii)	CARE A1+ (A One Plus)	Short-Term Bank Facilities	2518.75 (Enhanced from 1540.75)	Reviewed	CARE A1+ (A One Plus)

13. OTHER DISCLOSURES

- (a) There were no materially significant related party transactions during the financial year 2022-23 which are considered to have potential conflict with the interests of the Company at large. Particulars and nature of transactions with the related parties in summary form, entered into during the year ended March 31, 2023, in the ordinary course of business of the Company and at arm's length basis are disclosed in compliance with the Indian Accounting Standard on "Related Party Disclosures" in Note No. 39(a) of Notes to financial statements in the Annual Report.
- (b) The Company has complied with the requirements of Stock Exchanges, Securities and Exchange Board of India and other statutory authorities/regulatory on matters relating to capital markets during the last three (3) years save and except, a reported delay in complying with the provisions of Regulation 17(1) of the Listing Regulations during the second wave of Covid-19 pandemic in the financial year 2021-22 as per communication received from BSE Ltd. (BSE) and the National Stock Exchange of India Ltd. (NSE) and consequently each of BSE and NSE levied a fine of ₹ 4.66 lakhs separately. The Company made Application(s) with detailed submission seeking waiver of fine considering the extant Policy for Exemption of Fines formulated by the stock exchanges and also sought personal hearing before the Internal Committees of BSE and NSE. The Company's application for waiver for fine is still under consideration of BSE but NSE did not accede to the Company's request for waiver of fine and accordingly the same was paid under protest during the financial year 2022-23.
- (c) The Company has adopted a Vigil Mechanism/Whistle Blower Policy for developing a culture where it is safe for all directors/ employees to raise concerns about any unacceptable practice and any event of misconduct. The Policy allows unrestricted access to all employees and others to approach the Audit Committee and there has been no instance during the year where any personnel has been denied access to the Audit Committee. The quarterly report with number of complaints received, if any, under the policy and their outcome is placed before the Audit Committee.
- (d) The Company has generally complied with all the mandatory requirements as stipulated under Regulation 34(3) read with Para C of Schedule V of the Listing Regulations, to the extent applicable to the Company.
- (e) None of the wholly owned subsidiary companies of the Company is an unlisted material subsidiary as defined in Regulation 24 of the Listing Regulations. Accordingly, requirement to nominate an independent director of the Company on the Board of any subsidiary is not applicable for the time being. The Minutes of the Board Meetings of all the three wholly owned unlisted subsidiary companies are circulated alongwith agenda and are also placed before the Meeting(s) of the Board of Directors of the Company. The Policy for determining the 'material' subsidiaries is in accordance with the definition of 'material subsidiary' as contained in Regulation 16(1)(c) of the Listing Regulations and the same can be accessed on the website of the Company through given web link i.e. https://www.vtlrewa.com/Policies/Material-Subsidiaries.pdf.
- (f) The Company has formulated a policy on materiality of Related Party Transactions and also on dealing with Related Party Transactions. The said Policy is available on the website of the Company and can be accessed through given web link i.e. https://www.vtlrewa.com/Policies/RPT.pdf.
- (g) Commodities form a major part of business of the Company and hence commodity price risk is one of the critical risks for the Company. The Company has a robust framework in place to protect the Company's interest from risks arising out of market volatility and time to time to apprise the Risk Management Committee/Audit Committee of the Board about the risk assessment and minimisation procedures covering the entire gamut of business operations of the Company including but not limited to commodity price risk. These procedures are periodically reviewed to ensure that executive management controls risks by means of a properly defined framework. The Company has not entered into any type of hedging of Commodities during the year under review.
- (h) The Company has not raised any funds through preferential allotment or qualified institutional placement during the year under review.

VTL



- (i) A Certificate has been obtained from Shri Rajesh Kumar Mishra, Practising Company Secretary that none of the Directors on the Board of the Company has been debarred or disqualified from being appointed/re-appointed or continuing as Director of companies by SEBI/Ministry of Corporate Affairs or any such statutory authority.
- (j) There is no recommendation of any committee of Board which has not been accepted by the Board of Directors during the year under review.
- (k) Total fees for all services paid by the Company, on a consolidated basis, to the Statutory Auditors of the Company was ₹ 29,06,134/-. The firm of Statutory Auditors of the Company does not have any network firm/network entity of which the Statutory Auditors are a part as per confirmation obtained from it.
- (I) Disclosures under Sexual Harassment of Women at Workplace (Prevention, Prohibition and Redressal) Act, 2013 is as follows:
 - (i) number of complaints filed during the financial year: NIL
 - (ii) number of complaints disposed of during the financial year: N.A. as there was no complaint.
 - (iii) number of complaints pending as on end of the financial year: NIL
- (m) There is no loans and advances in the nature of loans to any firm/company in which directors are interested.
- (n) Details of material subsidiaries of the Company: The Company does not have any material subsidiary.

Name of Material Subsidiary	Date of Incorporation	Place of Incorporation	Name of the Statutory Auditors of Subsidiary and their Date of Appointment			
Not Applicable						

- (o) There is no non-compliance of any Requirement of Corporate Governance as mentioned of Sub paras (2) to (10) of Part C of Schedule V of the Listing Regulations.
- (p) In the preparation of the financial statements for the year under review, no accounting treatment which was different from that prescribed in the applicable Indian Accounting Standards (Ind AS) as notified under Section 133 of the Companies Act, 2013 was followed. The significant accounting policies applied in preparation and presentation of financial statements have been set out in Note No. 1.5 of Notes to financial statements in the Annual Report.
- (q) During the year 2022-23, the Company had managed the foreign exchange risk and hedged to the extent considered necessary. The Company enters into forward contracts/swaps for hedging foreign exchange exposures against imports, exports and repayment of foreign currency borrowings and interest thereto as and when considered appropriate based on professional advice. The details of foreign currency exposure have been set out in Note No. 46(a)(i) to the financial statements in the Annual Report.
- (r) The designated senior management personnel of the Company have disclosed to the Board that no material, financial and/or commercial transactions have been entered into during the year under review in which they have personal interest, which may have a potential conflict with the interest of the Company at large. Further, none of the Non-Executive Directors had any material pecuniary relationship or transactions with the Company during the year under review other than (i) sitting fees for attending the meeting(s) of Board of Directors and/or any Committees thereof during the financial year 2022-23; and (ii) remuneration/compensation by way of profit related commission for the financial year 2022-23, to each of the Non-Executive Directors including Independent Directors of the Company.
- (s) In accordance with Regulation 17(8) read with Part B of Schedule II of the Listing Regulations, the Managing Director & CEO and the Chief Financial Officer (CFO) have furnished a duly signed Compliance Certificate to the Board of Directors for the year ended March 31, 2023. The Managing Director & CEO and the CFO have also furnished certificate(s) pertaining to the financial year ended on March 31, 2023 to the Board of Directors in accordance with Regulation 33(2)(a) of the Listing Regulations.
- (t) In accordance with the Code of Internal Procedures and Conduct for regulating, monitoring and reporting of trading by Insiders as prescribed under the SEBI (Prohibition of Insider Trading) Regulations, 2015, as amended, Company Secretary has been designated as the Compliance Officer of the Company under the Company's Code of Conduct for Prevention of Insider Trading. He is responsible for adherence to and ensuring compliance with the Code by the Company and its designated employees.
- (u) The Company has organised a familiarization programme/arrangement for its Independent Directors about the nature of operation/business of the Company and also the roles and responsibilities of Independent Directors, which can be accessed on the Company's website through given web link i.e. https://www.vtlrewa.com/Familiarization-Programme/FY-2022-23.pdf. Further, during the course of Board/ Committee Meeting(s), presentations are made on various matters, interalia, covering the Company's and its subsidiaries /associates businesses and operations, industry and regulatory updates, strategy, finance, risk management framework, roles, rights, responsibilities of Independent Directors under various statutes and other relevant matters as a part of familiarization programmes.



- (v) Due to sudden and sad demise of Shri R.C. Tapuriah, Member (Chairman) of the Audit Committee, Nomination and Remuneration Committee and Stakeholders Relationship Committee on September 14, 2022, Shri Shiv Dayal Kapoor, an Independent Director and a Member of Audit Committee, Nomination and Remuneration Committee and Stakeholders Relationship Committee was present at the Annual General Meeting (AGM) in compliance with the Listing Regulations. Subsequently, he was appointed as the Chairman of the Audit Committee, Nomination and Remuneration Committee and Stakeholders Relationship Committee on September 24, 2022.
- (w) The Company has presently not adopted certain discretionary requirements in regard to maintenance of Non-Executive Chairman's office, sending half-yearly declaration of financial performance including summary of the significant events in last six months to each household of shareholders and reporting of Internal Auditors directly to the Audit Committee. However, the requirement viz. moving towards regime of financial statements with unmodified audit opinion, has generally been complied with.
- (x) The disclosures of the compliance with Corporate Governance requirements specified in Regulation 17 to 27 and clauses (b) to (i) of sub-regulation (2) of Regulation 46 of the Listing Regulations are given below:

Regulation	Particulars of Regulations	Compliance status
17	Board of Directors	Yes
17A	Maximum Number of Directorships	Yes
18	Audit Committee	Yes
19	Nomination and Remuneration Committee	Yes
20	Stakeholders Relationship Committee	Yes
21	Risk Management Committee	Yes
22	Vigil Mechanism	Yes
23	Related Party Transactions	Yes
24	Corporate Governance requirements with respect to subsidiary of listed entity	Yes*
24A	Secretarial Audit	Yes
25	Obligations with respect to Independent Directors	Yes
26	Obligations with respect to employees including senior management, key managerial persons, directors and promoters	Yes
27	Other Corporate Governance requirements	Yes
46(2)(b) to (i)	Website	Yes*

*Note: The valid and duly approved financial statements/results of the three wholly owned subsidiaries which are nondeposit taking Non-Banking Financial Companies viz. August Agents Ltd., Insilco Agents Ltd. and Laneseda Agents Ltd. are not available to the Company since April 1, 2021. The ex-directors of the said subsidiaries are having unauthorized and illegal possession of the books of account, statutory and other records of the said subsidiaries. Legal proceedings in the matter are also pending before different forums.

- (y) The applicable Secretarial Standards as issued by the Institute of Company Secretaries of India and approved by the Central Government has been duly complied with and adhered to by the Company.
- 14. **Disclosure with respect to unclaimed suspense account:** Pursuant to Regulation 39(4) read with Schedule VI of the Listing Regulations, the Company has transferred to the 'Unclaimed Securities Suspense Account' the unclaimed equity shares which were issued in physical form from time to time. The details of such unclaimed Suspense Account pursuant to the provisions as prescribed under Clause F of Schedule V of Listing Regulations are as under:

SI. No.	Particulars	No. of Shareholders	No. of Equity Shares
(a)	Aggregate number of shareholders and the outstanding shares in the Unclaimed Suspense Account lying as on April 1, 2022	9	1501
(b)	Number of shareholders who approached the Company for transfer of shares from Unclaimed Suspense Account during the financial year 2022-23	Nil	Nil
(c)	Number of shareholders to whom shares were transferred from the Unclaimed Suspense Account during the financial year 2022-23	Nil	Nil
(d)	Aggregate number of shareholders and the outstanding shares in the Unclaimed Suspense Account lying as on March 31, 2023	9	1501

The voting rights on outstanding shares lying in the "Unclaimed Securities Suspense Account" shall continue to remain frozen till the rightful owners of such shares claims the shares.





DECLARATION OF COMPLIANCE WITH THE CODE OF CONDUCT

As provided under Regulation 34(3) read with Para D of Schedule V of the SEBI (Listing Obligations and Disclosure Requirements) Regulations, 2015, it is stated that all the members of the Board of Directors and Senior Management Personnel of the Company have affirmed compliance with the Company's Code of Conduct of Board of Directors and Senior Management, during the financial year ended on March 31, 2023.

For Vindhya Telelinks Limited

Place: New Delhi Date: May 3, 2023 Y. S. LODHA Managing Director & CEO

CERTIFICATE FROM PRACTISING COMPANY SECRETARY

[Pursuant to clause 10(i) of Schedule V to the Securities and Exchange Board of India (Listing Obligations and Disclosure Requirements) Regulations, 2015]

We, R.K. Mishra & Associates, Practising Company Secretaries, hereby certify that none of the Directors on the Board of the Vindhya Telelinks Limited (CIN: L31300MP1983PLC002134) ("the Company"), have been debarred or disqualified from being appointed or continuing as Directors of Companies by the Securities and Exchange Board of India/Ministry of Corporate Affairs or any such Statutory Authority.

For R.K. MISHRA & ASSOCIATES

Rajesh Kumar Mishra Partner CP No. 4433

FCS No. 5383

UDIN: F005383E000331931

Place : Satna

Date : May 18, 2023



Independent Auditor's Certificate on Corporate Governance

To the Members of Vindhya Telelinks Limited

We have been requested by Vindhya Telelinks Limited ("the Company"), having its registered office at Udyog Vihar, P.O. Chorhata, Rewa, Madhya Pradesh – 486006 India to certify the compliance of conditions of Corporate Governance by the Company, for the year ended March 31, 2023, as per Regulations 17 to 27, clauses (b) to (i) and (t) of Regulation 46(2) and paragraphs C, D and E of Schedule V of the Securities and Exchange Board of India (SEBI) (Listing Obligations and Disclosure Requirements) Regulations, 2015 ('Listing Regulations') and to issue a certificate thereon.

Management's Responsibility

The compliance of conditions of Corporate Governance is the responsibility of the Management. This responsibility includes the design, implementation and maintenance of internal control and procedures to ensure compliance with the conditions of the Corporate Governance stipulated in Listing Regulations.

Auditor's Responsibility

Our responsibility is limited to examining the procedures and implementation thereof, adopted by the Company for ensuring compliance with the conditions of the Corporate Governance. It is neither an audit nor an expression of opinion on the financial statements of the Company.

We have examined the books of account and other relevant records and documents maintained by the Company for the purposes of providing reasonable assurance on compliance with Corporate Governance requirements by the Company.

We have carried out an examination of the relevant records of the Company in accordance with the Guidance Note on Certification of Corporate Governance issued by the Institute of the Chartered Accountants of India ('ICAI'), the Standards on Auditing specified under Section 143(10) of the Companies Act 2013, in so far as applicable for the purpose of this certificate and as per the Guidance Note on Reports or Certificates for Special Purposes issued by the ICAI which requires that we comply with the ethical requirements of the Code of Ethics issued by the ICAI.

We have complied with the relevant applicable requirements of the Standard on Quality Control (SQC) 1, Quality Control for Firms that Perform Audits and Reviews of Historical Financial Information, and Other Assurance and Related Services Engagements.

Emphasis of Matter

We draw attention to Emphasis of Matter paragraph in our audit report of even date on the Consolidated Financial Statements in respect of financial statements of three wholly owned subsidiaries.

Opinion

In our opinion and to the best of our information and according to the explanations given to us and the representations provided by the Management, we certify that the Company has complied with the conditions of Corporate Governance as stipulated in regulations 17 to 27 and clauses (b) to (i) and (t) of regulation 46(2) and paragraphs C, D and E of Schedule V of the Listing Regulations, as applicable.

We state that such compliance is neither an assurance as to the future viability of the Company nor as to the efficiency or effectiveness with which the management has conducted the affairs of the Company.

Restriction on Use

The certificate is issued solely for the purpose of complying with the aforesaid Regulations and may not be suitable for any other purpose.

For BGJC & Associates LLP Chartered Accountants ICAI Firm Registration No.: 003304N/N500056

> Pranav Jain Partner

Membership No.: 098308 UDIN: 23098308BGVLRE5603

Date: May 18, 2023 Place: New Delhi



INDEPENDENT AUDITOR'S REPORT

To the Members of Vindhya Telelinks Limited

Report on the Audit of the Standalone Financial Statements

Opinion

We have audited the accompanying standalone Ind AS financial statements of Vindhya Telelinks Limited ("the Company") and its Joint Operation which comprise the Balance Sheet as at March 31, 2023, the Statement of Profit and Loss (including other comprehensive income), the Statement of Changes in Equity, and the Statement of Cash Flows for the year then ended and notes to the standalone financial statements including a summary of significant accounting policies and other explanatory information (hereinafter referred to as "the Standalone Financial Statements").

In our opinion and to the best of our information and according to the explanations given to us, the aforesaid standalone financial statements give the information required by the Companies Act, 2013 ("the Act") in the manner so required and give a true and fair view in conformity with the Indian Accounting Standards prescribed under Section 133 of the Act read with the Companies (Indian Accounting Standards) Rules, 2015, as amended ("Ind AS") and other accounting principles generally accepted in India, of the state of affairs of the Company and its Joint Operation as at March 31, 2023, its profit, total comprehensive income, changes in equity and its cash flows for the year ended on that date.

Basis for Opinion

We conducted our audit in accordance with Standards on Auditing (SAs) specified under section 143(10) of the Act. Our responsibilities under those Standards are further described in the Auditor's Responsibilities for the Audit of the Standalone financial statements section of our report. We are independent of the Company in accordance with the Code of Ethics issued by the Institute of Chartered Accountants of India ("ICAI") together with the ethical requirements that are relevant to our audit of the standalone financial statements under the provisions of the Act and Rules thereunder and we have fulfilled our other ethical responsibilities in accordance with these requirements and the ICAI's Code of Ethics. We believe that the audit evidence we have obtained is sufficient and appropriate to provide a basis for our audit opinion on the Standalone Financial Statements.

Key Audit Matters

Key audit matters are those matters that, in our professional judgment, were of most significance in our audit of the standalone financial statements of the current period. These matters were addressed in the context of our audit of the standalone financial statements as a whole, and in forming our opinion thereon, and we do not provide a separate opinion on these matters, we have determined the matters described below to be the key audit matters to be communicated in our report.

Key Audit Matter Audit Response Revenue recognition for construction contracts: Our audit procedure included, among others: In respect of construction contracts, the management • We obtained an understanding of the process followed by the

In respect of construction contracts, the management is required to make various accounting estimates and judgements for the purpose of revenue recognition over time like identification of performance obligation, determination of transaction price, the stage of completion, the timing of revenue recognition, estimated project costs and revenue. The process among others, take into consideration contract risks, price variation claims, liquidated damages & penalties, periodic certification from customers, recoverability of trade receivables. The Company periodically reviews the estimates involved and any cumulative effect of such changes are recognized in the period in which such changes are determined.

Given the significance of the revenue recognition as stated above, we determined this to be a key audit matter.

- We obtained an understanding of the process followed by the Company in determination of the estimates and contract revenue.
- We performed walkthrough procedures over the process of identification of performance obligation.
- We tested the design and implementation of internal control over the quantification of the estimates used as well as the operating effectiveness of such control.
- We tested segregation of duties while recording the contracts in the Company's information system and recognising revenue from such contracts.
- We performed substantive procedures as considered appropriate in accordance with standard on auditing.
- We tested appropriateness of the disclosures in the financial statements in respect of such construction contracts to ensure compliance with Ind AS 115.

Based on our work as stated above, no significant deviations were observed.



Key Audit Matter

Indefeasible Right to Use (IRU) - Lease arrangements:

The Company as a lessor enters into certain non-cancellable long-term finance lease arrangements for passive optical fibre cable networks under IP-1 on Indefeasible Right to Use (IRU) basis. As per the accounting policy, these transactions are treated as Outright-sales. Profit or loss resulting from outright sales is recognized in the statement of profit and loss immediately. The cost of sales and carrying amount of unsold passive optical fibre network under IP-1 are required to be determined. This determination involves making estimates and judgement with respect to allocation of materials, subcontracting cost and other costs on the basis of total estimated fibre pairs/duct to be sold under a specific route. The estimates and underlying assumptions are reviewed on a periodic basis. Given the significance of the IRU in the financial statements as at March 31, 2023, we determined this to be a key audit matter.

Audit Response

Our audit procedure included, among others:

- We obtained an understanding of the accounting treatment followed for revenue recognition vis-à-vis IRU contracts entered into by the Company.
- We tested the terms and conditions of the contracts and evaluating the point of transfer of control.
- We tested the estimates involved in allocation of cost of sales of IRU network and that of unsold portion of the network and basis of estimating the net realisable value.
- We tested the adequacy of the disclosures in the Notes to the standalone financial statements.

Based on our work as stated above, no significant deviations were observed.

Valuation of trade receivables in view of the risk of credit losses:

Trade receivables is a significant item in the Company's financial statements as at March 31, 2023 and assumptions used for estimating the credit loss on receivables is an area which is determined by management's judgment.

The Company makes an assessment of the estimated credit losses on trade receivables based on credit risk, project status, past history, latest discussion/ correspondence with the customer. Given the significance of these receivables in the financial statements as at March 31, 2023, we determined this to be a key audit matter.

Our audit procedure included, among others:

- We assessed the company's processes and controls relating to the monitoring of trade receivables and considered ageing to identify collection risks.
- We inquired with senior management regarding status of collectability of the receivables and discussed material outstanding balances with the senior management.
- We obtained evidence of receipts subsequent to the year end from the customers.
- We assessed management's assumptions used to calculate the impairment loss on trade receivables, through analyses of ageing of receivables, assessment of significant overdue trade receivables.
- We assessed the overall reasonableness of the allowance for doubtful debts.

Based on our work as stated above, no significant deviations were observed.

Information Other than the Financial Statements and Auditor's Report Thereon

The other information comprises the information included in the Annual report 2022-23 but does not include the standalone financial statements and our auditor's report thereon.

Our opinion on the standalone financial statements does not cover the other information and we do not express any form of assurance conclusion thereon.

In connection with our audit of the standalone financial statements, our responsibility is to read the other information and, in doing so, consider whether the other information is materially inconsistent with the standalone financial statements, or our knowledge obtained in the audit or otherwise appears to be materially misstated.

Based on the work we performed, we concluded that there is no material misstatement of this other information.

Management's and Board of Directors' Responsibility for the Standalone Financial Statements

The Company's Management and the Board of Directors are responsible for the matters stated in section 134(5) of the Act with respect to the preparation of these standalone financial statements that give a true and fair view of the financial position, financial performance including other comprehensive income, changes in equity, and cash flows of the Company and its Joint Operation in accordance with the Ind AS and other accounting principles generally accepted in India. This responsibility also includes maintenance of adequate accounting records in accordance with the provisions of the Act for safeguarding of the assets of the Company and for preventing and detecting frauds and other irregularities; selection and application of appropriate accounting policies; making judgments and estimates that are reasonable and prudent; and design, implementation and maintenance of adequate internal financial controls that were operating effectively for ensuring the accuracy and completeness of the accounting records, relevant to the preparation and presentation of the standalone financial statements that give a true and fair view and are free from material misstatement, whether due to fraud or error.

VTL



In preparing the standalone financial statements, the Management and the Board of Directors are responsible for assessing the Company's ability to continue as a going concern, disclosing, as applicable, matters related to going concern and using the going concern basis of accounting unless management either intends to liquidate the Company or to cease Operation, or has no realistic alternative but to do so.

The Board of Directors are also responsible for overseeing the Company's financial reporting process.

Auditor's Responsibilities for the Audit of the Standalone Financial Statements

Our objectives are to obtain reasonable assurance about whether the standalone financial statements as a whole are free from material misstatement, whether due to fraud or error, and to issue an auditor's report that includes our opinion. Reasonable assurance is a high level of assurance but is not a guarantee that an audit conducted in accordance with SAs will always detect a material misstatement when it exists. Misstatements can arise from fraud or error and are considered material if, individually or in the aggregate, they could reasonably be expected to influence the economic decisions of users taken on the basis of these standalone financial statements.

As part of an audit in accordance with SAs, we exercise professional judgment and maintain professional skepticism throughout the audit. We also:

- Identify and assess the risks of material misstatement of the standalone financial statements, whether due to fraud or error, design and perform audit procedures responsive to those risks, and obtain audit evidence that is sufficient and appropriate to provide a basis for our opinion. The risk of not detecting a material misstatement resulting from fraud is higher than for one resulting from error, as fraud may involve collusion, forgery, intentional omissions, misrepresentations, or the override of internal control.
- Obtain an understanding of internal control relevant to the audit in order to design audit procedures that are appropriate in the
 circumstances. Under section 143(3)(i) of the Act, we are also responsible for expressing our opinion on whether the company
 has adequate internal financial controls with reference to financial statements in place and the operating effectiveness of such
 controls.
- Evaluate the appropriateness of accounting policies used and the reasonableness of accounting estimates and related disclosures
 made by management.
- Conclude on the appropriateness of management's use of the going concern basis of accounting and, based on the audit evidence obtained, whether a material uncertainty exists related to events or conditions that may cast significant doubt on the Company's ability to continue as a going concern. If we conclude that a material uncertainty exists, we are required to draw attention in our auditor's report to the related disclosures in the standalone financial statements or, if such disclosures are inadequate, to modify our opinion. Our conclusions are based on the audit evidence obtained up to the date of our auditor's report. However, future events or conditions may cause the Company to cease to continue as a going concern.
- Evaluate the overall presentation, structure and content of the standalone financial statements, including the disclosures, and whether the standalone financial statements represent the underlying transactions and events in a manner that achieves fair presentation.

Materiality is the magnitude of misstatements in the standalone financial statements that, individually or in aggregate, makes it probable that the economic decisions of a reasonably knowledgeable user of the financial statements may be influenced. We consider quantitative materiality and qualitative factors in (i) planning the scope of our audit work and in evaluating the results of our work; and (ii) to evaluate the effect of any identified misstatements in the financial statements.

We communicate with those charged with governance regarding, among other matters, the planned scope and timing of the audit and significant audit findings, including any significant deficiencies in internal control that we identify during our audit.

We also provide those charged with governance with a statement that we have complied with relevant ethical requirements regarding independence, and to communicate with them all relationships and other matters that may reasonably be thought to bear on our independence, and where applicable, related safeguards.

From the matters communicated with those charged with governance, we determine those matters that were of most significance in the audit of the standalone financial statements of the current period and are therefore the key audit matters. We describe these matters in our auditor's report unless law or regulation precludes public disclosure about the matter or when, in extremely rare circumstances, we determine that a matter should not be communicated in our report because the adverse consequences of doing so would reasonably be expected to outweigh the public interest benefits of such communication.

Report on Other Legal and Regulatory Requirements

- (1) As required by the Companies (Auditor's Report) Order, 2020 ("the Order") issued by the Central Government of India in terms of section 143(11) of the Act, we give in "Annexure 1", a statement on the matters specified in paragraphs 3 and 4 of the Order, to the extent applicable.
- (2) As required by section 143(3) of the Act, we report that:
 - (a) We have sought and obtained all the information and explanations which to the best of our knowledge and belief were necessary for the purposes of our audit;





- (b) In our opinion, proper books of account as required by law have been kept by the Company and its Joint Operation so far as it appears from our examination of those books;
- (c) The Balance Sheet, the Statement of Profit and Loss including Other Comprehensive Income, Statement of Changes in Equity, and the Statement of Cash Flows dealt with by this report are in agreement with the books of account;
- (d) In our opinion, the aforesaid standalone financial statements comply with the Ind AS specified under section 133 of the Act;
- (e) On the basis of the written representations received from the directors as on March 31, 2023, and taken on record by the Board of Directors, none of the directors is disqualified as on March 31, 2023 from being appointed as a director in terms of section 164(2) of the Act;
- (f) With respect to the adequacy of the internal financial controls with reference to financial statements of the Company and the operating effectiveness of such controls, we give our separate report in "Annexure 2".
- (g) With respect to the other matters to be included in the Auditor's Report in accordance with the requirements of section 197(16) of the Act, as amended:
 - In our opinion and to the best of our information and according to the explanations given to us, the remuneration paid by the Company to its directors during the year is in accordance with the provisions of section 197 of the Act.
- (h) With respect to the other matters to be included in the Auditor's Report in accordance with Rule 11 of the Companies (Audit and Auditors) Rules, 2014, in our opinion and to the best of our information and according to the explanations given to us:
 - (i) The Company has disclosed the impact of pending litigations on its financial position in its standalone financial statements Refer Note 35(a) on Contingent Liabilities to the standalone financial statements;
 - (ii) The Company has made provision, as required under the applicable law or accounting standards, for material foreseeable losses, if any, on long-term contracts including derivative contracts;
 - (iii) There has been no delay in transferring amounts, required to be transferred, to the Investor Education and Protection Fund by the Company.
 - (iv) (a) The Management has represented that, to the best of its knowledge and belief, no funds (which are material either individually or in the aggregate) have been advanced or loaned or invested (either from borrowed funds or share premium or any other sources or kind of funds) by the Company to or in any other person or entity, including foreign entities ("Intermediaries"), with the understanding, whether recorded in writing or otherwise, that the Intermediary shall, directly or indirectly lend or invest in other persons or entities identified in any manner whatsoever by or on behalf of the Company ("Ultimate Beneficiaries") or provide any guarantee, security or the like on behalf of the Ultimate Beneficiaries.
 - (b) The Management has represented, that, to the best of its knowledge and belief, no funds (which are material either individually or in the aggregate) have been received by the Company from any person or entity, including foreign entities ("Funding Parties"), with the understanding, whether recorded in writing or otherwise, that the Company shall, directly or indirectly, lend or invest in other persons or entities identified in any manner whatsoever by or on behalf of the Funding Party ("Ultimate Beneficiaries") or provide any guarantee, security or the like on behalf of the Ultimate Beneficiaries.
 - (c) Based on the audit procedures that has been considered reasonable and appropriate in the circumstances, nothing has come to our notice that has caused us to believe that the representations under sub-clause (i) and (ii) of Rule 11(e) contain any material misstatement.
 - (v) As stated in Note 35(c) to the standalone financial statements:
 - (a) The final dividend proposed in the previous year, declared and paid by the Company during the year is in accordance with section 123 of the Companies Act 2013 to the extent it applies to payment of dividend.
 - (b) The Board of Directors of the Company have proposed final dividend for the year which is subject to the approval of the members at the ensuing Annual General Meeting. The amount of dividend proposed is in accordance with section 123 of the Act as applicable.
 - (vi) As proviso to rule 3(1) of the Companies (Accounts) Rules, 2014 is mandatory only w.e.f. April 1, 2023, for the Company, reporting under this clause is not applicable.

For BGJC & Associates LLP Chartered Accountants ICAI Firm Registration No. 003304N/N500056

Pranav Jain Partner Membership No. 098308

UDIN: 23098308BGVLRF8758

Place : New Delhi Date : May 18, 2023





ANNEXURE 1 TO THE INDEPENDENT AUDITOR'S REPORT

[Referred to in paragraph 1 under 'Report on Other Legal and Regulatory Requirements' in the Independent Auditor's Report of even date to the members of Vindhya Telelinks Limited on the standalone financial statements for the year ended March 31, 2023]

To the best of our information and according to the information, explanations, and written representations provided to us by the Company and the books of account and other records examined by us in the normal course of audit we report that:

- (i) In respect of the Company's Property, Plant and Equipment and Intangible assets:
 - (a) (A) The Company has maintained proper records showing full particulars, including quantitative details and situation of property, plant and equipment and relevant details of right of use assets and investment property.
 - (B) The Company has maintained proper records showing full particulars of intangible assets.
 - (b) The property, plant and equipment, right of use assets and investment property have been physically verified by the management during the year and no material discrepancies were noticed on such verification. In our opinion, the frequency of physical verification is reasonable having regard to the size of the Company and the nature of its assets.
 - (c) The title deeds of all the immovable properties including investment properties held by the Company (other than properties where the Company is the lessee and the lease agreements are duly executed in favour of the lessee) disclosed in the financial statements are held in the name of the Company.
 - (d) The Company has not revalued its Property, Plant and Equipment (and Right of Use assets) or intangible assets during the year.
 - (e) No proceedings have been initiated or are pending against the Company for holding any benami property under the Benami Transactions (Prohibition) Act, 1988 (45 of 1988) and rules made thereunder. Accordingly, reporting under clause 3(i)(e) of the Order is not applicable to the Company.
- (ii) (a) The inventories except underground optical fibre cable network built by the Company under IP-1 License have been physically verified by the management at reasonable intervals during the year. Underground optical fibre cable network built by the Company under IP-1 License has been verified from the inspection/acceptance testing (AT) reports. No material discrepancies were noticed on physical verification.
 - (b) The Company has a working capital limit in excess of Rs 5 crore sanctioned by banks based on the security of current assets during the year. The quarterly statements, in respect of the working capital limits have been filed by the Company with such banks and such statements are in agreement with the books of account of the Company for the respective periods.
- (iii) The Company has not made any investment in, provided any guarantee or security or granted any loans or advances in the nature of loans, secured or unsecured to companies, firms, Limited Liability Partnerships (LLPs). The Company has granted interest free loans to its employees as per Company's established policy during the year.
 - (a) The Company has not made any investment in, provided any guarantee or security or granted any loans or advances in the nature of loans, secured or unsecured to companies, firms, Limited Liability Partnerships (LLPs) or any other entity during the year. Accordingly, reporting under clause 3(iii) (a) of the Order is not applicable to the Company.
 - (b) The terms and conditions of the grant of loans or advances in nature of loans during the year are, prima facie, not prejudicial to the interest of the Company.
 - (c) In respect of loans granted by the Company, the schedule of repayment of principal has been stipulated and the repayments of principal are regular.
 - (d) There is no overdue amount in respect of loans granted to such employees.
 - (e) No loans or advances in the nature of loans granted by the Company which have fallen due during the year, have been renewed or extended or fresh loans granted to settle the over dues of existing loans given to the same parties.
 - (f) The Company has not granted any loans or advances in the nature of loans, which are repayable on demand or without specifying any terms or period of repayment.
- (iv) In our opinion, and according to the information and explanations given to us, the Company has complied with the provisions of section 185 and section 186 of the Act in respect of loans, investments, guarantees and security, as applicable.
- (v) The Company has not accepted any deposits and there are no amounts which have been considered as deemed deposit within the meaning of sections 73 to 76 of the Act and the Companies (Acceptance of Deposits) Rules, 2014 (as amended). Accordingly, reporting under clause 3(v) of the Order is not applicable to the Company.

MP BIRLA GROUP

(vi) We have broadly reviewed the books of account maintained by the Company in respect of products where maintenance of cost records has been specified by the Central Government under sub-section (1) of section 148 of the Act and the rules framed there under and are of the opinion that, prima facie, the prescribed accounts and records have been made and maintained. However, we have not made a detailed examination of the cost records with a view to determine whether they are accurate or complete.

- (vii) (a) In our opinion, and according to the information and explanations given to us, the Company is regular in depositing undisputed statutory dues including goods and services tax, provident fund, employees' state insurance, income-tax, salestax, service tax, duty of customs, duty of excise, value added tax, cess and other material statutory dues, as applicable, with the appropriate authorities. Further, no undisputed amounts payable in respect thereof were outstanding at the year-end for a period of more than six months from the date they became payable.
 - (b) According to the information and explanations given to us, there are no statutory dues referred in sub-clause (a) which have not been deposited with the appropriate authorities on account of any dispute except for the following:

Name of the statute	Nature of dues	Gross Amount (₹ in lakhs)	Period to which the amount relates	Forum where dispute is pending
The Madhya Pradesh Municipal Corporation Act, 1956	Property tax	335.11	F.Y. 2003-04 to F.Y. 2022-23	M.P. High Court

- (viii) According to the information and explanations given to us, no transactions were surrendered or disclosed as income during the year in the tax assessments under the Income Tax Act, 1961 (43 of 1961) which have not been recorded in the books of accounts.
- (ix) (a) According to the information and explanations given to us, the Company has not defaulted in repayment of its loans or borrowings or in the payment of interest thereon to any lender.
 - (b) According to the information and explanations given to us including confirmations received from banks and other lenders and written representation received from the management of the Company, and on the basis of our audit procedures, we report that the Company has not been declared a willful defaulter by any bank or financial institution or other lender.
 - (c) In our opinion and according to the information and explanations given to us, money raised by way of term loans were applied for the purposes for which these were obtained.
 - (d) In our opinion and according to the information and explanations given to us, and on an overall examination of the financial statements of the Company, funds raised by the Company on short term basis have not been utilised for long term purposes.
 - According to the information and explanations given to us and on an overall examination of the financial statements of the Company, the Company has not taken any funds from any entity or person on account of or to meet the obligations of its subsidiaries, associates or joint ventures.
 - According to the information and explanations given to us, the Company has not raised any loans during the year on the pledge of securities held in its subsidiaries, joint ventures or associate companies.
- The Company has not raised any money by way of initial public offer or further public offer (including debt instruments). (x) during the year. Accordingly, reporting under clause 3(x)(a) of the Order is not applicable to the Company.
 - (b) According to the information and explanations given to us, the Company has not made any preferential allotment or private placement of shares or (fully, partially or optionally) convertible debentures during the year. Accordingly, reporting under clause 3(x)(b) of the Order is not applicable to the Company.
- To the best of our knowledge and according to the information and explanations given to us, no material fraud by the (xi) (a) Company or on the Company has been noticed or reported during the period covered by our audit.
 - (b) No report under section 143(12) of the Act has been filed with the Central Government for the period covered by our audit.
 - (c) According to the information and explanations given to us including the written representation made to us by the management of the Company, there are no whistle-blower complaints received by the Company during the year.
- (xii) The Company is not a Nidhi Company and the Nidhi Rules, 2014 are not applicable to it. Accordingly, reporting under clause 3(xii) of the Order is not applicable to the Company.
- (xiii) In our opinion and according to the information and explanations given to us, all transactions entered into by the Company with the related parties are in compliance with sections 177 and 188 of the Act, where applicable. Further, the details of such related party transactions have been disclosed in the standalone financial statements, as required under Indian Accounting Standard (Ind AS) 24, Related Party Disclosures specified in Companies (Indian Accounting Standards) Rules 2015, as amended as prescribed under section 133 of the Act.





- In our opinion and according to the information and explanations given to us, the Company has an internal audit system as (xiv) (a) required under section 138 of the Act which is commensurate with the size and nature of its business.
 - (b) We have considered the reports issued by the Internal Auditors of the Company till date for the period under audit.
- (xv) According to the information and explanation given to us, the Company has not entered into any non-cash transactions with its directors or persons connected with them and accordingly, provisions of section 192 of the Act are not applicable to the Company.
- (xvi) The Company is not required to be registered under section 45-IA of the Reserve Bank of India Act, 1934. Accordingly, reporting under clause 3(xvi) (a) and (b) of the Order is not applicable to the Company.
 - The Company is not a Core Investment Company and there are no Core Investment Companies in the Group, Accordingly, reporting under clause 3(xvi) (c) and (d) of the Order is not applicable to the Company.
- (xvii) The Company has not incurred any cash loss in the current as well as the immediately preceding financial year.
- (xviii) There has been no resignation of the statutory auditors during the year. Accordingly, reporting under clause 3(xviii) of the Order is not applicable to the Company.
- (xix) On the basis of the financial ratios, ageing and expected dates of realisation of financial assets and payment of financial liabilities, other information accompanying the financial statements and our knowledge of the Board of Directors and Management plans and based on our examination of the evidence supporting the assumptions, nothing has come to our attention, which causes us to believe that any material uncertainty exists as on the date of the audit report indicating that Company is not capable of meeting its liabilities existing at the date of balance sheet as and when they fall due within a period of one year from the balance sheet date. We, however, state that this is not an assurance as to the future viability of the Company. We further state that our reporting is based on the facts up to the date of the audit report and we neither give any guarantee nor any assurance that all liabilities falling due within a period of one year from the balance sheet date, will get discharged by the Company as and when they fall due.
- (xx) (a) There are no unspent amounts towards Corporate Social Responsibility (CSR) on other than ongoing projects requiring a transfer to a Fund specified in Schedule VII of the Companies Act, 2013 in compliance with second proviso to sub-section (5) of Section 135 of the Act. Accordingly, reporting under clause 3(xx)(a) of the Order is not applicable to the Company.
 - (b) The Company has transferred the remaining unspent amount under sub-section (5) of section 135 of the Act, in respect of ongoing project, within a period of 30 days from the end of financial year to a special account in compliance with the provision of sub-section (6) of section 135 of the Act.
- (xxi) The reporting under clause (xxi) is not applicable in respect of audit of standalone financial statements of the Company. Accordingly, no comment has been included in respect of said clause under this report.

For BGJC & Associates LLP Chartered Accountants

ICAI Firm Registration No. 003304N/N500056

Partner Membership No. 098308 UDIN: 23098308BGVLRF8758

Pranav Jain

Date: May 18, 2023 Place: New Delhi



ANNEXURE 2 TO THE INDEPENDENT AUDITOR'S REPORT

[Referred to in paragraph 2 under 'Report on Other Legal and Regulatory Requirements' in the Independent Auditor's Report of even date to the members of Vindhya Telelinks Limited on the standalone financial statements for the year ended March 31, 2023]

Report on the Internal Financial Controls over Financial Reporting under Clause (i) of Sub-section 3 of Section 143 of the Companies Act, 2013 ("the Act")

We have audited the internal financial controls over financial reporting of Vindhya Telelinks Limited ("the Company") as of March 31, 2023 in conjunction with our audit of the standalone financial statements of the Company for the year ended on that date.

Management's Responsibility for Internal Financial Controls

The Company's management is responsible for establishing and maintaining internal financial controls based on the internal control over financial reporting criteria established by the Company considering the essential components of internal control stated in the Guidance Note on Audit of Internal Financial Controls Over Financial Reporting issued by the Institute of Chartered Accountants of India ("ICAI"). These responsibilities include the design, implementation and maintenance of adequate internal financial controls that were operating effectively for ensuring the orderly and efficient conduct of its business, including adherence to company's policies, the safeguarding of its assets, the prevention and detection of frauds and errors, the accuracy and completeness of the accounting records, and the timely preparation of reliable financial information, as required under the Act.

Auditors' Responsibility

Our responsibility is to express an opinion on the Company's internal financial controls over financial reporting based on our audit. We conducted our audit in accordance with the Guidance Note on Audit of Internal Financial Controls Over Financial Reporting (the "Guidance Note") and the Standards on Auditing specified under section 143(10) of the Act to the extent applicable to an audit of internal financial controls, both issued by the ICAI. Those Standards and the Guidance Note require that we comply with ethical requirements and plan and perform the audit to obtain reasonable assurance about whether adequate internal financial controls over financial reporting was established and maintained and if such controls operated effectively in all material respects.

Our audit involves performing procedures to obtain audit evidence about the adequacy of the internal financial controls system over financial reporting and their operating effectiveness. Our audit of internal financial controls over financial reporting included obtaining an understanding of internal financial controls over financial reporting, assessing the risk that a material weakness exists, and testing and evaluating the design and operating effectiveness of internal control based on the assessed risk. The procedures selected depend on the auditor's judgement, including the assessment of the risks of material misstatement of the financial statements, whether due to fraud or error.

We believe that the audit evidence we have obtained is sufficient and appropriate to provide a basis for our audit opinion on the Company's internal financial controls system over financial reporting.

Meaning of Internal Financial Controls Over Financial Reporting

A company's internal financial control over financial reporting is a process designed to provide reasonable assurance regarding the reliability of financial reporting and the preparation of financial statements for external purposes in accordance with generally accepted accounting principles. A company's internal financial control over financial reporting includes those policies and procedures that (1) pertain to the maintenance of records that, in reasonable detail, accurately and fairly reflect the transactions and dispositions of the assets of the company;(2) provide reasonable assurance that transactions are recorded as necessary to permit preparation of financial statements in accordance with generally accepted accounting principles, and that receipts and expenditures of the company are being made only in accordance with authorisations of management and directors of the company; and (3) provide reasonable assurance regarding prevention or timely detection of unauthorised acquisition, use, or disposition of the company's assets that could have a material effect on the financial statements.

Inherent Limitations of Internal Financial Controls Over Financial Reporting

Because of the inherent limitations of internal financial controls over financial reporting, including the possibility of collusion or improper management override of controls, material misstatements due to error or fraud may occur and not be detected. Also, projections of any evaluation of the internal financial controls over financial reporting to future periods are subject to the risk that the internal financial control over financial reporting may become inadequate because of changes in conditions, or that the degree of compliance with the policies or procedures may deteriorate.





Opinion

In our opinion, the Company has, in all material respects, an adequate internal financial controls system over financial reporting and such internal financial controls over financial reporting were operating effectively as at March 31, 2023, based on the internal control over financial reporting criteria established by the Company considering the essential components of internal control stated in the Guidance Note on Audit of Internal Financial Controls Over Financial Reporting issued by the ICAI.

For BGJC & Associates LLP Chartered Accountants ICAI Firm Registration No. 003304N/N500056

> Pranav Jain Partner Membership No. 098308 UDIN: 23098308BGVLRF8758

Date: May 18, 2023 Place: New Delhi



BALANCE SHEET AS AT 31ST MARCH, 2023

	Note No.	As at 1 st March, 2023 (₹ in lakhs)	As at 31 st March, 2022 (₹ in lakhs)
ASSETS		(1111111111111)	(**************************************
(1) NON-CURRENT ASSETS			
(a) Property, Plant and Equipment	2	10523.52	10807.47
(b) Capital Work-in-Progress		2356.78	69.31
(c) Investment Property	3	269.25	274.88
(d) Intangible Assets	4		3.46
(e) Intangible Assets Under Development		7.35	1.23
(f) Financial Assets	_	00404.04	00100.01
(i) Investments	5	20421.81	22169.81
(ii) Other Financial Assets (g) Non-Current Tax Assets	6	1562.17 3801.64	481.69
(g) Non-Current Tax Assets (h) Other Non-Current Assets	7	556.75	2869.62 309.86
Total Non-Current Assets	/	39499.27	36987.33
(2) CURRENT ASSETS		09499.21	
(a) Inventories	8	96111.26	76021.27
(b) Financial Assets	o o	00111120	70021.27
(i) Trade Receivables	9	102680.14	70844.78
(ii) Cash and Cash Equivalents	10	3610.92	419.17
(iii) Bank Balances Other than (ii) above	11	923.90	858.96
(iv) Other Financial Assets	12	4449.47	3018.41
(c) Other Current Assets	13	62343.45	24537.17
Total Current Assets		270119.14	<u> 175699.76</u>
Assets Classified as Held for Sale/Disposal		8.75	
Total Assets		309627.16	212687.09
EQUITY AND LIABILITIES			
EQUITY (a) Fauity Shara Capital	14	1105.00	1185.09
(a) Equity Share Capital (b) Other Equity	15	1185.09 112488.35	99739.04
Total Equity	15	113673.44	100924.13
LIABILITIES		110070.77	100024.10
(1) NON-CURRENT LIABILITIES			
(a) Financial Liabilities			
(i) Borrowings	16	36181.03	17134.51
(ii) Lease Liabilities		567.84	664.22
(iii) Other Financial Liabilities	17	-	10.56
(b) Provisions	18	1168.67	2167.28
(c) Deferred Tax Liabilities (Net)	19	552.66	771.08
Total Non-Current Liabilities		38470.20	20747.65
(2) CURRENT LIABILITIES (a) Financial Liabilities			
(-)	20	29955.35	39251.45
(i) Borrowings (ii) Lease Liabilities	20	96.40	84.06
(iii) Trade Payables	21	30.70	04.00
(A) Total Outstanding Dues of Micro Enterprises and Small		5925.59	2713.82
Enterprises; and			
(B) Total Outstanding Dues of Creditors Other than Micro Ente	erprises	83157.61	32248.18
and Small Enterprises	•		
(iv) Other Financial Liabilities	22	3005.65	1173.72
(b) Other Current Liabilities	23	34029.90	13369.87
(c) Provisions	24	1313.02	2174.21
Total Current Liabilities		157483.52	91015.31
Total Equity and Liabilities		309627.16	212687.09
The accompanying Notes No. 1 to 52 form an integral part of the Financial State	ements		
As per our attached report of even date.	For and on behalf of	of the Board of Dir	ectors
For BGJC & Associates LLP	Harsh V. Lodha	Chairman	
Chartered Accountants	(DIN: 00394094)		
Firm Registration No. 003304N/N500056	, , , , , , , , , , , , , , , , , , ,		
	Y.S. Lodha	Managing	Director & CEO
	(DIN: 00052861)		
Pranav Jain	, /		
Partner	Saurabh Chhajer	Chief Finar	ncial Officer
Membership No. 098308	•		
	Dinesh Kapoor	Company S	Secretary
Place : New Delhi	Place : Satna		- -
		00	
Dated: May 18, 2023	Dated : May 18, 20	23	



STATEMENT OF PROFIT AND LOSS FOR THE YEAR ENDED $31^{\rm ST}$ MARCH, 2023

			the year ended 1 st March, 2023 (₹ in lakhs)	For the year ended 31st March, 2022 (₹ in lakhs)
A	INCOME		(1)	(* 23 2)
	Revenue from Operations	25	290011.06	132394.90
	Other Income	26	1381.13	3100.63
	Total Income		291392.19	135495.53
В	EXPENSES			
	(i) Cost of Raw Materials Consumed		59173.28	35477.34
	(ii) Cost of Materials and Other Contract Expenses	27	199491.06	63285.26
	(iii) Changes in Inventories of Finished Goods and Work-in-Progress, etc.	28	(20503.46)	266.11
	(iv) Employee Benefits Expense	29	11064.73	8747.95
	(v) Finance Costs	30	7311.54	5685.96
	(vi) Depreciation and Amortisation Expenses	31	1772.02	2219.97
	(vii) Other Expenses	32	12730.80	8612.73
	Total Expenses		271039.97	124295.32
С	PROFIT BEFORE TAX		20352.22	11200.21
D	TAX EXPENSE	33		
	(i) Current Tax		5011.80	2640.13
	(ii) Earlier year Tax expense/(written back)		(54.57)	0.06
	(iii) Deferred Tax Charge/(Credit)		(35.37)	99.43
	Total Tax Expense		4921.86	2739.62
Е	PROFIT FOR THE YEAR		15430.36	8460.59
F	OTHER COMPREHENSIVE INCOME			
	(i) Items that will not be re-classified to Profit or Loss			
	(a) Fair Valuation Gain on Equity Instruments through OCI		(1748.00)	5591.54
	(b) Re-measurement Gain of Defined Benefit Plan		92.19	106.78
	(ii) Taxes relating to the above items			
	(a) Equity Instruments through OCI		183.05	(654.75)
	(b) Re-measurement of Defined Benefit Plan		(23.20)	(26.87)
	Total Other Comprehensive Income		(1495.96)	5016.70
G	TOTAL COMPREHENSIVE INCOME FOR THE YEAR		13934.40	13477.29
	(Comprising Profit and Other Comprehensive Income for the year)			
	Earnings per Equity Share (EPS) in Rupees			
	Basic and Diluted EPS (Face Value of ₹ 10/- each)	34	130.20	71.39
The	accompanying Notes No. 1 to 52 form an integral part of the Financial Statements	S.		
Ası	per our attached report of even date.	or and on behal	f of the Board of D	Directors
Cha	BGJC & Associates LLP Hurtered Accountants (In Registration No. 003304N/N500056	łarsh V. Lodha DIN : 00394094)	Chairmar	1
	Ү (I	'.S. Lodha DIN : 00052861)		g Director & CEO
Par	mbership No. 098308	Saurabh Chhajer		ancial Officer
Dla		Dinesh Kapoor Place : Satna	Company	Secretary



CASH FLOW STATEMENT FOR THE YEAR ENDED 31ST MARCH, 2023

			e year ended March, 2023		ne year ended t March, 2022
		(₹ in lakhs)	(₹ in lakhs)	(₹ in lakhs)	(₹ in lakhs)
A.	CASH FLOW FROM OPERATING ACTIVITIES				
	Net Profit Before Tax		20352.22		11200.21
	Adjustments for :				
	Depreciation and Amortisation Expenses	1772.02		2219.97	
	(Profit)/Loss on Disposal of Property, Plant and Equipment (Net)	9.95		(5.15)	
	Provision for Warranty Expenses (Net)	(1089.90)		1388.80	
	Provision for MTM of Derivative Instruments	16.60		(6.37)	
	Unrealised (Gain)/Loss on Foreign Exchange Rate Fluctuations				
	On Borrowings	95.61		(12.06)	
	On Others	(51.76)		(2.44)	
	Allowance for Expected Credit Loss (Net)	(180.37)		(6.25)	
	Interest Income	(136.24)		(801.52)	
	Dividend Income	(849.15)		(778.77)	
	Subsidy Income	-		(992.61)	
	Rent from Investment Property	(54.45)		(52.28)	
	Interest Expense	5864.09		5189.65	
			5396.40		6140.97
	Operating Profit before Change in Assets and Liabilities		25748.62	-	17341.18
	Change in Assets and Liabilities :				
	Increase/(Decrease) in Trade Payables and Provisions	76894.99		(24590.37)	
	Decrease/(Increase) in Trade Receivables/Contract Assets/ Contract Liabilities	(67536.79)		35625.04	
	Decrease/(Increase) in Inventories	(20089.99)		(1269.05)	
	Decrease/(Increase) in Loans and Advances	(5683.45)		(5386.11)	
			(16415.24)		4379.51
	Cash Flow generated from Operations		9333.38	-	21720.69
	Direct Taxes Paid (Net of Refunds)		(5912.45)		(3387.14)
	Net Cash Flow from Operating Activities (A)		3420.93	-	18333.55
B.	CASH FLOWS FROM INVESTING ACTIVITIES				
	Purchase of Property, Plant and Equipment (Including Capital Advances, Capital Work in Progress and Payables against Capital Expenditure)	(3424.03)		(1402.26)	
	Purchase of Intangible Assets (Including Intangible Asset under Development)	(6.12)		(1.23)	
	Proceeds from sale of Property, Plant and Equipment	2.50		20.85	
	(Investment)/Maturity of Bank Deposits	(1109.87)		1067.97	
	Proceeds from Government Grants	482.85		2494.38	
	Rent from Investment Property	54.45		52.28	
	Interest Received	133.92		798.56	
	Dividend Received	849.15		778.77	
	Net Cash Flow from/(used in) Investing Activities (B)		(3017.15)	-	3809.32



			e year ended t March, 2023		e year ended March, 2022
		(₹ in lakhs)	(₹ in lakhs)	(₹ in lakhs)	(₹ in lakhs)
CAS	H FLOW STATEMENT FOR THE YEAR ENDED 31st MARCH, 20	23 (Contd.)			
C.	CASH FLOWS FROM FINANCING ACTIVITIES				
	Proceeds from Long Term Borrowings	29209.94		5188.62	
	Repayment from Long Term Borrowings	(10951.36)		(15996.48)	
	Proceeds from Short Term Borrowings	1720.62		2003.90	
	Repayment from Short Term Borrowings	(10307.69)		(6996.82)	
	Repayment of Lease Liability - Principal (Refer Note No 41)	(84.05)		(54.40)	
	Repayment of Lease Liability - Interest (Refer Note No 41)	(58.84)		(73.67)	
	Interest Paid	(5555.56)		(5159.13)	
	Dividend Paid	(1185.09)		(1185.09)	
	Net Cash Flow from/(used in) Financing Activities (C)		2787.97	_	(22273.07)
	Net Increase/(Decrease) in Cash and Cash Equivalents $(A+B+C)$		3191.75		(130.20)
	Cash and Cash Equivalents at the beginning of the year		419.17		549.37
	Cash and Cash Equivalents at the end of the year		3610.92		419.17
	Components of Cash and Cash Equivalents				_
	Cash on Hand		2.61		4.42
	Cash Credit Account		2279.08		1.75
	Cheques/Drafts on Hand		54.08		283.27
	Balance in Current Accounts		1275.15		129.73
		•	3610.92	_	419.17

- (a) The Cash Flow Statement has been prepared under the 'Indirect method' as set out in Ind AS 7 on 'Statement of Cash Flows'.
- (b) Negative figures have been shown in brackets.
- (c) Movement in the Borrowings for the financial year 2022-23

Particulars	As at 31st	Proceeds	Repayment	Unrealised foreign	As at 31st
	March,			exchange (gain)/	March, 2023
	2022			loss & others	
Long Term Borrowings (Including Current	28649.50	29209.94	10951.36	78.91	46986.99
Maturity of Borrowings)					
Short Term Borrowings	27736.46	1720.62	10307.69	-	19149.39
Total Liabilities from Financing	56385.96	30930.56	21259.05	78.91	66136.38
Activities					

(d) Movement in the Borrowings for the financial year 2021-22

Particulars	As at 31st	Proceeds	Repayment	Unrealised foreign	As at 31st
	March, 2021			exchange (gain)/	March, 2022
				loss & others	
Long Term Borrowings (Including Current	39512.27	5188.62	15996.48	(54.91)	28649.50
Maturity of Borrowings)					
Short Term Borrowings	32730.11	2003.90	6996.82	(0.73)	27736.46
Total Liabilities from Financing Activities	72242.38	7192.52	22993.30	(55.64)	56385.96

As per our attached report of even date.

For BGJC & Associates LLP

Chartered Accountants
Firm Registration No. 003304N/N500056

Partner

Pranav Jain

Membership No. 098308

Place: New Delhi Dated: May 18, 2023 Y.S. Lodha (DIN: 00052861)

For and on behalf of the Board of Directors

Chairman

Managing Director & CEO

Saurabh Chhajer Chief Financial Officer

Dinesh Kapoor Company Secretary

Place: Satna Dated: May 18, 2023

Harsh V. Lodha

(DIN: 00394094)



STATEMENT OF CHANGES IN EQUITY

(a) Equity Share Capital

(₹ in lakhs)

Particulars	Amount
Balance as at 31st March, 2021	1185.09
Balance as at 31st March, 2022	1185.09
Balance as at 31st March, 2023	1185.09

(b) Other Equity

(₹ in lakhs)

Particulars	Reserves and Surplus		ulars Reserves and Surplus		plus	Items of Other Comprehensive Income	Total
	Securities Premium	General Reserve	Retained Earnings	Equity Instruments Fair Value Through Other Comprehensive Income			
Balance as at 31st March, 2021	3889.37	32085.00	49324.11	2148.36	87446.84		
Profit for the year 2021-22	-	-	8460.59	-	8460.59		
Other Comprehensive Income for the year 2021-22	-	-	79.91	4936.79	5016.70		
Dividend on Equity Shares	-	-	(1185.09)	-	(1185.09)		
Balance as at 31st March, 2022	3889.37	32085.00	56679.52	7085.15	99739.04		
Profit for the year 2022-23	-	-	15430.36	-	15430.36		
Other Comprehensive Income for the year 2022-23	-	-	68.99	(1564.95)	(1495.96)		
Dividend on Equity Shares	-	-	(1185.09)	-	(1185.09)		
Balance as at 31st March, 2023	3889.37	32085.00	70993.78	5520.20	112488.35		

Nature and Purpose of Reserve and Surplus

(a) Securities Premium

Securities Premium represents the amount received by the Company over and above nominal value upon issue of equity shares with premium. The securities premium can be utilised in accordance with the provisions of Section 52 and other applicable provisions of the Companies Act, 2013.

(b) General Reserve

The General Reserve represents free reserves being an appropriation of profit/retained earnings and kept aside to meet the future requirements as and when they arise. Mandatory transfer to general reserve is not required under the Companies Act, 2013. As the general reserve is created by transfer from one component of equity to another and is not an item of other comprehensive income, items included in the general reserve are not reclassified subsequently to the Statement of Profit and Loss.

(c) Retained Earnings

Retained Earnings represents the amount of accumulated earnings of the Company.

(d) Other Comprehensive Income (OCI)

OCI represents variation in the amount of equity instruments measured at fair value through other comprehensive income.

Dated: May 18, 2023

For and on behalf of the Board of Directors As per our attached report of even date. For BGJC & Associates LLP Harsh V. Lodha Chairman Chartered Accountants (DIN: 00394094) Firm Registration No. 003304N/N500056 Y.S. Lodha Managing Director & CEO (DIN: 00052861) Pranav Jain Partner Saurabh Chhajer Chief Financial Officer Membership No. 098308 Dinesh Kapoor Company Secretary Place: New Delhi Place: Satna

Dated: May 18, 2023





1. NOTES TO STANDALONE FINANCIAL STATEMENTS FOR THE YEAR ENDED 31ST MARCH, 2023

1.1 Company Overview

Vindhya Telelinks Limited (VTL) ("the Company") is a public limited listed company incorporated under the Companies Act, 1956 (now replaced by the Companies Act, 2013). The Company is engaged in manufacturing and sale of Cables (comprising of telecommunications cables, other types of wires & cables, FRP rods/glass rovings etc.) and Engineering, Procurement and Construction (Turnkey Contracts & Services business). The registered office of the Company is located at Udyog Vihar, P.O. Chorhata, Rewa- 486006 (M.P.), India and its CIN No. is L31300MP1983PLC002134.

The Standalone Financial Statements were approved by the Board of Directors of the Company in their meeting held on 18th May, 2023.

1.2 Basis of Preparation and Presentation

The financial statements of the Company have been prepared in accordance with and to comply in all material aspects with the applicable Indian Accounting Standards (Ind AS) as notified under the relevant provisions of the Companies Act, 2013 ("the Act"), Companies (Indian Accounting Standards) Rules, 2015 and other relevant provisions including Schedule III to the Act as amended from time to time.

The financial statements have been prepared on accrual and going concern basis under historical cost convention, except for the items that have been measured at fair value as required by relevant Ind AS.

Company's financial statements are presented in Indian Rupees, which is also its functional currency. All amounts in the financial statements and accompanying notes are presented in lakhs (Indian Rupees) and have been rounded-off to two decimal place in accordance with the provisions of Schedule III to the Companies Act, 2013 unless stated otherwise.

1.3 Basis of Classification of Current and Non-Current

Assets and Liabilities are classified as either current or non-current as per the Company's normal operating cycle, and other criteria set out in Schedule III of the Companies Act, 2013. Operating cycle for the business activities of the Company covers the duration of the specific project/contract/product line/service including the defect liability period, wherever applicable, and extends up to the realisation of receivables (including retention monies) within the agreed credit period normally applicable to the respective business verticals/segments. Deferred tax assets and deferred tax liabilities are classified as non-current assets and liabilities.

1.4 Use of Estimates & Critical Judgments

The preparation of financial statements in conformity with generally accepted accounting principles in India requires management to make judgments, estimates and assumptions that affect the reported amount of revenue, expenses, assets and liabilities and disclosure of contingent liabilities on the date of the financial statements and the results of operations during the reporting year end. Although these estimates and associated assumptions are based upon historical experiences and various other factors that are considered relevant besides management's best knowledge of current events and actions, actual results could differ from these estimates. The estimates and underlying assumptions are reviewed on a periodic basis. Any revision in the accounting estimates is recognised in the period in which the results are known/materialise.

Significant judgments and key sources of estimation in applying accounting policies are as follows:

(a) Lease Arrangements:

The Company as a lessor enters into certain non-cancellable long term arrangements for passive optical fibre cable networks under IP-1 on Indefeasible Right-of-use Assets (IRU) basis. Considering the nature of arrangements/ agreements and upon assessment of other relevant attributes to such transactions, such IRU's have been disclosed as a finance lease under the applicable Indian Accounting Standard Ind AS-116. Cost of passive optical fibre cable networks under IP-1 is arrived based upon management's best estimation/allocation of material, subcontracting cost and other cost including cost of mitigating risk associated with such networks. Such estimations include fibre/duct to be sold under a specific route, measurement of contract obligations, etc. The estimates and underlying assumptions are reviewed on a periodic basis.

(b) Estimation of Costs for Revenue Recognition:

For the purpose of revenue recognition on fixed price projects based on percentage of completion method, the Company determines the stage of completion of the project. The Company estimates the total cost, contract risks (including the estimates of liquidated damages and other claims), price variation claims, etc. The estimation of costs for fixed price contract is based upon the rates agreed with vendors/ sub contractors and management's best estimates of the costs that is allocated and/or would be incurred based upon the past experience and /or industry risk. These estimates are re-assessed at the end of each period.

(c) Useful lives and residual values of Property, Plant and Equipment

Property, plant and equipment represent a material portion of the Company's asset base. The periodic charge of depreciation is derived after estimating useful life of an asset and expected residual value at the end of its useful life.



The useful lives and residual values of assets are estimated by the management at the time the asset is acquired and reviewed periodically, including at each financial year end. The lives are based on various external and internal factors including historical experience, relative efficiency and operating costs and change in technology.

(d) Defined benefit obligations:

Defined benefit obligations are measured at fair value for financial reporting purposes. Fair value determined by actuary is based on actuarial assumptions. Management judgement is required to determine such actuarial assumptions. Such assumptions are reviewed annually using the best information available with the Management.

1.5 Summary of Significant Accounting policies

(a) Property, Plant and Equipment (PPE)

PPE are stated at cost, net of recoverable taxes, discount, government grants/subsidies and rebates, etc. less accumulated depreciation and impairment loss, if any. Such cost includes purchase price, borrowing cost (if capitalisation criteria are met) and any cost directly attributable to bringing the assets to its working condition for its intended use.

Subsequent costs are included in the asset's carrying amount or recognised as a separate asset, as appropriate, only when it is probable that future economic benefits associated with the item will flow to the Company and the cost of the item can be measured reliably. The carrying amount of any component accounted for as a separate asset is derecognised when replaced.

Spare parts in the nature of PPE are capitalised and depreciated over their remaining useful lives.

Capital work-in-progress comprises of PPE that are not ready for their intended use at the end of reporting period and are carried at cost comprising direct costs, related expenses, other directly attributable costs and borrowing costs (if capitalisation criteria is met).

Gains or losses arising from de-recognition of PPE is measured as the difference between the net disposable proceeds or net realisable value, as the case may be, and the carrying amount of the asset and are recognised in the Statement of Profit and Loss when the asset is derecognised.

Advances paid towards acquisition of PPE and outstanding at each reporting date is classified as capital advances under other non-current assets and the assets not ready to use on or before the reporting date are disclosed under Capital Work-In-Progress (CWIP).

(b) Investment Property

The Company has certain investments in Buildings which are classified as Investment Property as per the requirement of Ind AS 40. The same is held generally to earn rental income or for capital appreciation or both. The Investment Property has been recognised at cost less accumulated depreciation and impairment, if any. The same has been disclosed separately in the financial statements along with requisite disclosure about fair valuation of such Investment Property at the year end.

(c) Intangible Assets

Intangible assets (mainly comprise of license fees and associated implementation costs incurred for Computer Software) are measured initially at cost only when it is probable that future economic benefits associated with the item will flow to the Company and the cost can be measured reliably. After initial recognition, an intangible asset is carried at its cost, less accumulated amortisation and accumulated impairment losses, if any.

(d) Non-Current Assets (or disposal groups) classified as held for sale:

Non-Current Assets held for sale are presented separately in the Balance Sheet when the following criteria are met:

- The Company is committed to selling the asset;
- The assets are available for sale immediately;
- An active plan of sale has commenced; and
- Sale is expected to be completed within 12 months.

Assets held for sale and disposal groups are measured at the lower of their carrying amount and fair value less cost to sell. Assets held for sale are no longer amortised or depreciated.



(e) Depreciation/Amortisation

Depreciation on PPE is provided on straight line method at the rates determined based on the useful lives of respective assets as prescribed in the Schedule II of the Companies Act, 2013 and/or useful life reviewed and assessed by the Company based on technical evaluation of relevant class of assets, as detailed below:

(i)	Buildings	30/ 60 years
	Plant and Equipment	3 to 10 years
	Furniture and Fixtures	10 years
	Vehicles	8 to 10 years
	Office Equipment & Computer	3 years

(ii) Plant and Equipment which were acquired for a specific project are depreciated over the tenure of the project.

Depreciation on fixed assets added/disposed-off/discarded during the year is provided on pro-rata basis with respect to the month of addition/disposal/discarding.

Right-of-use Assets (Land) is amortised on a straight line basis over the period of Lease (99 Years).

Right-of-use Assets (Building under operating Lease) is amortised on a straight line basis over the period of lease term (9 Years).

Intangible Asset is measured at cost and amortised so as to reflect the pattern in which the asset's economic benefits are reasonably expected to flow to the Company. Accordingly, the useful life of Intangible Asset has been estimated as five years.

Depreciation method, useful lives and residual values are reviewed at each financial year end and adjusted, if considered appropriate.

(f) Impairment of Non-Financial Assets

Assessment is done at each reporting date as to whether there is any indication that an asset (PPE and Intangible) may be impaired. If any such indication exists, an estimate of the recoverable amount of the asset/cash generating unit (CGU) is made. Recoverable amount is higher of an asset's or cash generating unit's net selling price and its value in use. Value in use is the present value of estimated future cash flows expected to arise from the continuing use of an asset and from its disposal at the end of its useful life. For the purpose of assessing impairment, the recoverable amount is determined for an individual asset, unless the asset does not generate cash inflows that are largely independent of those from other assets or groups of assets. The smallest identifiable group of assets that generates cash inflows from continuing use that are largely independent of the cash inflows from other assets or groups of assets, is considered as a cash generating unit (CGU). An asset or CGU whose carrying value exceeds its recoverable amount is considered impaired and is written down to its recoverable amount. Assessment is also done at each reporting date as to whether there is any indication that an impairment loss recognised for an asset in prior accounting periods may no longer exist or may have decreased.

(g) Government Grants and Subsidies

Grants and subsidies (including industrial investment promotion incentives linked to fixed capital investment in Property, Plant and Equipment, etc.) from the Government(s) are recognised when there is reasonable assurance that the conditions attached to them will be complied and grants/subsidies will be received. Government subsidies/incentives inextricably based upon and linked to fixed capital investments in Property, Plant and Equipment for setting up a new industrial undertaking or for substantial expansion/technological upgradation/ diversification of an existing industrial undertaking where no repayment is stipulated are deducted to the extent of carrying amount of Property, Plant and Equipment and balance, if any, credited to the Statement of Profit and Loss.

Export benefits availed as per prevalent schemes are considered accrued and accounted for as such in the year in which the goods are exported subject to the condition that there exists no significant uncertainty with regard to their ultimate collection or availment.



(h) Inventories

Inventories are valued as follows:

Raw Materials, Stores and Spare Parts	Lower of cost and net realisable value. Cost is determined on a transaction moving weighted average basis. However, raw materials and other items held for use in the production of inventories are not written down below cost if the finished products in which they will be incorporated are expected to be sold at or above cost.
Traded Goods	Lower of cost and net realisable value. Cost is determined on transaction moving weighted average basis.
Work-in- Progress	Lower of cost and net realisable value. Work in Progress in Cable Segment includes direct materials (determined on a transaction moving weighted average basis), labour and a proportion of overheads. The Valuation of Work in Progress in EPC Segment comprises of materials, Sub-contracting cost and other allocated cost of the respective project / Passive Optical Fibre Cable Network.
Finished Goods	Lower of cost and net realisable value. Cost includes direct materials (determined on a transaction moving weighted average basis), labour and a proportion of manufacturing overheads based on normal operating capacity of relevant production facilities.
Scrap Materials	Estimated Net Realisable value.

Cost comprise all cost of purchase, cost of conversion and other costs incurred in bringing the inventories to their present location and condition. Net realisable value is the estimated selling price in the ordinary course of business, less estimated cost of completion and estimated cost necessary to make the sale.

(i) Fair Value Measurement

The Company measures financial instruments such as investments (other than equity investments in subsidiaries, joint venture and associates) and derivatives at fair value at each balance sheet date.

Fair value is the price that would be received to sell an asset or paid to transfer a liability in an orderly transaction between market participants at the measurement date. The fair value measurement is based on the presumption that the transaction to sell the asset or transfer the liability takes place either:

- (i) In the principal market for the asset or liability, or
- (ii) In the absence of a principal market, in the most advantageous market for the asset or liability to which the Company has access at that date.

All assets and liabilities for which fair value is measured or disclosed in the standalone financial statements are categorised within the fair value hierarchy, described as follows, based on the lowest level input that is significant to the fair value measurement as a whole:

- Level 1- Quoted (unadjusted) market prices in active markets for identical assets or liabilities;
- Level 2- Valuation techniques for which the lowest level input that is significant to the fair value measurement is directly or indirectly observable;
- Level 3- Valuation techniques for which the lowest level input that is significant to the fair value measurement is unobservable.

For the purpose of Fair value disclosure, the Company has determined classes of assets and liabilities on the basis of nature, characteristics and risks of the assets or liabilities and the level of the fair value hierarchy as explained above.

Management determines the policies and procedures for both recurring fair value measurement, such as derivative instruments and unquoted financial assets and for non-recurring measurement, such as assets held for disposal.

(i) Financial Instruments

A financial instrument is any contract that gives rise to a financial asset of one entity and a financial liability or equity instrument of another entity.

(1) Financial Assets

(a) Initial recognition and measurement

All financial assets are recognised initially at fair value. In the case of financial assets not recorded at fair value through profit and loss (FVTPL) transaction costs that are directly attributable to the acquisition or issue of financial assets are adjusted to the fair value on initial recognition. However, trade receivables that does not contain a significant financing component are measured at transaction price.



(b) Subsequent measurement

Financial Assets other than Equity Instruments

(i) Financial Assets Carried at Amortised Cost:

A financial asset is subsequently measured at amortised cost if it is held within a business model whose objective is to hold the asset in order to collect contractual cash flows and the contractual terms of the financial asset give rise on specified dates to cash flows that are solely payments of principal and interest on principal outstanding. Interest income from such financial asset is included in other income using the effective interest rate ("EIR") method.

(ii) Financial Assets at Fair Value through Other Comprehensive Income (FVTOCI):

A financial asset is subsequently measured at fair value through other comprehensive income if it is held within a business model whose objective is achieved by both collecting contractual cash flows and selling financial assets and the contractual terms of the financial asset give rise on specified dates to cash flows that are solely payments of principal and interest on principal outstanding. They are subsequently measured at each reporting date at fair value, with all fair value movements recognised in Other Comprehensive Income (OCI). On Derecognition of the asset, cumulative gain or loss previously recognised in Other Comprehensive Income is reclassified from the OCI to Statement of Profit and Loss.

(iii) Financial Assets at Fair Value through Profit or Loss (FVTPL):

A financial asset which is not classified in any of the above categories is subsequently fair valued through profit and loss.

Equity Instruments

Investment in subsidiaries, Joint Venture Entity and Associates

The Company has accounted for its Investments in Subsidiaries, Joint Venture Entity and Associates at cost less allowance of impairment, if any.

(ii) Other Equity Investments

All other equity investments are measured at fair value. Equity Investments, which are held for trading are classified as Fair value through the Statement of Profit and Loss. For equity investments other than held for trading, the Company has exercised irrevocable option to recognise fair value changes in 'Other Comprehensive Income' ("OCI"). The Company makes such election on an instrument-by-instrument basis for those investments which are strategic and are not intended for sale. If the Company decides to classify an equity instrument as at FVTOCI, then all fair value changes on the instrument, excluding dividends, are recognised in the OCI. On disposal, accumulated gain/ losses on such investments are transferred from OCI to Retained Earnings.

(c) Derecognition of Financial Instruments

The Company derecognises financial assets when the contractual rights to the cash flows from the financial asset expire or it transfers the financial asset and the transfer qualifies for derecognition under Ind AS 109.

(d) Impairment of Financial Assets

The Company assesses at each date of balance sheet whether a financial asset or a group of financial assets is impaired. Ind AS 109 requires expected credit losses to be measured through a loss allowance. The Company determines expected credit losses after taking into account the past history of recovery, risk of default of the counterparty, existing market conditions, etc and after considering all reasonable and supporting information including that which are forward looking, while assessing credit risk. The impairment methodology is applied on individual customer basis and depends on whether there has been a significant increase in the credit risk since initial recognition. The Company reviews its carrying value of investments in subsidiaries, associates and joint ventures, when there is indication for impairment. If the recoverable amount is less than its carrying amount, the impairment loss is accounted for.

(2) Financial Liabilities

(a) Recognition and Initial Measurement:

Financial liabilities are classified, at initial recognition, as at fair value through profit or loss, loans and borrowings, payables or as derivatives, as appropriate. All financial liabilities are recognised initially at fair value and, in the case of loans and borrowings and payables, net of directly attributable transaction costs.



(b) Subsequent Measurement:

Financial liabilities are measured subsequently at amortised cost or FVTPL. A financial liability is classified as FVTPL if it is classified as held-for-trading, or it is a derivative or it is designated as such on initial recognition. Financial liabilities at FVTPL are measured at fair value and net gains and losses, including any interest expense, are recognised in profit or loss. Other financial liabilities are subsequently measured at amortised cost using the effective interest rate method. Interest expense and foreign exchange gains and losses are recognised in profit or loss. Any gain or loss on derecognition is also recognised in the Statement of Profit and Loss.

(c) Derecognition:

A financial liability is derecognised when the obligation under the liability is discharged or cancelled or expires.

(3) Offsetting Financial Instruments:

Financial assets and liabilities are offset and the net amount reported in the balance sheet when there is a legally enforceable right to offset the recognised amounts and there is an intention to settle on a net basis or realise the asset and settle the liability simultaneously.

(4) Derivative Financial Instruments:

The Company enters into derivative financial instruments viz. foreign exchange forward contracts, interest rate swaps and cross currency swaps to manage its exposure to interest rate and foreign exchange rate risks. Derivatives are initially recognised at fair value on the date when the derivative contracts are entered into and are subsequently remeasured to their fair value at the end of each reporting period. The resulting gain or loss is recognised in the Statement of Profit and Loss immediately.

(k) Income Taxes

Tax expense comprises current income tax and deferred tax. Current income tax expense is measured at the amount expected to be paid to the taxation authorities in accordance with the governing provisions of the Income-tax Act, 1961. The tax rates and tax laws used to compute the amount are those that are enacted or substantively enacted, at the reporting date. The Company uses estimates and judgements based on the relevant rulings in the areas of allocation of revenue, costs, allowances and disallowances which are exercised while determining the provisions for Income Tax.

Deferred tax is provided using the balance sheet method on temporary differences between the tax bases of assets and liabilities and their carrying amounts for financial reporting purposes at the reporting date. Deferred tax assets are recognised to the extent that it is probable that taxable profit will be available against which the deductible temporary differences, the carry forward of unused tax credits and unused tax losses can be utilised. Significant management judgement is required to determine the amount of deferred tax assets that can be recognised based upon the likely timing and the level of future taxable profits together with future tax planning strategies. Accordingly, the Company exercises its judgement to reassess the carrying amount of deferred tax assets at the end of reporting period.

Deferred tax assets and liabilities are measured at the tax rates that are expected to apply in the year when the asset is realised or the liability is settled, based on tax rates and tax laws that have been enacted or substantively enacted at the reporting date.

Income tax (Current and Deferred) is recognised in the Statement of Profit and Loss except to the extent it relates to the items recognised directly in equity or other comprehensive income.

Current tax assets and Current tax liabilities are offset, if a legally enforceable right exists to set off the recognised amounts and where it intends either to settle on a net basis, or to realise the asset and settle the liability simultaneously.

(I) Revenue from Contract with Customer

Revenue from contracts with customers is recognised when control of the goods or services are transferred to the customer at an amount that reflects the consideration entitled in exchange for those goods or services.

The Company satisfies a performance obligation and recognises revenue over time, if one of the following criteria is met:

- (i) The Company's performance does not create an asset with an alternate use to the Company and the Company has as an enforceable right to payment for performance completed to date.
- (ii) The Company's performance creates or enhances an asset that the customer controls as the asset is created or enhanced.
- (iii) The customer simultaneously receives and consumes the benefits provided by the Company's performance as the Company performs.

For performance obligations where one of the above conditions are not met, revenue is recognised at the point in time at which the performance obligation is satisfied.



Revenue towards satisfaction of a performance obligation is measured at the amount of transaction price (net of variable consideration) allocated to that performance obligation. The transaction price of the goods sold and services rendered is net of variable consideration. Variable consideration includes volume discounts, price variations, liquidated damages, incentives, etc. The Company estimates the variable consideration with respect to above based on an analysis of accumulated historical experience and also underlying contractual terms and conditions. Revenue is recognized to the extent it is probable that the economic benefits will flow to the Company and the revenue and costs, if applicable, can be measured reliably. Taxes (GST) collected on behalf of the government are excluded from revenue.

Revenue from Sale of Goods

Performance obligation in case of Revenue from sale of goods is satisfied at a point in time and is recognised when control of goods is transferred to the customers. Generally, control is transferred upon shipment of goods to the customer or when the goods is made available to the customer, provided transfer of title to the customer occurs and the Company has not retained any significant risks of ownership or future obligations with respect to the goods shipped.

Revenue from Turnkey Projects/ Contracts

Performance Obligation in case of revenue from Turnkey Projects/Contracts is satisfied over the period of time, since the customer controls the assets as they are created and the Company has enforceable right to payment for performance completed to date. Revenue from Turnkey Projects/Contracts, where the outcome can be estimated reliably is recognised under the percentage of completion method by reference to the stage of completion of contract activity. The stage of completion is determined on the basis of work certified which is based upon Company's effort or input to the satisfaction of performance obligation. The estimates of contract costs and the revenue thereon are reviewed periodically by the management and the cumulative effect of any changes in the estimates, if any, is recognised in the period in which such changes are determined. Where it is probable that contract expenses will exceed total revenue from a contract, the expected loss is recognised immediately as an expense in the Statement of Profit and Loss.

If contract revenue recognised is in excess of interim/progressive billing, the same is recognised as "Contract Assets". Similarly, if interim/progressive billing exceeds contract revenue, the same is recognised as "Contract Liabilities". Prepayments from customers are recognised as liabilities. Retention money receivable from project customers does not contain any significant financing element, these are retained for satisfactory performance of the contract.

Revenue from turnkey projects/contracts executed under joint operations (in terms of Ind AS-111 "Joint Arrangements"), is recognised on the same basis as adopted in respect of contracts independently executed by the Company.

Export benefits availed as per the prevalent schemes are accrued each year in which the goods are exported and when no significant uncertainty exist regarding the ultimate collection.

Revenue from Sale of IRU networks are recognised as per Accounting Policy given in note no. 1.5(p).

Services Income (mainly on account of operation and maintenance of IRU networks) is recognised over the period as per the terms and conditions of the contract.

Interest income is recognised on time proportion basis. Dividend income is recognised when the right to receive payment is established.

(m) Borrowing Costs

Borrowing costs directly attributable to the acquisition, construction, production or development of qualifying assets, which are assets that necessarily take a substantial period of time to get ready for their intended use or sale, are added to the cost of those assets, until such time the assets are substantially ready for their intended use or sale. All other borrowing costs are recognised in Statement of Profit and Loss in the period in which they are incurred. Transaction cost in respect of long term borrowing are amortised over the tenure of respective loans using Effective Interest Rate (EIR) method.

(n) Provisions, Contingent Liabilities and Contingent Assets

The Company recognises a provision when there is a present obligation as a result of past event that probably requires an outflow of resources and reliable estimates can be made of the amount of obligation. The provisions are reviewed at the end of each reporting period and are adjusted to reflect the current best estimates. The timing of recognition requires application of judgement to existing facts and circumstances which may be subject to change. A disclosure of contingent liability is made when there is possible obligation or a present obligation that will probably not require outflow of resources or where a reliable estimate of the obligation cannot be made. Where there is a possible obligation or a present obligation and likelihood of outflow of resources is remote, no provision or disclosure is made.

Provision for warranty related costs are recognised when the terms and conditions attached to and forming part of the executed portion of the contract of sale of products and/ or providing of services or both are assessed to have underlying obligations to be met during the warranty period. The estimate of such warranty costs is revised annually.

Contingent assets are not recognised but disclosed in the financial statements, where economic inflow is probable.



(o) Operating Segment

The identification of operating segment is consistent with performance assessment and resource allocation by the chief operating decision maker. An operating segment is a component of the Company that engage in business activities from which it may earn revenues and incur expenses (including transactions with any other components of the Company) and for which discrete financial information is available. Operating segments of the Company comprises two segments i.e. Cables and Engineering, Procurement & Construction (EPC). All operating segments are reviewed regularly by the chief operating decision maker to make decisions about resources to be allocated to the segments and assesses their performance.

(p) Employee Benefits

Defined Contribution Plan

Contribution to approved Superannuation Fund as per Company's scheme and Employee's Regional Provident Fund is recognised as an expense in the Statement of Profit and Loss for the year when the employee renders the related service.

Defined Benefit Plan

Gratuity, Pension and Compensated Absences benefits, payable as per Company's schemes are considered as defined benefit schemes and are charged to Statement of Profit and Loss on the basis of actuarial valuation carried out at the end of each financial year by independent actuaries using Projected Unit Credit Method. For the purpose of presentation of defined benefit plans, the allocation between short term and long term provisions is made as determined by the independent actuaries. Actuarial gains and losses are recognised in the Other Comprehensive Income except actuarial gains and losses on compensated absences benefits which are charged to the Statement of Profit and Loss.

The Provident fund Contribution, other than Contribution to Employee's Regional Provident Fund is made to an approved trust administered by the trustees. The Company has its representation on the board of trust. The Company is liable for any shortfall, if any, in the fund asset based on the government specified minimum rates of return and the same is recognised as an expense in the Statement of Profit and Loss.

Ex-gratia or other amount disbursed on account of selective employees separation scheme or otherwise are charged to Statement of Profit and Loss as and when incurred/determined.

(q) Leases

Where the Company is the Lessee:

The Company's lease asset classes primarily consist of leases for land and building. The Company, at the inception of a contract, assesses whether the contract is a lease or not a lease. A contract is, or contains, a lease if the contract conveys the right to control the use of an identified asset for a time in exchange for a consideration. The Company has elected not to recognise Right-of-use Assets and lease liabilities for short-term leases that have a lease term of 12 months or less and leases of low-value assets and the corresponding lease rental paid are directly charged to the Statement of Profit and Loss account. The Company recognises the lease payments associated with these leases as an expense over the lease term. The Company recognises a Right-of-use Asset and a lease liability at the lease commencement date. The Right-of-use asset is initially measured at cost, which comprises the initial amount of the lease liability adjusted for any lease payments made at or before the commencement date, plus any initial costs incurred. The Right-of-use Asset is subsequently depreciated using the straight-line method from the commencement date to the end of the lease term. The lease liability is initially measured at the present value of the lease payments that are not paid at the commencement date, discounted using the Company's incremental borrowing rate. Subsequently, lease liabilities are measured on amortised cost basis.

Where the Company is the Lessor:

Lease under which the Company does not transfer substantially all the risks and benefits of ownership of the asset is classified as operating lease. Assets subject to operating lease are included in Investment Property. Lease income from operating lease is recognised in the Statement of Profit and Loss on a straight line basis over the lease term. Costs including depreciation are recognised as an expense in the Statement of Profit and Loss.

Finance lease transactions (including Indefeasible Right-of-use Assets (IRU) Networks) where control, significant risks and rewards incidental to ownership are effectively transferred /term of the lease covers the estimated economic useful life of the concerned IRU networks, are recognised as outright sales. Profit or Loss resulting from outright sales of IRU networks is recognised in the Statement of Profit and Loss immediately. Finance income, if any, is recognised over the lease term. Initial direct cost such as legal costs, brokerage costs etc. are recognised in the statement of Profit and Loss at the commencement of lease term.

VTL



(r) Interest in Joint Operations

A Joint Operation is a Joint Arrangement where the parties/venturers have contractual agreed rights and obligations rather than legal structure of the Joint Arrangement. When a Company undertakes its activities under Joint Operations, the Company as a Joint Operator recognise its interest in jointly held assets, liabilities, revenue and expenses of Joint Operations and incorporate it in the financial statements under the appropriate headings.

(s) Foreign Currency Transactions/Translations

Transactions in foreign currencies are initially recorded in the functional currency, by applying to the foreign currency amount the exchange rate between the functional currency and the foreign currency at the date of the transaction. Foreign currency monetary items are translated into functional currency using the exchange rate prevailing at the reporting date.

Exchange differences arising on the settlement of monetary items or on translating monetary items at the exchange rates different from those at which they were initially recorded during the year, or reported in previous financial statements, are recognised as income or expenses in the year in which they arise.

(t) Segment Reporting - Identification of Segments:

An operating segment is a component of the Company that engages in business activities from which it may earn revenues and incur expenses, whose operating results are regularly reviewed by the Company's Chief Operating Decision Maker ("CODM") to make decisions for which discrete financial information is available. Based on the management approach as defined in Ind AS 108, the CODM evaluates the Company's performance and allocates resources based on an analysis of various performance indicators by business segments and geographic segments.

(u) Earnings Per Share

Basic earnings per share are calculated by dividing the net profit or loss for the year attributable to equity shareholders of the Company by the weighted average number of the equity shares outstanding during the year.

For the purpose of calculating diluted earnings per share, net profit or loss attributable to equity shareholders of the Company and the weighted average number of shares outstanding during the year is adjusted for the effect of all dilutive potential equity shares.

(v) Cash and Cash Equivalents

Cash and Cash equivalent for the purpose of cash flow statement comprise cash on hand, cheques in hand, demand deposits with banks and short-term investments with an original maturity of three months or less from the date of acquisition, which are subject to an insignificant risk of change in value. Cash and Cash Equivalents consists of balances with banks which are unrestricted for withdrawal and uses.

1.6 Recent Accounting Pronouncements

The Ministry of Corporate Affairs, Government of India has recently notified the Companies (Indian Accounting Standards) Amendment Rules, 2023 vide a notification dated 31st March, 2023 and made the amended Rules effective for compliance in respect of annual periods beginning on or after 1st April, 2023. Based on preliminary assessment of the notified amendments, the Company is of prima facie view that these are not likely to have any material impact in the preparation, disclosure and presentation of financial statements upon compliance from the effective date.



2. PROPERTY, PLANT AND EQUIPMENT

(₹ in lakhs)

Particulars	Freehold Land	Right- of-Use Assets (Land)	Buildings	Right- of-Use Assets (Building)	Plant and Equipment	Office Equip- ment	Furniture and Fixtures	Vehicles	Total
Gross Block									
As at 31st March, 2021	113.18	33.38	2568.21	994.02	17234.66	534.17	211.12	304.21	21992.95
Additions during the year 2021-22	-	-	50.74	-	755.20	13.82	2.76	-	822.52
Deletions/Adjustments during the year 2021-22	-	-	111.82	68.71	1441.20	45.56	3.09	-	1670.38
As at 31st March, 2022	113.18	33.38	2507.13	925.31	16548.66	502.43	210.79	304.21	21145.09
Additions during the year 2022-23	-	-	21.01	-	1663.24	254.83	-	43.94	1983.02
Deletions/Adjustments during the year 2022-23	-	-	-	-	502.14	78.59	0.02	13.47	594.22
As at 31st March, 2023	113.18	33.38	2528.14	925.31	17709.76	678.67	210.77	334.68	22533.89
Accumulated Depreciation									
As at 31st March, 2021	-	3.40	276.92	202.49	7061.91	445.27	89.22	149.36	8228.57
Depreciation for the year 2021-22	-	0.68	76.25	103.74	1901.79	52.56	21.79	36.88	2193.69
Deletions/Adjustments during the year 2021-22	-	-	-	-	40.40	42.21	2.03	-	84.64
As at 31st March, 2022	-	4.08	353.17	306.23	8923.30	455.62	108.98	186.24	10337.62
Depreciation for the year 2022-23	-	0.68	71.66	100.39	1469.32	66.06	19.08	35.74	1762.93
Deletions/Adjustments during the year 2022-23	-	-	-	-	0.24	77.27	-	12.67	90.18
As at 31st March, 2023	-	4.76	424.83	406.62	10392.38	444.41	128.06	209.31	12010.37
Net Block	'		'						•
As at 31st March, 2022	113.18	29.30	2153.96	619.08	7625.36	46.81	101.81	117.97	10807.47
As at 31 st March, 2023	113.18	28.62	2103.31	518.69	7317.38	234.26	82.71	125.37	10523.52

Notes:

- (i) Refer Note No. 16 and 20 for details of mortgage/hypothecations of Property, Plant and Equipment towards security to lenders.
- (ii) Adjustments in Plant & Equipment during the year of ₹ 482.85 lakhs (₹ 1501.77 lakhs) is on account of subsidy disbursed/ sanctioned under Industrial Investment Promotion Incentive Schemes linked to Fixed Capital Investment in Property, Plant and Equipment etc.



3. INVESTMENT PROPERTY

(₹ in lakhs)

Particulars	Buildings
Gross Block	
As at 31st March, 2021	308.64
As at 31st March, 2022	308.64
As at 31st March, 2023	308.64
Accumulated Depreciation	
As at 31st March, 2021	28.13
Depreciation for the year 2021-22	5.63
As at 31st March, 2022	33.76
Depreciation for the year 2022-23	5.63
Deletions/Adjustments during the year 2022-23	-
As at 31st March, 2023	39.39
Net Block	
As at 31st March, 2022	274.88
As at 31st March, 2023	269.25
Fair Value	
As at 31st March, 2022	1928.09
As at 31st March, 2023	2073.88

Fair Value is determined by a registered valuer as defined under rule 2 of Companies (Registered Valuers & Valuation) Rules, 2017. The fair value measurement is categorised in Level-2 of fair value hierarchy.

(₹ in lakhs)

Information regarding Income and Expenditure relating to Investment Property	Year ended 31 st March, 2023	
Rental Income derived from Investment Property	54.45	52.28
Less: Direct Operating Expenses (including Repairs and Maintenance) for earning rental income	0.86	0.50
Less: Depreciation	5.63	2.32
Profit arising from Investment Property	47.96	49.46

4. INTANGIBLE ASSETS

(₹ in lakhs)

Particulars	Computer Software
Gross Block	
As at 31st March, 2021	103.27
As at 31st March, 2022	103.27
As at 31st March, 2023	103.27
Accumulated Amortisation	
As at 31st March, 2021	79.16
Amortisation for the year 2021-22	20.65
As at 31st March, 2022	99.81
Amortisation for the year 2022-23	3.46
As at 31st March, 2023	103.27
Net Block	
As at 31st March, 2022	3.46
As at 31st March, 2023	-

As at

As at



5.

		31 st March, 2023 (₹ in lakhs)	31st March, 2022 (₹ in lakhs)
INV	/ESTMENTS (NON-CURRENT)		
Inv	estments in Equity Instruments		
(a)	Investments carried at Cost		
	Investments in Wholly Owned Subsidiary Companies		
	Unquoted - Fully Paid up Equity Shares of ₹ 10/- each		
	1,52,50,200 (1,52,50,200) August Agents Limited	1525.02	1525.02
	1,50,00,200 (1,50,00,200) Insilco Agents Limited	1500.02	1500.02
	1,50,00,200 (1,50,00,200) Laneseda Agents Limited	1500.02	1500.02
		4525.06	4525.06
	Investment in a Joint Venture		
	36,00,000 (36,00,000) Birla Visabeira Pvt. Limited#	360.00	360.00
		360.00	360.00
	Investments in Associates		
	Quoted - Fully Paid up Equity Shares of ₹ 10/- each		
	82,74,963 (82,74,963) Universal Cables Limited	4945.62	4945.62
	63,80,243 (63,80,243) Birla Corporation Limited	1917.58	1917.58
	Unquoted - Fully Paid up Equity Shares of ₹ 10/- each		
	1,20,00,000 (1,20,00,000) Punjab Produce Holdings Limited	1200.00	1200.00
		8063.20	8063.20
	Aggregate Amount of Investments in Subsidiaries, Associates & Joint \	Venture 12948.26	12948.26
(b)	Investments carried at Fair Value through Other Comprehensive In	ncome	
	Quoted - Fully Paid up Equity Shares of ₹ 10/- each		
	58,00,100 (58,00,100) Birla Cable Limited*	7226.92	9088.76
		7226.92	9088.76
	Unquoted - Fully Paid up Equity Shares of ₹ 10/- each		
	2,99,940 (2,99,940) Birla Financial Corporation Limited	238.18	124.72
	9,800 (9,800) Universal Telelinks Private Limited	3.99	3.98
	9,800 (9,800) Universal Electricals Private Limited	4.46	4.09
		246.63	132.79
	Aggregate Amount of Investments Recognised at Fair Value through Comprehensive Income	Other 7473.55	9221.55
		20421.81	22169.81
	Aggregate Amount of Quoted Investments	14090.12	15951.96
	Aggregate Market Value of Quoted Investments	93697.87	95956.13
	Aggregate Amount of Unquoted Investments	6331.69	6217.85

^{*} There is a decline in the fair value of investment which in the opinion of the management is temporary in nature, considering strategic long term nature of investment and asset base / intrinsic worth of the joint venture entity, and hence does not call for any impairment.

^{* 12,50,000 (12,50,000)} Fully paid up Equity Shares Pledged with Banks.





		As at 31 st March, 2023 (₹ in lakhs)	As at 31 st March, 2022 (₹ in lakhs)
6.	OTHER FINANCIAL ASSETS (NON-CURRENT)		
	(Unsecured and Considered Good)		
	Loans to Employees	15.02	22.00
	Security Deposits	171.07	127.90
	Bank Deposits with more than 12 months maturity (Term Deposit Receipts are under lien with Banks towards Margin against Letter(s) of Credit, Bank Guarantees and other		
	Commitments)	1376.08	331.79
		1562.17	481.69
7.	OTHER NON-CURRENT ASSETS		
	(Unsecured and Considered Good)		
	Capital Advance	545.24	294.18
	Prepaid Expenses	11.51	15.68
		556.75	309.86
8.	INVENTORIES		
	Raw Materials [including in Transit ₹ 253.68 lakhs (₹ 173.91 lakhs)]	6098.48	6632.79
	Work-in-Progress [including Passive Optical Fibre Cable Networks under IP-1 of ₹ 62871.33 lakhs (₹ 57339.08 lakhs)]	88280.37	67856.08
	Finished Goods	1146.95	1128.75
	Stores and Spares [including in Transit ₹ 31.78 lakhs (₹ 0.77 lakh)]	217.75	167.06
	Packing Materials	158.56	88.41
	Scrap Materials	209.15	148.18
		96111.26	76021.27
9.	TRADE RECEIVABLES		
	(Unsecured)		
	Trade Receivables Considered Good	102680.14	70844.78
	Trade Receivables which have Significant Increase in Credit Risk	147.24	327.61
	Trade Receivables - Credit Impaired	174.63	174.63
		103002.01	71347.02
	Less: Allowance for Expected Credit Loss	321.87	502.24
		102680.14	70844.78
	Note:	_	_

No trade receivables are due from directors or other officers of the Company either severally or jointly with any other person nor any trade or other receivable are due from firms or private companies in which any director is a partner, a director or a member save and except trade receivable due of ₹ Nil (₹ 16.75 lakhs) from a private company in which one of the director is also a director.





As at 31st March, 2023 (₹ in lakhs) As at 31st March, 2022 (₹ in lakhs)

TRADE RECEIVABLES (Contd.) Trade Receivables Ageing Schedule

Particulars	Not Due		Outstanding for following periods from due date of payments					Total
		Less than 6 Months	6 Months -1Year	1-2 Years	2-3 Years	More than 3 Years		
Trade Receivables as at 31.03.2023								
Undisputed Trade Receivables -Considered Good	30518.61	61933.94	5184.50	2071.51	231.20	_	99939.76	
Undisputed Trade Receivables which have Significant Increase in Credit Risk	-	-	-	-	-	60.32	60.32	
Disputed Trade Receivables -Considered Good	-	-	1604.48	116.47	239.23	780.20	2740.38	
Disputed Trade Receivables which have Significant Increase in Credit Risk	-	-	-	-	83.14	3.78	86.92	
Disputed Trade Receivables -Credit Impaired	-	-	-	-	-	174.63	174.63	
Total	30518.61	61933.94	6788.98	2187.98	553.57	1018.93	103002.01	
Trade Receivables As at 31.03.2022								
Undisputed Trade Receivables -Considered Good	38759.73	21504.40	2537.20	1439.03	2086.29	1966.20	68292.85	
Undisputed Trade Receivables which have significant increase in credit risk	-	185.67	-	0.62	-	58.19	244.48	
Undisputed Trade Receivables- Credit Impaired	-	-	-	-	-	-	-	
Disputed Trade Receivables -Considered Good	-	1191.46	106.35	239.23	833.47	181.42	2551.93	
Disputed Trade Receivables which have significant increase in credit risk	-	-	-	83.13	-	-	83.13	
Disputed Trade Receivables -Credit impaired	-	-	-	-	-	174.63	174.63	
Total	38759.73	22881.53	2643.55	1762.01	2919.76	2380.44	71347.02	

10. CASH AND CASH EQUIVALENTS

Balances with Banks		
- Current Accounts	1275.15	129.73
- In Cash Credit Accounts	2279.08	1.75
Cheques on Hand	54.08	283.27
Cash on Hand	2.61	4.42
	3610.92	419.17

11. OTHER BANK BALANCES

OTHER BANK BALANCES		
Unclaimed Dividend Accounts	85.93	86.57
Term Deposits (Term Deposit Receipts are under lien with Banks towards Margin against Letter(s) of Credit, Bank Guarantees and other Commitments)	837.97	772.39
_	923.90	858.96



		As at 31 st March, 2023 (₹ in lakhs)	As at 31 st March, 2022 (₹ in lakhs)
12.	OTHER FINANCIAL ASSETS		
	(Unsecured and Considered Good)		
	Loans to Employees	23.34	24.67
	Security Deposits	1576.03	1863.24
	Duty Scrip in Hand	3.94	50.47
	Claims, Export Benefits Receivable, etc.	337.11	348.68
	MTM on Forward Contracts	-	17.20
	ROW/Other Charges Recoverable from Customers	2509.05	714.15
		4449.47	3018.41
13.	OTHER CURRENT ASSETS		
	(Unsecured and Considered Good)		
	Prepaid Expenses	349.30	391.72
	Balances with Government Authorities	10274.75	4659.95
	Contract Assets	49501.29	15917.70
	Other Advances	2218.11	3567.80
		62343.45	24537.17
14.	EQUITY SHARE CAPITAL		
	Authorised		
	1,50,00,000 (1,50,00,000) Equity Shares of ₹ 10/- each	1500.00	1500.00
	Issued		
	1,18,52,014 (1,18,52,014) Equity Shares of ₹ 10/- each	1185.20	1185.20
	Subscribed and Fully paid up		
	1,18,50,863 (1,18,50,863) Equity Shares of ₹ 10/- each	1185.09	1185.09
		1185.09	1185.09

(a) Reconciliation of the number of equity shares and amount outstanding at the beginning of the year and at the end of the year:

Description	As at 31st March, 2023		As at 31st March, 2023 As at 31st March, 2		1arch, 2022
	No. of Shares	₹ in lakhs	No. of Shares	₹ in lakhs	
Outstanding at the beginning of the year	11850863	1185.09	11850863	1185.09	
Outstanding at the end of the year	11850863	1185.09	11850863	1185.09	

(b) Term/Right attached to Equity Shares:

The Company has issued only one class of shares referred to as equity share having face value of ₹10/- per share and ranking pari-passu. The holders of equity shares are entitled to one vote per share.





As at As at 31st March, 2023 31st March, 2022 (₹ in lakhs) (₹ in lakhs)

14. EQUITY SHARE CAPITAL (Contd.)

(c) Details of Shareholders holding more than 5% shares based on legal ownership in the subscribed share capital:

Name of the Shareholder	As at 31st March, 2023		As at 31st March, 2022	
	No. of Shares	% of Holding	No. of Shares	% of Holding
Universal Cables Limited	3454530	29.15	3454530	29.15
The Punjab Produce & Trading Company Private Limited	1291374	10.90	1291374	10.90
Belle Vue Clinic	1164286	9.82	1164286	9.82
Nippon Life India Trustee Limited A/c Nippon India Small Cap Fund	1025591	8.65	1035708	8.74

(d) Promoter's Shareholding:

Name of Promoter	As at 31st March, 2023		% Change During the year
	No. of Shares	% of Total Shares	% of Holding
Universal Cables Limited	3454530	29.15	Nil
The Punjab Produce & Trading Company Private Limited	1291374	10.90	Nil
M P State Industrial Development Corporation Limited	28000	0.24	Nil

15. OTHER EQUITY

Securities Premium		
Opening Balance	3889.37	3889.37
Closing Balance	3889.37	3889.37
General Reserve		
Opening Balance	32085.00	32085.00
Closing Balance	32085.00	32085.00
Retained Earnings		
Opening Balance	56679.52	49324.11
Add: Profit for the year	15430.36	8460.59
Add: Item of Other Comprehensive Income Recognised Directly in Retained Earnings [Remeasurement of Defined Employment Benefits Plan (Net of tax)]	68.99	79.91
	72178.87	57864.61
Less: Appropriations		
Dividend on Equity Shares	1185.09	1185.09
	1185.09	1185.09
	70993.78	56679.52
Other Comprehensive Income		
Equity Instruments through OCI		
Opening Balance	7085.15	2148.36
Add: Other Comprehensive Income for the year	(1564.95)	4936.79
Closing Balance	5520.20	7085.15
	112488.35	99739.04





		As at 31 st March, 2023 (₹ in lakhs)	As at 31 st March, 2022 (₹ in lakhs)
. BOF	RROWING (NON-CURRENT)		
Seci	ured		
Loar	ns from Banks		
	Rupee Term Loans	10212.15	4949.53
	Supplier's Credit in Foreign Currency	-	1584.05
	Buyer's Credit in Foreign Currency	1323.86	518.31
Loar	ns from Others		
	Term Loan from a Financial Institution (NBFC)	12450.98	-
Uns	ecured		
Red	eemable Non-Convertible Debentures	-	1597.61
Othe	er Loans		
	From a Body Corporate	15000.00	20000.00
	From Related Parties	8000.00	
		46986.99	28649.50
Less	Current Maturities of Long-term Borrowings at the year end (disclosed under Note No. 20)		
Seci	ured		
	Rupee Term Loans	5456.81	3333.33
	Supplier's Credit in Foreign Currency	-	1584.05
	Buyer's Credit in Foreign Currency	349.15	-
Uns	ecured		
Red	eemable Non-Convertible Debentures	-	1597.61
	Loans from a Body Corporate	5000.00	5000.00
		10805.96	11514.99
		36181.03	17134.51
Note			

Notes:

Secured:

Loans from Banks are secured by way of hypothecation charge over moveable Property, Plant & Equipment (excluding assets specifically charged to specific project lenders), both present and future and charge created by way of mortgage by deposit of title deeds of certain immovable properties of the Company, ranking pari-passu interse amongst the consortium of working capital lenders (including Buyer's Credit) and term loan lenders. Loan from a NBFC is secured by way of hypothecation charge on Project Specific Assets, ranking pari-passu interse amongst the project specific working capital lender and term loan lender. Loans from Banks (including Buyer's Credit)/NBFC are further secured by way of first and/ or second pari-passu charge (specific to term loan) by way of hypothecation of entire Current Assets (excluding assets specifically charged to specific project lenders) both present and future, of the Company viz. inventories, bills receivables, book debts (trade receivables), claims, etc. The term loans are repayable over a period of three to five years, commencing from June-2022 and ending on June-2027 and carry rate of interest varying from 8.40 % to 9.25% p.a. on the reporting date. Buyer's Credit(s) in Foreign Currency availed from Banks are due for repayment between October, 2023 and August, 2025 and carry rate of interest varying from 3.33% p.a. and 8.19% p.a. specific to each credit on the reporting date. The Buyers Credit(s) from Banks are additionally secured by way of pledge of 12,50,000 equity shares held by the Company in Birla Cable Ltd. and backed by cross corporate guarantee of Birla Cable Ltd.

Unsecured:

Loan from a Body Corporate and Related Parties amounting to ₹ 23000.00 lakhs presently carry rate of interest of 8.85% p.a. and are due for repayment between March, 2024 to October, 2025 as per mutually agreed repayment schedule with the concerned lenders. Further, the repayment of said Unsecured loans are subject to prior permission of the lead bank under a consortium banking arrangement of the Company for secured loan(s) and borrowings.



		As at 31 st March, 2023 (₹ in lakhs)	As at 31 st March, 2022 (₹ in lakhs)
17.	OTHER FINANCIAL LIABLITIES (NON-CURRENT)		
	Security Deposits	-	10.56
			10.56
18.	PROVISIONS (NON-CURRENT)		
	Provision for Employee Benefits	25.83	27.31
	Others		
	Provision for Warranty*	1142.84	2139.97
		1168.67	2167.28
19.	supply of manufactured and outsourced products executed by the Company. It is expover the contractual warranty period. DEFERRED TAX LIABILITIES (NET)	becied mai the expend	illure will be incuffed
	(a) Deferred Tax Liabilities		
	WDV of Property, Plant and Equipment and Intangible Asset	272.50	347.48
	Fair Value of Investment through Other Comprehensive Income	515.53	698.58
		788.03	1046.06
	(b) Deferred Tax Assets		
	Allowance for Expected Credit Loss	81.01	126.40
	Allowance for Expected Credit Loss Items Deductible on Payment Basis and Others	81.01 154.36	126.40 148.58
		154.36	148.58
	Net Deferred Tax Liabilities Reconciliation of Deferred Tax Liabilities (Net):	154.36 235.37 552.66	148.58 274.98 771.08
	Net Deferred Tax Liabilities Reconciliation of Deferred Tax Liabilities (Net): Opening Balance	154.36 235.37 552.66	148.58 274.98 771.08
	Net Deferred Tax Liabilities Reconciliation of Deferred Tax Liabilities (Net): Opening Balance Deferred Tax Expense Recognised in the Statement of Profit and Loss	154.36 235.37 552.66 771.08 (35.37)	148.58 274.98 771.08 16.90 99.43
	Net Deferred Tax Liabilities Reconciliation of Deferred Tax Liabilities (Net): Opening Balance	154.36 235.37 552.66	148.58 274.98 771.08 16.90 99.43 654.75
	Net Deferred Tax Liabilities Reconciliation of Deferred Tax Liabilities (Net): Opening Balance Deferred Tax Expense Recognised in the Statement of Profit and Loss Deferred Tax on Other Comprehensive Income	154.36 235.37 552.66 771.08 (35.37) (183.05)	148.58 274.98 771.08 16.90 99.43 654.75
20.	Net Deferred Tax Liabilities Reconciliation of Deferred Tax Liabilities (Net): Opening Balance Deferred Tax Expense Recognised in the Statement of Profit and Loss Deferred Tax on Other Comprehensive Income Closing Balance	154.36 235.37 552.66 771.08 (35.37) (183.05)	148.58 274.98 771.08 16.90 99.43 654.75
	Net Deferred Tax Liabilities Reconciliation of Deferred Tax Liabilities (Net): Opening Balance Deferred Tax Expense Recognised in the Statement of Profit and Loss Deferred Tax on Other Comprehensive Income Closing Balance BORROWINGS	154.36 235.37 552.66 771.08 (35.37) (183.05)	148.58 274.98 771.08 16.90 99.43 654.75 771.08
20.	Net Deferred Tax Liabilities Reconciliation of Deferred Tax Liabilities (Net): Opening Balance Deferred Tax Expense Recognised in the Statement of Profit and Loss Deferred Tax on Other Comprehensive Income Closing Balance BORROWINGS Working Capital Loans/Borrowings from Banks (Secured)	154.36 235.37 552.66 771.08 (35.37) (183.05) 552.66	148.58 274.98 771.08 16.90 99.43 654.75 771.08
20.	Net Deferred Tax Liabilities Reconciliation of Deferred Tax Liabilities (Net): Opening Balance Deferred Tax Expense Recognised in the Statement of Profit and Loss Deferred Tax on Other Comprehensive Income Closing Balance BORROWINGS Working Capital Loans/Borrowings from Banks (Secured) Working Capital Demand Loans	154.36 235.37 552.66 771.08 (35.37) (183.05) 552.66	148.58 274.98 771.08 16.90 99.43 654.75 771.08 24498.06 676.99
20.	Net Deferred Tax Liabilities Reconciliation of Deferred Tax Liabilities (Net): Opening Balance Deferred Tax Expense Recognised in the Statement of Profit and Loss Deferred Tax on Other Comprehensive Income Closing Balance BORROWINGS Working Capital Loans/Borrowings from Banks (Secured) Working Capital Demand Loans Cash Credit Facilities	154.36 235.37 552.66 771.08 (35.37) (183.05) 552.66	148.58 274.98 771.08 16.90 99.43 654.75
20.	Net Deferred Tax Liabilities Reconciliation of Deferred Tax Liabilities (Net): Opening Balance Deferred Tax Expense Recognised in the Statement of Profit and Loss Deferred Tax on Other Comprehensive Income Closing Balance BORROWINGS Working Capital Loans/Borrowings from Banks (Secured) Working Capital Demand Loans Cash Credit Facilities Buyer's Credit	154.36 235.37 552.66 771.08 (35.37) (183.05) 552.66	148.58 274.98 771.08 16.90 99.43 654.75 771.08 24498.06 676.99 362.53



As at	As at
31st March, 2023	31st March, 2022
(₹ in lakhs)	(₹ in lakhs)

20. BORROWINGS (Contd.)

Notes:

Secured:

- (a) Working Capital Loans/Borrowings from Banks are generally renewable within twelve months from the date of sanction or immediately previous renewal date, unless otherwise stated. The lender banks have a right to cancel the credit limits (either fully or partially) and, inter-alia, demand repayment in case of non-compliance of terms and conditions of sanctions or deterioration in the sanctioned loan accounts in any manner.
- (b) Working Capital Loans/Borrowings (both fund and non-fund based) from Banks are secured by way of hypothecation on entire Current Assets (excluding assets specifically charged to specific project lenders), both present and future, of the Company viz inventories, bills receivables, book debts (trade receivables), claims, etc. ranking pari-passu amongst working capital consortium banks; and are further secured by way of hypothecation of moveable Fixed Assets (excluding assets specifically charged to specific project lenders), both present and future, and charge created by way of mortgage by deposit of title deeds of certain immovable properties of the Company, ranking pari-passu interse amongst the working capital consortium banks and term loan lender banks. The Working Capital Loans/Borrowings from banks are additionally secured by way of pledge of 12,50,000 equity shares held by the Company in Birla Cable Limited and backed by cross corporate guarantee of Birla Cable Limited.
- (c) Working Capital Borrowings (both fund based and non fund based), specific to projects, are secured by way of hypothecation of entire project specific assets (including entire project cash flows) and/ or ranking pari-passu with a term lender and/or are further secured by second charge on Fixed Assets of the Company (excluding Project Specific Fixed Assets charged to the Project Term Lender).

21. TRADE PAYABLES

Total Outstanding Dues of Micro Enterprises and Small Enterprises; and*	5925.59	2713.82
Total Outstanding Dues of Creditors Other than Micro Enterprises and Small Enterprises	83157.61	32248.18
	89083.20	34962.00

^{*} Principal amount outstanding as at the year end. There is no overdue amount of principal and interest due to Micro and Small Enterprises. During the period, no interest has been paid to such enterprises. This information has been determined to the extent such enterprises have been identified on the basis of information available with the Company.

Trade Payables Ageing Schedule- As on 31.03.2023

(₹ in lakhs)

SI. No.	Particulars	Unbilled	Not Due	Outstanding for following periods from due date of payment			Total	
				Less than 1 Year	1-2 Years	2-3 Years	More than 3 Years	
Α	Undisputed							
1	Due to Micro and Small Enterprises	_	723.99	4922.59	-	-	-	5646.58
2	Due to Other than Micro and Small Enterprises	3783.73	43369.13	35984.76	4.65	1.42	1.07	83144.76
В	Disputed							
1	Due to Micro and Small Enterprises	-	-	-	-	-	279.01	279.01
2	Due to Other than Micro and Small Enterprises	-	-	-	-	-	12.85	12.85
	Total	3783.73	44093.12	40907.35	4.65	1.42	292.93	89083.20



As at As at 31st March, 2023 31st March, 2022 (₹ in lakhs) (₹ in lakhs)

21. TRADE PAYABLES (Contd.)

Trade Payable Ageing Schedule- As on 31.03.2022

(₹ in lakhs)

SI. No.	Particulars	Unbilled	Not Due	Outstanding for following periods from due date of payment				Total
				Less than 1 Year	1-2 Years	2-3 Years	More than 3 Years	
Α	Undisputed							
1	Due to Micro and Small Enterprises	-	569.00	1865.81	-	-	-	2434.81
2	Due to Other than Micro and Small Enterprises	2324.70	10555.74	19325.20	16.71	10.46	2.52	32235.33
В	Disputed							
1	Due to Micro and Small Enterprises	-	-	-	-	-	279.01	279.01
2	Due to Other than Micro and Small Enterprises	-	-	-	-	-	12.85	12.85
	Total	2,324.70	11124.74	21191.01	16.71	10.46	294.38	34962.00

22. OTHER FINANCIAL LIABILITIES

Interest accrued but not due on loans	446.31	179.92
Accrued Employee Benefits Expense	863.17	659.54
Unclaimed Dividend*	85.93	86.57
Creditors/Liability Pertaining to Capital Expenditure	1306.44	208.92
MTM on Swap/ Forward Contracts	16.60	-
Others	287.20	38.77
	3005.65	1173.72

Note:

23. OTHER CURRENT LIABILITIES

Contract Liability	8360.84	10712.66
Advances from Customers	15474.13	1649.72
	34029.90	13369.87

24.

	34029.90	13309.67
PROVISION		
Provision for Employee Benefits	218.87	212.00
Others		
Provision for Warranty	1094.15	1962.21
	1313.02	2174.21

^{*} No Unclaimed Dividend amount alongwith interest accrued, if any, thereon is due for transfer at the year end to the Investor Education and Protection Fund in accordance with provisions of section 124(5) read with section 125 of the Companies Act, 2013.



		For the year ended 31st March, 2023 (₹ in lakhs)	For the year ended 31st March, 2022 (₹ in lakhs)
25.	REVENUE FROM OPERATIONS		
	Sale of Products	61626.82	52434.89
	Engineering, Procurement & Construction (EPC) Revenue and Services [Refer Note No.36 (a)]	226425.73	79115.17
	Other Operating Income		
	Scrap Materials	647.58	730.13
	Processing Charges Received	58.55	8.80
	Export Incentives	162.48	105.91
	Warranty Written Back (Net)	1089.90	
		290011.06	132394.90
26.	OTHER INCOME		
	Interest Income	136.24	801.52
	Dividend Income on Non Current Investments		
	From Associate(s) Measured at Cost	849.15	778.77
	Gain on Foreign Currency transactions (Net)	139.21	128.45
	Rent Received	71.43	66.48
	Unspent Liabilities/Sundry Balances Written Back (Net)	-	303.19
	Allowances for Expected Credit Loss Written Back	184.14	6.87
	Profit on Disposal of Property, Plant & Equipment (Net)	-	5.15
	Other Non Operating Income	0.96	1010.20
		1381.13	3100.63
27.	COST OF MATERIALS AND OTHER CONTRACT EXPENSES		
	Materials Purchased	68167.36	19407.55
	Other Engineering & Construction Expenses	131323.70	43877.71
		199491.06	63285.26
28.	CHANGES IN INVENTORIES OF FINISHED GOODS AND WORK-IN-PROGRESS, E	ETC.	
	Closing Inventories		
	Work-in-Progress	88280.37	67856.08
	Finished Goods	1146.95	1128.75
	Scrap Materials	209.15	148.18
	Opening Inventories	89636.47	69133.01
	Work-in-Progress	67856.08	68121.62
	Finished Goods	1128.75	1235.15
	Scrap Materials	148.18	42.35
	Comp materials	69133.01	69399.12
		(20503.46)	266.11
		(20503.46)	



		For the year ended 31 st March, 2023 (₹ in lakhs)	For the year ended 31st March, 2022 (₹ in lakhs)
29.	EMPLOYEE BENEFITS EXPENSE		
	Salaries, Wages, Bonus and Benefits, etc.	10314.70	8067.91
	Contribution to Provident and Other Funds, etc.	489.11	459.57
	Employees Welfare Expenses	260.92	220.47
		11064.73	8747.95
30.	FINANCE COSTS		
	Interest Expense	5805.25	5115.98
	Interest on Lease Liability	58.84	73.67
	Other Borrowing Costs	1447.45	496.31
	•	7311.54	5685.96
31.	DEPRECIATION AND AMORTISATION EXPENSE		
	On Property, Plant and Equipment	1762.93	2197.00
	On Investment Property	5.63	2.32
	On Intangible Assets	3.46	20.65
		1772.02	2219.97
32.	OTHER EXPENSES		
	Consumption of Stores and Spares	848.46	447.29
	Packing Materials	2167.81	924.34
	Processing/Job work and Testing Charges	101.01	60.96
	Power and Fuel	1106.25	648.91
	Rent	557.24	451.13
	Repair & Maintenance		
	Plant & Equipment	100.04	68.84
	Buildings	158.62	97.13
	Others	99.35	62.94
	Insurance	490.04	514.78
	Rates & Taxes	2095.92	647.66
	Travelling and Conveyance	1483.42	917.37
	Payment to Auditors		
	Statutory Auditors		
	Audit Fees	18.00	18.00
	Quarterly Reviews	5.25	5.25
	Certification, etc.	3.95	3.60
	Reimbursement of Expenses	1.86	0.95
	Cost Auditors	^ 	2 ==
	Audit Fees	0.75	0.75
	Certification, etc.	0.33	1.57
	Reimbursement of Expenses	0.03	0.05



		For the year ended 31 st March, 2023 (₹ in lakhs)	For the year ended 31st March, 2022 (₹ in lakhs)
32.	OTHER EXPENSES (Contd.)		
	Loss on Sale/Discard of Property, Plant & Equipment (Net)	9.95	-
	Allowance for Expected Credit Loss	3.78	0.61
	Bad Debts/Sundry Balances Written Off (Net)	67.07	-
	Warranty Expenses (Net)	-	1388.80
	Director's Commission	96.00	37.50
	Miscellaneous Expenses [Including ₹ 268.36 lakhs (₹ 358.71 lakhs) incurred towards		
	Corporate Social Responsibility] (Refer Note No.43)	3315.67	2314.30
		12730.80	8612.73
33.	TAX EXPENSE		
	Current Tax	5011.80	2640.13
	Tax Adjustment of Earlier Years	(54.57)	0.06
	Deferred Tax Charge/(Credit)	(35.37)	99.43
	Total Tax Expense	4921.86	2739.62
	Reconciliation of Effective Tax Rate:		
	Profit Before Tax	20352.22	11200.21
	Enacted Income Tax Rate	25.17%	25.17%
	Tax as per Enacted Income Tax Rate	5122.25	2818.87
	Tax Effect of Permanent Disallowances	(146.61)	(99.40)
	Others	0.79	20.09
	Tax Adjustment of Earlier Years	(54.57)	0.06
	Tax Expenses Recognised in the Statement of Profit and Loss	4921.86	2739.62
	Effective Income Tax Rate	24.18%	24.46%

34. Earnings per share (EPS):

(₹ in lakhs)

Particulars	As at 31 st March, 2023	As at 31st March, 2022
Weighted Average Number of Equity Shares outstanding during the year	11850863	11850863
Profit for the year (₹ in lakhs)	15430.36	8460.59
Nominal value of each equity share (₹)	10.00	10.00
EPS (Basic and Diluted)	130.20	71.39

35. Contingent liabilities and Commitments (to the extent not provided for) -

(a) Contingent liabilities:

- (i) Pending cases with income tax appellate authorities/ judicial authorities where income tax department has preferred appeals Liability not ascertainable.
- (ii) The Company has preferred a Writ Petition before the Hon'ble High Court of Uttarakhand against the Order passed by the Appellate Authority for Advance Ruling, Uttarakhand (AAAR) with regard to eligibility of Input Tax Credit amounting to ₹ 3255.23 lakhs (₹ 3233.22 lakhs) on goods and services used for constructing the passive optical fibre cable networks for being used by the telecom operators/service providers under Indefeasible Right-of-Use (IRU) terms. The



said Order of AAAR has been stayed by the Hon'ble High Court of Uttarakhand for the time being and the matter is subjudice. The external consultants / subject matter experts are of the opinion that the Company has a good case on merit and accordingly in the opinion of the management there is no likelihood of adverse outcome based on the facts and circumstances of the case.

- (iii) The future cash outflows, if any, in respect of (i) & (ii) above are determinable only on receipt of judgements pending at various forums/authorities.
- (iv) Cross corporate guarantee given to consortium of Banks as collateral against term loan(s) and working capital credit facilities granted to a Body Corporate Refer Note No. 44(a).
- (v) Claims against the Company not acknowledged as debts ₹ 59.36 lakhs (₹ 59.36 lakhs).
- (b) Commitments:

Estimated amount of contracts remaining to be executed on capital account (net of advances) and not provided for ₹ 2851.64 lakhs (₹ 1194.17 lakhs).

(c) The Board of Directors in its Meeting held on 18th May, 2023 has recommended a dividend of ₹ 15/- (150%) per share (₹ 10/- (100%) per share) per fully paid up equity shares of ₹ 10/- each for the financial year ended on 31st March, 2023. The same is subject to approval by the shareholders in the ensuing Annual General Meeting of the Company.

36. Revenue from Contracts with Customers

(a) The disaggregation of the Company's revenue from customers are given below:

(₹ in lakhs)

Types of Goods/ Services	31 st March, 2023	31 st March, 2022
Sale of Products (Predominantly Telecommunication Cables)	61626.82	52434.89
Engineering, Procurement and Construction (Turnkey Contracts & Services Business)		
- Construction Contracts	191112.34	38919.48
- Indefeasible Right-of-Usage Assets (IRU)	21616.23	26498.53
- Operation & Maintenance Services	13697.16	13697.16
Total Revenue from Contracts with Customers	288052.55	131550.06
(Net of Inter segment Revenue: ₹ 13264.44 lakhs (₹ 9570.60 lakhs)		
Timing of Revenue Recognition		
- Good/Services Transferred at a Point in Time	83243.05	78933.42
- Good/Services Transferred Over Time	204809.50	52616.64
Total Revenue from Contracts with Customers	288052.55	131550.06

(b) Contract Balances:

(₹ in lakhs)

Particulars	31 st March, 2023	31 st March, 2022
Trade Receivables	102680.14	70844.78
Contract Assets	49501.29	15917.70
Contract Liabilities	23834.97	12362.38

Trade Receivables are non-interest bearing and are generally due within 90 days except retention and other money held by the customers as per the governing terms and conditions of the contracts.

Contract assets includes Unbilled Revenue as receipt of customer's acceptance are conditional upon successful completion of milestones and certification of installation. Contract Liabilities include advances received from customers and Excess of Billing over the Revenue.



(c) Reconciliation of the amount of Revenue from Operations Recognised in the Statement of Profit and Loss with the Contract Prices:

(₹ in lakhs)

Particulars	31 st March, 2023	31st March, 2022
Revenue as per Contract Price	253109.90	121682.68
Adjustments		
Less: Sales Return, Discount, Rebate, Customer Claim and Others	(992.76)	493.13
Less: Opening Balance of Contract Assets	(15917.70)	(9866.85)
Add: Closing Balance of Contract Assets	49501.29	15917.70
Add: Opening Balance of Contract Liability	10712.66	14036.06
Less: Closing Balance of Contract Liability	(8360.84)	(10712.66)
Revenue as per Statement of Profit and Loss	288052.55	131550.06

(d) The transaction price allocated to the remaining performance obligations (unsatisfied or partially unsatisfied) as at 31st March, 2023:

(₹ in lakhs)

Particulars	31 st March, 2023	31st March, 2022
Upto one year	323074.14	71357.88
One to three year	254407.33	12000.00

37. Employee Benefits:

(I) Defined Benefit Plans:

- (a) Gratuity and Pension:
 - (i) Amount of net employee benefits exposure recognised in the Statement of Profit and Loss:

(₹ in lakhs)

Description	Gratuity		Pension	
	2022-23	2021-22	2022-23	2021-22
Current Service Cost	163.56	114.45	-	-
Interest Cost on Benefit Obligation	75.07	69.70	2.14	2.14
Expected Return on Plan Assets	(86.78)	(71.31)	-	-
Net Actuarial (Gain)/Loss recognised	-	-	0.83	0.15
Net Employee Benefit Expense	151.85	112.84	2.97	2.29

(ii) Amount recognised in Other Comprehensive Income:

(₹ in lakhs)

Description	Gra	Gratuity		Pension	
	2022-23	2021-22	2022-23	2021-22	
Actuarial Gain/ (Loss) on Plan Assets	4.08	10.14	-	-	
Actuarial Gain/ (Loss) on DBO arising from-					
Experience Adjustment	79.03	66.91	-	-	
Difference in Present Value of Obligation	9.08	29.73	-	-	
Amount Recognised in OCI	92.19	106.78	-	-	



(iii) Amount recognised in the Balance Sheet:

(₹ in lakhs)

Description	Grat	tuity	Pension	
	As at As at		As at	As at
	31st March, 2023	31st March, 2022	31st March, 2023	31st March, 2022
Defined Benefit Obligation	(1143.93)	(1080.44)	(30.28)	(31.75)
Less: Fair value of the plan assets	1320.27	1167.80	•	-
Net Asset/(Liability)	176.34	87.36	(30.28)	(31.75)

(iv) Changes in present value of the Defined Benefit Obligation:

(₹ in lakhs)

Description	Gratuity		Pension	
	2022-23	2021-22	2022-23	2021-22
Opening Defined Benefit Obligation	1080.44	1069.20	31.75	33.90
Interest cost	75.07	69.70	2.14	2.14
Current Service Cost	163.56	114.45	-	-
Benefits Paid	(87.03)	(76.27)	(4.44)	(4.44)
Actuarial (Gain)/Loss	(88.11)	(96.64)	0.83	0.15
Closing Defined Benefit Obligation	1143.93	1080.44	30.28	31.75

(v) Changes in the Fair Value of Plan Assets:

(₹ in lakhs)

Description	Gratuity	
	2022-23	2021-22
Opening Fair Value of Plan Assets	1167.80	1023.37
Expected Return on Plan Assets	86.78	71.31
Contributions by Employer	150.00	145.83
Benefits Paid	(88.39)	(82.85)
Actuarial Gain/(Loss)	4.08	10.14
Closing Fair Value of Plan Assets	1320.27	1167.80

(vi) The major categories of Plan Assets in case of Gratuity as a percentage of the fair value of total Plan Assets:

Description		Gratuity (%)	
	2022-23	2021-22	
Investments with Insurer (Life Insurance Corporation of India)	100	100	

The overall expected rate of return on assets is determined based on the actual rate of return during the current year. The Company doesn't expect any contribution in defined benefit approved Gratuity plan during the financial year 2023-24.

(vii) The principal assumptions used in determining defined benefit obligations are shown below:

Description	Gra	tuity	Pension	
	2022-23	2021-22	2022-23	2021-22
Mortality Table	IAL (2012- 14) Ultimate	IAL (2012- 14) Ultimate	IIA 2012-15	IIA 2012-15
Attrition Rate	5.00% p.a.	5.00% p.a.	-	-
Imputed Rate of Interest (IC)	7.24% p.a.	6.76% p.a.	7.25% p.a.	6.76% p.a.
Imputed Rate of Interest (D)	7.38% p.a.	7.24% p.a.	7.41% p.a.	7.25% p.a.
Salary Rise	8.00% p.a.	8.00% p.a.	N.A.	N.A.
Expected Return on Plan Assets	7.24% p.a.	6.76% p.a.	N.A.	N.A.
Remaining Working Life (Years)	21.53 years	19.34 years	N.A.	N.A.



The estimates of future salary increases, considered in actuarial valuation, take into account the effect of inflation, seniority, promotion and other relevant factors, such as supply and demand in the employment market. The overall expected rate of return on plan assets is determined based on the market prices prevailing as on Balance Sheet date, applicable to the period over which the obligation is to be settled.

(viii) Quantitative sensitivity analysis for significant assumptions:

Reasonably possible changes at the year end, to one of the relevant actuarial assumptions, holding other assumptions constant, would have affected the defined benefit obligation as the amounts shown below: -

(₹ in lakhs)

Description	Delta Effect	Gratuity			
	of	31st March, 2023		31st Marc	ch, 2022
		Decrease	Increase	Decrease	Increase
Discount Rate	1%	68.82	(60.26)	64.11	(56.43)
Salary Growth Rate	1%	(60.46)	67.73	(56.55)	63.00
Attrition Rate	1%	8.77	(8.04)	7.25	(6.69)

(ix) Maturity Profile of Defined Benefit Obligation (Undiscounted):

(₹ in lakhs)

Description	Gratuity	
	As at A	
	31st March, 2023	31st March, 2022
Within next 12 months (next annual reporting period)	311.09	251.44
Between 1 to 5 years	428.79	396.45
Between 5 to 10 years	432.23	475.64
10 years and above	847.99	729.03

(b) Provident Fund:

The Company contributes its share to an approved provident fund trust. The Company is liable for shortfall, if any, in the fund asset based on the government specified/notified minimum rate of return. Based on the valuation made by an independent actuary, there is no shortfall in the fund assets as at 31st March, 2023. The Company's aggregate Contribution of ₹ 271.96 lakhs (₹ 240.45 lakhs) to the said Fund is charged to the Statement of Profit and Loss.

Details of present value of defined benefit obligation, plan assets and assumptions are as follows:

(₹ in lakhs)

Description	As at 31st March, 2023	
Plan Asset Fair Value	4674.65	4574.42
Present Value of Defined Benefit Obligation	4495.40	4408.75
Shortfall if any	-	-
Assumption used in determining the present value of DBO		
- Discounted rate	8.15%p.a.	8.10%p.a.
- Yield	8.71%p.a.	8.65%p.a.

(II) Defined Contribution Plans:

Company's contribution to defined contribution schemes such as Government administered Provident/Family Pension pertaining to select employees rendering services in the state of Jammu and Kashmir and an approved Superannuation Fund are charged to the Statement of Profit and Loss as incurred. The Company has no further obligation beyond its contribution. The Company has recognised the following contributions as expense in the Statement of Profit and Loss.

(₹ in lakhs)

Description	2022-23	2021-22
Contribution to Superannuation Fund	46.73	50.44
Contribution to Employee's Regional Provident Fund (J&K)	5.55	6.40

141



38. Segment Information:

Details of the each operating segment:

Cable : The Company manufactures and markets telecommunication cables, other types of

wires & cables and FRP rods/glass rovings, etc.

EPC (Engineering, Procurement : The Company undertakes and executes contracts and/or provide infrastructure related and Construction)

services with or without materials, as the case may be.

(a) Information about Operating Segments:

(₹ in lakhs)

Business Segments	Year ended 31st March, 2023		Year en	ded 31 st Marc	ch, 2022	
	Cable	EPC	Total	Cable	EPC	Total
Revenue						
External Sales and Other Operating Income (Net)	62967.91	227043.15	290011.06	53068.66	79326.24	132394.90
Inter Segment Sales (at arm's length basis)	13264.44	-	13264.44	2956.08	6614.52	9570.60
Other Income*	217.68	106.63	324.31	1198.66	255.20	1453.86
Total Revenue from Operations	76450.03	227149.78	303599.81	57223.40	86195.96	143419.36
Results						
Segment Results	7526.08	18618.37	26144.45	7096.89	8797.13	15894.02
Interest Expense (Net)			(5669.01)			(4314.46)
Other Unallocable Expense (Net of Unallocable Income)			(123.22)			(379.35)
Tax Expenses (Net)			(4921.86)			(2739.62)
Profit After Tax			15430.36			8460.59
Other Information						
Segment Assets	42958.83	242089.70	285048.53	38677.07	148794.48	187471.55
Unallocable Assets			24578.63			25215.54
Total Assets			309627.16			212687.09
Segment Liabilities	10268.96	118909.79	129178.75	6406.13	47922.74	54328.87
Unallocable Liabilities			66774.97			57434.09
Total Liabilities			195953.72			111762.96
Capital Expenditure Incurred	4141.68	128.81	4270.49	876.49	16.57	893.06
Depreciation and Amortisation	1484.16	287.86	1772.02	1937.21	282.76	2219.97
Non Cash Expenditure	3.78	-	3.78	0.61	-	0.61

^{*}Excludes ₹ 1056.82 lakhs (₹ 1646.77 lakhs) netted off from unallocated expenses and interest expense.

(b) Geographical Segments:

The following table shows the distribution of the Company's Revenue from Operations by geographical markets, regardless of where the goods were produced:

(₹ in lakhs)

SI.	Geographical Segments	2022-23	2021-22
No.			
(i)	Domestic Market (within India)	276907.33	125892.03
(ii)	Overseas Markets (outside India)	13103.73	6502.87
	Total	290011.06	132394.90

The Company has common infrastructure including Property, Plant & Equipment etc. for manufacturing and supply of goods and services in the Domestic Market as well as for the Overseas Markets and accordingly separate figures for fixed assets/ additions to fixed assets have not been furnished.

(c) Revenue from a customer is ₹ 138589.25 lakhs (₹ 33555.37 lakhs from two customers), which is more than 10% of the total revenue of the Company.



39. (a) Disclosures in respect of Related Parties as defined in Indian Accounting Standard (Ind AS)-24, with whom transactions were entered into at an arm's length and in the normal/ordinary course of business during the year are given below:

(i)	Wholly Owned Subsidiaries	August Agents Limited (AAL) Insilco Agents Limited (IAL) Laneseda Agents Limited (LAL)			
(ii)	Joint Venture Entity	Birla Visabeira Private Limited (BVPL)			
(iii)	Associate Companies	Universal Cables Limited (UCL) Birla Corporation Limited (B.CORP) Punjab Produce Holdings Limited (PPHL)			
(iv)	Joint Venture Entity of an Associate Company	Birla Furukawa Fibre Optics Private Lin	nited (BFFOPL)		
(v)	Wholly Owned Subsidiary of an Associate Company	RCCPL Private Limited (RCCPL)			
(vi)	Other Related Parties	Lodha Capital Markets Limited PLC Securities Limited Elco Consultants Private Limited Asia Law Offices LLP Shakun Polymers Limited			
(vii)	Key Management Personnel (KMP)	Shri Harsh V. Lodha	Non-Executive Chairman		
		Shri S.K. Misra Shri R.C. Tapuriah (Demised on 14.09.2022) Shri D.R. Bansal Shri Pracheta Majumdar Shri Shiv Dayal Kapoor Smt. Kiran Aggarwal Shri Dilip Ganesh Karnik Shri P.S.Dasgupta Smt. Rashmi Dhariwal (W.e.f. 14.11.2022) Shri Y.S. Lodha	Non-Executive Directors Managing Director & CEO		
		Shri Saurabh Chhajer	Chief Financial Officer		
		Shri Dinesh Kapoor	Company Secretary		
(viii)	Post Employment Benefit Plan Entities	VTL Employees Group Gratuity Cum Li Employees Provident Fund (EPF) UCL Superannuation Fund (USAF)	fe Assurance Scheme (VGF)		



(I) Details of Transactions with Related Parties (Other than KMP):

(₹ in lakhs)

SI. No.	Part	iculars	2022-23	2021-22
1	Univ	ersal Cables Limited (UCL)		
	(a)	Purchase of Finished Goods, Traded Goods, Raw Materials and Others	3568.88	1639.96
	(b)	Sale of Finished Goods, Traded Goods, Semi Processed Goods, Raw Materials, Consumables and Others	1486.60	805.73
	(c)	Sale of Old/ Used Fixed Assets	-	3.00
	(d)	Other Service Charges Received	6.38	2.74
	(e)	Other Service Charges Paid	10.18	0.28
	(f)	Dividend Received	124.12	82.75
	(g)	Dividend Paid	345.45	345.45
2	Birla	Corporation Limited (B.CORP)		
	(a)	Sale of Finished Goods and Traded Goods	51.74	121.42
	(b)	Dividend Received	638.02	638.02
	(c)	Dividend Paid	0.01	0.01
	(d)	Rent Paid	6.00	6.00
3	Punj	ab Produce Holdings Limited (PPHL)		
	(a)	Dividend Paid	12.18	12.18
4	RCC	PL Private Limited (RCCPL)		
	(a)	Purchase of Consumables & Others	63.63	10.52
	(b)	Sale of Traded Goods	71.44	152.65
5	Birla	Furukawa Fibre Optics Private Limited (BFFOPL)		
	(a)	Purchase of Raw Materials	10325.10	5444.32
	(b)	Sale of Consumables and Others	13.14	8.09
	(c)	Rent Received	6.00	
6	Shal	kun Polymers Limited (SPL)		
	(a)	Purchase of Raw Materials	1182.65	1696.50
7	VTL	Employees Group Gratuity Cum Life Assurance Scheme (VGF)		
	(a)	Company's Contribution to the Fund	150.00	145.83
8	Emp	loyees Provident Fund (EPF)		
	(a)	Company's Contribution to the Fund	277.51	246.85
9	UCL	Superannuation Fund (USAF)		
	(a)	Company's Contribution to the Fund	46.73	50.44
10	Lodi	na Capital Markets Limited		
	(a)	Unsecured Loan Taken	3000.00	
	(b)	Interest Paid on Unsecured Loan Taken	118.54	-
11	PLC	Securities Limited		
	(a)	Unsecured Loan Taken	1000.00	-
	(b)	Interest Paid on Unsecured Loan Taken	39.74	-
12	Elco	Consultants Private Limited		
	(a)	Unsecured Loan Taken	4000.00	
	(b)	Interest Paid on Unsecured Loan Taken	158.95	-
13	· ,	Law Offices LLP		
	(a)	Professional Service Charges Paid	12.06	_



(II) Outstanding Balances with Related Parties:

(₹ in lakhs)

SI. No.	Part	iculars	2022-23	2021-22
1	Cos	t of Non Current Investments in Equity Shares		
	(a)	August Agents Limited (AAL)	1525.02	1525.02
	(b)	Insilco Agents Limited (IAL)	1500.02	1500.02
	(c)	Laneseda Agents Limited (LAL)	1500.02	1500.02
	(d)	Birla Visabeira Private Limited (BVPL)	360.00	360.00
	(e)	Universal Cables Limited (UCL)	4945.62	4945.62
	(f)	Birla Corporation Limited (B.CORP)	1917.58	1917.58
	(g)	Punjab Produce Holdings Limited (PPHL)	1200.00	1200.00
2	Trac	le & Other Payable		
	(a)	Universal Cables Limited (UCL)	762.06	253.20
	(b)	Birla Corporation Limited (B.CORP)	0.54	-
	(c)	Birla Furukawa Fibre Optics Private Limited (BFFOPL)	1782.45	1337.13
	(d)	Shakun Polymers Limited (SPL)	-	374.14
3	Trac	le Receivable		
	(a)	RCCPL Private Limited (RCCPL)	31.76	16.84
	(b)	Birla Corporation Limited (B.CORP)	13.61	18.73
4	Uns	ecured Loan Payable		
	(a)	Lodha Capital Markets Limited	3000.00	-
	(b)	PLC Securities Limited	1000.00	-
	(c)	Elco Consultants Private Limited	4000.00	-

(III) Details of transactions with Key Managerial Personnel (KMP):

(₹ in lakhs)

									· · ·	
Particulars	Shri Y.S. Lodha Managing Director & CEO		Shri Saurabh Chhajer Chief Financial Officer		Shri Dinesh Kapoor Company Secretary		Shri Hitesh Wadhera Company Secretary		Non Executive Directors	
	2022-23	2021-22	2022-23	2021-22	2022-23	2021-22	2022-23	2021-22	2022-23	2021-22
Short Term Employee Benefits	243.60	238.44	70.88	59.40	38.94	23.28	-	9.49	-	-
Post Employment Benefit (Refer footnote no. (i))	_	-	_	-	_	-	_	-	_	-
Remuneration to Non- Executive Directors										
-Sitting Fees	-	-	-	-	-	-	-	-	42.45	25.25
-Profit Related Commission	-	-	-	-	-	-	-	-	96.00	37.50
Balance Outstanding Payable at the year end	8.10	-	-	1.08	-	0.71	-	-	96.00	37.50

Notes:

(i) The remuneration to Key Managerial Personnel(s) (Excluding Non-Executive Directors) does not include provision/ payment towards incremental liability on account of gratuity and compensated absences since actuarial valuation is done for the Company as a whole.



- (ii) Transaction mentioned above are exclusive of Goods and Services Tax (GST), wherever applicable.
- (iii) No amount has been provided as doubtful debt or advance written off or written back in the year in respect of debts due from/ to above Related Parties.
- (iv) Transactions and balances relating to reimbursement of expenses to/from the above Related Parties have not been considered in the above disclosure.
- (b) Disclosure as required under SEBI (Listing Obligations and Disclosure Requirements) (Amendment) Regulations, 2018 in respect of transactions with an entity viz. "The Punjab Produce & Trading Company Private Limited" belonging to the promoters/promoter group which holds 10% or more shareholding in the Company [excluding an entity already covered under Note No.: 39(a)(I)]:

(₹ in lakhs)

SI. No.	Nature of Transactions	2022-23	2021-22
(i)	Interest paid on Inter Corporate Loan	54.25	450.41
(ii)	Dividend Paid	129.14	129.14
(iii)	Outstanding Balance of Inter Corporate Loan	-	3000.00

40. Disclosure as required under the Micro Small and Medium Enterprises Development Act, 2006 read with Notification No. GSR 679 (E) dated 4th September, 2015 to the extent available/ascertained:

(₹ in lakhs)

SI. No.	Particulars	As at 31 st March, 2023	As at 31st March, 2022
(i)	The principal amount and interest due thereon remaining unpaid to any supplier at the end of each financial year.	5925.59	2713.82
(ii)	The amount of interest paid by the buyer in terms of Section 16 of the Micro Small and Medium Enterprise Development Act 2006 along with the amounts of the payment made to the supplier beyond the appointed day.	-	-
(iii)	The amount of interest due and payable for the period of delay in making payment (which have been paid but beyond the appointed day during the year) but without adding the interest specified under the Micro Small and Medium Enterprise Development Act 2006.	-	-
(iv)	The amount of interest accrued and remaining unpaid.	-	-
(v)	The amount of further interest remaining due and payable in the succeeding year until such date when the interest dues as above are actually paid to the small enterprise for the purpose of disallowance as a deductible expenditure under Section 23 of the Micro Small and Medium Enterprise Development Act 2006.	-	-

41. Leases:

(a) Lease Liabilities Reconciliation:

(₹ in lakhs)

SI. No.	Particulars	2022-23	2021-22
(i)	Opening Balance of Lease Liability	748.28	866.01
(ii)	Adjustment during the year	-	(63.33)
(iii)	Interest on lease liabilities	58.84	73.67
(iv)	Repayment/ Actual Rent	(142.88)	(128.07)
(v)	Closing Balance of Lease Liability*	664.24	748.28

It comprises of Non-Current Lease Liability of ₹ 567.84 lakhs (₹ 664.22 lakhs) and Current Lease Liability of ₹ 96.40 lakhs (₹ 84.06 lakhs).



- (b) The Company has taken certain offices and residential premises/facilities under operating lease/ sub-lease agreements for short period and applied the practical expedient for accounting of short term leases i.e. it has recognised lease payments as expense as per para 6 of Ind AS-116 instead of recognising the lease transaction as right of use asset with corresponding lease liability as required under para 22 of Ind AS-116. Accordingly, the aggregate lease rental of ₹ 555.38 lakhs (₹ 449.27 lakhs) on such leases has been charged to the statement of Profit and Loss.
- (c) Indefeasible Right-of-Usage (IRU) Agreement(s)

The disclosure relating to Indefeasible Right-of-Usage (IRU) Agreement(s) entered into by the Company with certain customers for providing telecommunications cable network connectivity is given herein:

(₹ in lakhs)

SI. No.	Particulars	2022-23	2021-22
(i)	Revenue from IRU recognised as an Outright Sale	21616.23	26498.53
(ii)	Cost of Sale and Warranty	18695.58	23063.07
(iii)	Profit Recognised [(i)-(ii)]	2920.65	3435.46

42. Disclosure relating to Provisions for Warranty in accordance with Ind AS 37 "Provisions Contingent Liabilities and Contingent Assets":

(₹ in lakhs)

Particulars	2022-23	2021-22
At the beginning of the Year	4102.18	3977.72
Arising during the year	432.32	1700.15
Utilized/Written Back during the year	2297.51	1575.69
At the end of the year	2236.99	4102.18

43. Disclosure on Corporate Social Responsibility Expenses:

- (a) Gross amount required to be spent by the Company during the year in pursuance to the provisions of Section 135 of the Companies Act, 2013 and rules made thereunder ₹ 268.36 lakhs (₹ 358.71 lakhs) including ₹ 1.51 lakhs towards interest income on unutilised CSR transferred to a separate bank account pertaining to ongoing project for the financial year 2021-22.
- (b) Details of amount actually spent by the Company:

(₹ in lakhs)

SI.	Particulars		2022-23			2021-22	
No.		Amount Spent	Amount earmarked but Yet to be Spent	Total	Amount Spent	Amount earmarked but Yet to be Spent	Total
(i)	Construction/acquisition of any Asset — Contribution to an approved/registered trust 'Madhav Prasad Priyamvada Birla Apex Charitable Trust', in which a director and his relative are trustees, for undertaking the following approved CSR projects/programmes/activities - Promoting Health Care including preventive health care and sanitation facilities, Disaster Management Development of medical facilities at M.P. Birla Hospital, Satna by way of setting up of Oxygen Gas Generation PSA Plant, Purchase of Ventilators, Microscope, Endoscopy and other medical instruments and equipment for Department of Neuro Surgery, Medical equipment and instruments for Department of Laparoscopic Surgery, Hospital Beds and Furniture.		-		150.30	176.16	326.46
	- Part cost of construction of a new block for expansion of Hospital Beds in the existing building of M.P. Birla Hospital, Satna (M.P.)		165.00	175.00	-	-	-





(₹ in lakhs)

SI.	Particulars		2022-23		2021-22		
No.		Amount Spent	Amount earmarked but Yet to be Spent	Total	Amount Spent	Amount earmarked but Yet to be Spent	Total
	 Promoting Education, including education relating to culture, special education, employment enhancing vocational skills and livelihood enhancement projects 						
	 Construction of new School Building at Chitrakoot (Satna) to be named as "Priyamvada Birla Vedic and Sanskrit Vidyapeeth" for Promotion of Sanskrit language and Indian culture' under the aegis of Shree Balram Deshik Sanskrit Vidyapith. 	51.51	26.20	77.71	-	-	_
	Total (i)	61.51	191.20	252.71	150.30	176.16	326.46
(ii)	Other Purposes –						
	Direct Contribution for approved CSR Projects/programmes/activities.						
	■ Animal Welfare	1.20	-	1.20	1.20	-	1.20
	Operation and maintenance of an Ambulance	1.71	-	1.71	2.11	-	2.11
	 Operation and maintenance of an Automated Scavenging Machine 	2.49	-	2.49	2.19	-	2.19
	Eradicating hunger, poverty and malnutrition, promoting health care including preventive health care and sanitation and making available safe "drinking water" and "disaster management", including relief and rehabilitation activities.	-	-		26.75	-	26.75
	 Promotion of education relating to cultureHar Ghar Tiranga campaign under the aegis of Azadi Ka Amrit Mahotshav 	10.25	_	10.25	-	-	-
	Total (ii)	15.65	-	15.65	32.25	-	32.25
	Grand Total (i+ii)	77.16	191.20	268.36	182.55	176.16	358.71

Notes:

- (a) The balance unspent CSR amount of ₹ 191.20 lakhs pertaining to Ongoing CSR Project(s) 2022-23 has been transferred subsequent to the end of the year in a Special Bank Account within the time prescribed therefor as per the provisions of sub-section (6) of Section 135 of the Companies Act, 2013 read with rules made and clarifications issued thereunder.
- (b) The balance unspent CSR amount of ₹ 176.16 lakhs pertaining to an Ongoing CSR Project 2021-22 has been duly spent on the project concerned during the financial year 2022-23.

44. Details of Loans given, Investments made and Guarantee given covered under section 186(4) of the Companies Act, 2013:

(a) Corporate Guarantee given:

(₹ in lakhs)

Name of the Company	As at 31 st March, 2023	Purpose
Birla Cable Limited (BCL)	21800.00	*Cross corporate guarantee given to consortium of Banks as collateral against working capital credit facilities granted to BCL.

^{*} BCL has also given a cross corporate guarantee of ₹ 192500.00 lakhs (₹ 271000.00 lakhs) against total credit facilities availed by the Company from consortium of banks.

(b) Investments made: Details of Investments made are given in Note No. 5. Further, no loans within the meaning of Section 186 of the Companies Act, 2013 have been given by the Company requiring disclosure, save and except loans and/or advances made by the Company to its employees in accordance with the conditions of service applicable to employees read together with remuneration policy of the Company as disclosed in Note No. 6 & Note No.12.



45. Fair Value of Financial Assets and Financial Liabilities:

(₹ in lakhs)

SI.	Particulars	Fair	Note	As at 31st	March, 2023	As at 31st	March, 2022
No.		Value Hierarchy	No.	Carrying Value	Fair Value	Carrying Value	Fair Value
I	Financial Assets						
(a)	At Fair Value through Other Comprehensive Income (FVTOCI)						
	-Investment in Quoted Equity Instruments	Level 1	Α	7226.92	7226.92	9088.76	9088.76
	-Investment in Un-Quoted Equity Instruments	Level 3	В	246.63	246.63	132.79	132.79
(b)	At Cost/Amortised Cost						
	-Investment in Wholly Owned Subsidiaries, Joint Venture Entity & Associates		В	12948.26	12948.26	12948.26	12948.26
	-Trade Receivables)		102680.14	102680.14	70844.78	70844.78
	-Other Financial Asset		С	6011.64	6011.64	3482.90	3482.90
	-Cash and Cash Equivalents			3610.92	3610.92	419.17	419.17
	-Other Bank Balances)		923.90	923.90	858.96	858.96
(c)	At Fair Value through Profit & Loss (FVTPL)						
	[Provision for MTM on Derivative Instruments (Net)]						
	-Foreign Exchange Forward Contract	Level-2	D	-	-	17.20	17.20
	Total Financial Assets			133648.41	133648.41	97792.82	97792.82
II	Financial Liabilities						
(a)	At Amortised Cost						
	-Borrowings)	С	66136.38	66136.38	56385.96	56385.96
	-Trade Payable	}		89083.20	89083.20	34962.00	34962.00
	-Other Financial Liabilities)		3653.29	3653.29	1932.56	1932.56
(b)	At Fair Value through Profit & Loss (FVTPL)						
	[Provision for MTM on Derivative Instruments (Net)]						
	-Foreign Exchange Forward Contract	Level-2	D	16.60	16.60	-	-
	Total Financial Liabilities			158889.47	158889.47	93280.52	93280.52

The fair value of financial assets and liabilities is included at the amount at which instruments could be exchanged in a current transaction between the willing parties. The following methods and assumptions were used to estimate the fair value:

- (A) The Company has opted to fair value its quoted equity instruments at its market quoted price through Other Comprehensive Income (OCI), save and except investments in Associates which are valued at cost.
- (B) The Company has opted to fair value its unquoted equity instruments at its Net Asset Value/Adjusted Net Asset Value through OCI, save and except investments in Wholly Owned Subsidiaries, a Joint Venture Entity and an Associate which are valued at cost.
- (C) The fair values of cash and cash equivalents, other bank balances, trade receivables, other current financial assets, short term borrowings, trade payables and other current financial liabilities approximates their carrying amounts largely due to the short-term maturities of these instruments. The Company has adopted Effective Interest Rate Method (EIR) for fair valuation of long-term borrowings, non-current financial assets and non-current financial liabilities.
- (D) The fair value of forward exchange and swap contracts is based on valuation certificate given by respective banks.



Fair Value Hierarchy

- Level 1 Quoted prices (unadjusted) in active markets for identical assets or liabilities.
- Level 2 Inputs other than quoted prices included within Level 1 that are observable for the asset or liability either directly (i.e. as prices) or indirectly (i.e. derived from prices).
- Level 3 Inputs for the assets or liabilities that are not based on observable market data (unobservable inputs).

46. Financial Risk Management Objectives and Policies:

The Company's activities are exposed to a variety of Financial Risks from its Operations. The key financial risks include Market Risk, Credit Risk and Liquidity Risk.

(a) Market Risk:

Market Risk is the risk that the fair value of future cash flows of a financial instrument will fluctuate because of changes in market prices. Market Risk comprises mainly four types of Risk: Foreign currency Risk, Interest rate Risk, Rights of the Way and other Contractual Obligation Risk. Other Price Risk such as Commodity Price risk and Equity Price Risk.

(i) Foreign Currency Risk:

Foreign Currency Risk has underlying risk that the fair value or future cash flows of an exposure will fluctuate because of changes in foreign exchange rates. The Company is exposed to foreign exchange risk arising from foreign currency transactions of imports, exports and borrowings primarily with respect to USD and EURO. The Company's exports are denominated generally in USD and EURO, thereby providing a natural hedge to that extent against foreign currency payments on account of imports of raw materials and/or the repayment of borrowings and interest thereon. The foreign currency transaction risk is also managed through selective hedging programmes by way of forward contracts including for underlying transactions having firm commitments or highly probable forecast of crystallisation.

The Company uses forward exchange contracts to hedge its exposure in foreign currency. The details of foreign currency exposures hedged by derivative instruments and those that have not been hedged are as follows:

Particulars	As	at 31st March	, 2023	As at 31st March, 2022		
	In Foreig	ın Currency	₹ in lakhs	In Forei	gn Currency	₹ in lakhs
Hedged :						
Financial Liabilities						
Foreign currency exposures covered by Forward Contracts						
Short-term Borrowings	EUR	-	-	EUR	239000.00	199.54
Other Payables	USD	1136296.95	938.24	USD	127857.10	97.39
Firm Commitments	USD	362335.04	299.18	USD	-	-
Financial Assets						
Receivable	USD	988816.04	808.06	USD	-	-
	EUR	3947340.26	3491.42	EUR	1299750.00	1085.16
	GBP	70082.85	70.52	GBP	-	-
Firm Commitments	GBP	50.85	0.05	GBP	-	-
Total Hedged:	USD	2487448.03	2045.48	USD	127857.10	97.39
	EUR	3947340.26	3491.42	EUR	1538750.00	1284.70
	GBP	70133.70	70.57	GBP	-	-
Unhedged :						
Financial Liabilities						
Long-term Borrowings	USD	748700.00	618.20	USD	780825.00	594.75
	EUR	778180.00	705.65	EUR	1761425.00	1507.60
Short-term Borrowings	USD	-	-	USD	475947.16	362.53



Particulars	As	at 31st March	, 2023	As	at 31st March,	2022
	In Foreig	In Foreign Currency ₹ in la		In Forei	n Currency	₹ in lakhs
Other Payables	USD	377698.82	311.87	USD	401745.08	306.01
	EUR	1338626.20	1213.87	EUR	11469.27	9.82
	CHF	55.00	0.05	CHF	-	-
	NPR	384675.00	2.40	NPR	-	-
Financial Assets						
Receivables	USD	354766.84	289.92	USD	911995.48	686.91
	EUR	945896.51	836.65	EUR	1547157.85	1291.72
	GBP	-	-	GBP	193.31	0.19
Bank Balances	EUR	8.00	0.01	EUR	-	-
	NPR	243543.00	1.52	NPR	-	-
Net Unhedged Exposure	USD	771631.98	640.15	USD	746521.76	576.38
	EUR	1170901.69	1082.86	EUR	225736.42	225.70
	GBP	-	-	GBP	(193.31)	(0.19)
	CHF	55.00	0.05	CHF	-	-
	NPR	141132.00	0.88	NPR	-	-

Foreign Currency Sensitivity:

The following table demonstrates the sensitivity to a reasonably possible change in USD/EURO with all other variables held constant. The impact on Company's profit before tax is due to changes in the fair value of monetary assets and liabilities consequent to changes in the foreign exchange rate as under:

(₹ in lakhs)

Particulars	2022-23	2021-22
Change in USD	(+)5%	(+)5%
Effect on Profit before Tax	(32.01)	(28.82)
Change in USD	(-)5%	(-)5%
Effect on Profit before Tax	32.01	28.82

(₹ in lakhs)

Particulars	2022-23	2021-22
Change in EURO	(+)5%	(+)5%
Effect on Profit before Tax	(54.14)	(11.29)
Change in EURO	(-)5%	(-)5%
Effect on Profit before Tax	54.14	11.29

(ii) Interest Rate Risk:

Interest rate risk has underlying risk that the fair value of future cash flows of a financial instrument will fluctuate because of changes in market interest rates. Any changes in the interest rates could have unforeseen impact on Company's cost of borrowings, thus impacting the profit and loss. The Company mitigates this risk by regularly assessing the market scenario, finding appropriate financial instruments like interest rate negotiations and low cost instruments like fixed interest bearing Redeemable Non-Convertible Debentures.

(₹ in lakhs)

Тур	pe of Exposure	As at 31 st March, 2023	
A.	Fixed Rate Borrowings	-	1597.61
B.	Variable Rate Borrowings (including Short-Term Borrowings)	66136.38	54788.35

151



Interest Rate Sensitivity:

The following table demonstrates the sensitivity to a reasonably possible change in interest rates on affected financial assets.

(₹ in lakhs)

Particulars	2022-23	2021-22
Interest Rate increase by 0.25% (25 basis points)	(165.34)	(136.97)
Interest Rate decrease by 0.25% (25 basis points)	165.34	136.97

(iii) Rights of the Way and other Contractual Obligation Risk:

The Rights of the Way and other permission are subject to governing terms and conditions and varying interpretations each of which may result in modifications, expiry of terms, additional payments and/or restoration liability which could adversely affect the passive optical fibre cable networks under IP-1/Turnkey Projects. Further, the contracts/ IRU agreements with customers have certain underlying obligations relating to rectification, replacement and major maintenance of the network during the validity period of such agreements. The Company makes provision for warranty for the same as per management's best estimates of expected cost to meet such obligations.

(iv) Commodity Price Risk:

The Company is affected by the price volatility of certain commodities. Its operating activities require the purchase of raw materials and bought out components for manufacturing of Cables and Turnkey Contract & Services respectively. It requires a continuous supply of certain raw materials & bought out components such as optical fibre, copper, aluminium, plastic and polymers, ducts, power cables, conductors, transformers, fabricated steel, poles etc. To mitigate the commodity price risk, the Company has an approved supplier base to get the best competitive prices for the commodities and also to manage the cost without any compromise on quality.

(v) Equity Price Risk:

The Company is exposed to equity price risk arises from Investments in Quoted Equity Shares held by the Company and classified in the Balance Sheet at cost and at fair value through OCI. Having regard to the nature of quoted equity shares, intrinsic worth, intent and long term nature of investments, fluctuation in market prices are considered acceptable and do not warrant any management estimation.

(b) Credit Risk:

Credit risk is the risk that a customer or counterparty to a financial instrument fails to perform or pay the amounts due causing financial loss to the Company. The Company is exposed to credit risk from its operating activities primarily arising from Trade Receivables from customers and other financial instruments, Corporate guarantee given to banks as collateral against term loan(s) and working capital credit facilities to a body Corporate, Birla Cable Limited.

Customer credit risk is managed by each business segment and is subject to the Company's established policy, procedures and control framework relating to customer credit risk management. The Company assesses the credit quality of the counterparties taking into account their financial position and credit worthiness, on the age of specific receivable balance and the current and expected collection trends, age of its contracts in progress, historically observed default over the expected life of trade receivables. Company's EPC business segment customers profile include Government owned utilities/ and both public and private telecom sector operators and service providers. Credit risk on Receivables is limited due to the Company's large and diverse customer base which includes public sector enterprises, Central/State utilities and private corporates. Credit risk is reduced to a significant extent if the projects(s) are funded by the Central and State Governments and also by receiving pre-payments (including mobilization advances) and achieving project completion milestone within the contracted completion schedule. Credit risk is also actively managed by securing payment through Letter of credit, advance payments and bill discounting without recourse to the Company. Outstanding Customer Receivables are regularly monitored and assessed. Impairment allowance for Trade Receivables if any, is provided on the basis of respective credit risk of individual customer as on the reporting date.

The lenders assesses the credit quality of Birla Cable Limited on a regular basis. Further, considering its financial position, intrinsic value, business profile and future growth prospects, the credit risk is low. The Company has also accepted corporate guarantee from Birla Cable Limited (Cross corporate guarantee) against its total credit facilities and term loan(s) availed from its consortium of banks.

The fixed deposits with banks predominantly comprises of margin money against bank guarantees, letter(s) of credit, etc. as per the terms of sanction of non fund based credit facilities and the Company are not exposed to credit risk based on historical records of no or stray cases of invocation of bank guarantees or devolvement of LC's.



(c) Liquidity Risk:

Liquidity risk is the risk where the Company may encounter difficulty in meeting the obligations associated with its financial liabilities that are settled by delivering cash or another financial asset. The Company's approach is to ensure as far as possible that it will have sufficient liquidity to meet its liabilities when due.

The table below summarises the maturity profile of Company's financial liabilities based on contractual payments:

(₹ in lakhs)

Particulars	Total	Payable on Demand*	Upto 12 Months	1 to 5 Years	More than 5 Years
As at 31st March, 2023					
Borrowings*	66136.38	19149.39	10805.96	36181.03	-
Lease Liability	664.24	-	96.40	567.83	0.01
Trade and Other Payables	92088.85	85.93	92002.92	-	-
Total	158889.47	19235.32	102905.28	36748.86	0.01
As at 31st March, 2022					
Borrowings*	56385.96	27373.93	11877.52	17134.51	-
Lease Liability	748.28	-	84.06	635.89	28.33
Trade and Other Payables	36146.28	125.34	36010.38	10.56	-
Total	93280.52	27499.27	47971.96	17780.96	28.33

^{*} Including working capital facilities from consortium of banks which are renewable every year.

47. Joint Operations (Unincorporated Entity):

Name of Entity	Partner Name	Principal Place	Principal Activity	Company's Interest	Particulars about Assets/ Liabilities of the Joint Operations
Vindhya Telelinks Limited- Gaja Engineering Pvt. Ltd. JV	Gaja Engineering Pvt. Ltd.	India	Engineering, Procurement & Construction (EPC) Services	During the financial year 2022-23, the Company's share of Gross Revenue aggregates to ₹ 142875.51 lakhs out of Total Gross Revenue of ₹ 152097.23 lakhs of the Joint Operation.	liabilities ₹ 75207.88

48. Ageing of Capital-Work-in Progress (CWIP) and Intangible Assets Under Development:

(₹ in lakhs)

CWIP for Project in Progress	Amou	Amount in CWIP for a period of (Ageing Schedule)				
		Less than 1-2 Years 2-3 Years More than 3 Years				
As at 31st March, 2023*	2356.78	-	-	-	2356.78	
As at 31st March, 2022	69.31	-	-	-	69.31	

^{*} Includes Capital Goods in Transit of ₹ 1313.16 lakhs.

Note: There is no item/project whose completion is overdue or has exceeded it's original cost as compare to it's original plan as at 31st March, 2023 and 31st March, 2022.

(₹ in lakhs)

Intangible Assets Under Development	Amount in Intangible Assets Under Development for a period of					
	Less than 1 Year	1-2 Years	2-3 Years	More than 3 Years		
As at 31st March, 2023	6.12	1.23	-	-	7.35	
As at 31st March, 2022	1.23	-	-	-	1.23	

153



49. Capital Management:

The Company's primary objective with respect to capital management is to ensure continuity of business and support the growth of the Company while at the same time provide reasonable returns to its various stakeholders and maximise shareholders value. In order to achieve these objectives, requirement of capital is reviewed periodically with reference to operating and business plans that take into account capital expenditure and strategic investments. Sourcing of capital is done through judicious combination of equity/ internal accruals and borrowings, both short term and long term. The capital structure is governed by policies approved by the Board of Directors and the Company monitors capital by applying net debt (total borrowings less investments and cash and cash equivalents) to equity ratio. The Company manages its capital structure and make adjustments in the light of changes in economic conditions and the requirements of financial covenants attached to the interest bearing loans and borrowings that define capital structure requirements. No changes were made in the objectives, policies or processes for managing capital during the year ended 31st March, 2023 or corresponding previous year.

(₹ in lakhs)

Particulars	As at 31 st March, 2023	
Borrowings	66136.38	56385.96
Less: Cash and Cash Equivalents	3610.92	419.17
Net Debt	62525.46	55966.79
Equity Share Capital	1185.09	1185.09
Other Equity	112488.35	99739.04
Total Capital	113673.44	100924.13
Capital and Net Debt	176198.90	156890.92
Gearing Ratio	35.49%	35.67%

- Additional Regulatory Information pursuant to amendment in Schedule III of the Companies Act, 2013 as notified vide Notification No. GSR 207(E) dated 24.03.2021 has been given to the extent applicable to the Company and not disclosed elsewhere.
 - (a) Compliance with number of layers of companies:
 - No layers of companies has been established beyond the limits prescribed under clause 87 of section 2 of the Companies Act, 2013 read with Companies (Restriction on number of Layers) Rules, 2017.
 - (b) Detail of Relationship with Struck Off Companies:
 - (A) Trade Payable:

(₹ in lakhs)

SI. No.	Name of the Struck Off Company	Balance outstanding as at 31.03.2023	Balance outstanding as at 31.03.2022	Relationship with Struck Off Company
1	Aman Suraksha Seva Private Limited	1.25	1.25	
2	Figuration Projects Private Limited	0.27	0.61	
3	Golden Rule Infrastructure Private Limited	0.67	0.67	
4	J.B.M. Infra Private Limited	0.74	0.74	
5	J D C Infra Private Limited	5.30	5.30	
6	Krisht Construction Private Limited	0.72	2.54	
7	Omega Infracommunications Private Limited	4.28	4.28	Not a related
8	Omega Towers And Infrastructures Private Limited	1.18	1.18	party
9	Sumedha Tradex Private Limited	0.64	0.64	
10	Tirhut Powertel Industries Private Limited	0.70	0.70	
11	Tuff Secusys & Allied Services Private Limited	-	-	
12	Uniqestar Engineers Private Limited	-	-	
13	JJMD Infrra Develop Private Limited	6.88	6.88	
14	Bright Steel	-	-	



(B) Share Held by Struck Off Companies:

SI. No.	Name of the Struck Off Company	Balance outstanding as at 31.03.2023 (No. of Shares)	at 31.03.2022	with Struck Off Company
1	Rajshree Merchantiles Pvt. Ltd.	97	97	Not a related
2	Sainson Investments Pvt. Ltd.	1	1	party

(c) Undisclosed income:

No transactions have been recorded in the books of account that has been surrendered or disclosed as income during the year in the tax assessments under the Income Tax Act,1961(Previous Year ₹ Nil).

- (d) The Company has not advanced or loaned or invested funds to any other person(s) or entity(ies), including foreign entities (Intermediaries) with the understanding (whether recorded in writing or otherwise) that the Intermediary shall:
 - (i) Directly or indirectly lend or invest in other persons or entities identified in any manner whatsoever by or on behalf of the company (Ultimate Beneficiaries); or
 - (ii) Provide any guarantee, security or the like on behalf of the Ultimate Beneficiaries.
- (e) The Company has not received any fund from any other person(s) or entity(ies), including foreign entities (Funding Party) with the understanding (whether recorded in writing or otherwise) that the Company shall:
 - (i) Directly or indirectly lend or invest in other persons or entities identified in any manner whatsoever by or on behalf of the Funding Party (Ultimate Beneficiaries); or
 - (ii) Provide any guarantee, security or the like on behalf of the Ultimate Beneficiaries.
- (f) Title deeds of all the immoveable properties are held in the name of the Company.
- (g) No proceeding has been initiated or pending against the Company for holding any benami property under the Benami Transactions (Prohibition) Act, 1988 and rules made thereunder.
- (h) Ratio Analysis:

SI. No.	Ratio	Numerator	Denominator	As at 31st March, 2023	As at 31st March, 2022	Variance (%)
(i)	Current Ratio	Current Asset	Current Liability	1.72	1.93	-11.15%
(ii)	Debt-Equity Ratio	Total Debt	Total Equity	0.61	0.60	1.77%
(iii)	Debt Service Coverage Ratio	Earning Available for Debt Service	Debt Service	1.38	0.93	48.79%
(iv)	Return on Equity	Net Profit after Tax less Preference Dividend	Average Shareholder's Equity	0.15	0.09	62.81%
(v)	Inventory Turnover Ratio	Sales	Average Inventory	3.35	1.75	91.80%
(vi)	Trade Receivable Turnover Ratio	Net Sales	Average Trade Receivables	2.62	1.40	86.94%
(vii)	Trade Payable Turnover Ratio	Purchases	Average Trade Payables	2.97	3.20	-7.23%
(viii)	Net Capital Turnover Ratio	Net Sales	Working Capital	2.56	1.55	64.63%
(ix)	Net Profit Ratio	Net Profit	Net Sales	5.32%	6.39%	-16.74%
(x)	Return on Capital Employed	Earning before Interest and Tax	Capital Employed	14.99%	10.85%	38.14%
(xi)	Return on Investment in Shares	Income from Investment	Value of Investment	-1.27%	26.16%	-104.85%



Notes: Explanation for changes in Ratio by more than 25%

- Debt Service Coverage Ratio improved due to increase in profitability.
- Return on Equity improved due to higher profitability of the current year as compared to previous year.
- Inventory Turnover Ratio improved due to higher turnover in current year as compared to previous year.
- (iv) Trade Receivable Turnover Ratio improved due to higher turnover in current year as compared to previous year.
- Net Capital Turnover Ratio improved due to higher turnover in current year as compared to previous year.
- (vi) Return on Capital Employed Ratio improved due to higher profitability in current year as compared to previous year.
- (vii) Return on Investment declined primarily due to decline in the aggregate market value of the quoted Equity Instruments.
- 51. The Quarterly Returns or Statement submitted to Banks pursuant to working capital facilities provided, are materially in agreement with Books of Accounts.
- 52. Previous year figures have been regrouped/rearranged, wherever considered necessary to conform to current year classification. The figures in brackets are those in respect of the previous accounting year.

Signature to Notes 1 to 52

For and on behalf of the Board of Directors

Harsh V. Lodha (DIN: 00394094)

Chairman

Y.S. Lodha

Managing Director & CEO

(DIN: 00052861)

Chief Financial Officer Saurabh Chhajer

Dinesh Kapoor

Company Secretary

Place: Satna

Dated: May 18, 2023

As per our attached report of even date.

For BGJC & Associates LLP Chartered Accountants

Firm Registration No. 003304N/N500056

Pranav Jain Partner

Membership No. 098308

Place: New Delhi Dated: May 18, 2023



INDEPENDENT AUDITOR'S REPORT

To the Members of Vindhya Telelinks Limited

Report on the Audit of Consolidated Financial Statements

Opinion

We have audited the accompanying consolidated financial statements of Vindhya Telelinks Limited (including its joint operations) (the "Holding Company"), its joint venture and associates (the Holding Company, its joint venture and associates together referred to as the "Group"), which comprise the consolidated Balance Sheet as at March 31, 2023, the consolidated Statement of Profit and Loss (including Other Comprehensive Income), the consolidated Statement of Changes in Equity and the consolidated Statement of Cash Flows for the year ended on that date, and a summary of the significant accounting policies and other explanatory information (hereinafter referred to as "the consolidated financial statements").

In our opinion and to the best of our information and according to the explanations given to us, the aforesaid consolidated financial statements give the information required by the Companies Act, 2013 (the "Act") in the manner so required and give a true and fair view in conformity with Indian Accounting Standards prescribed under section 133 of the Act. 2013 ('the Act') read with the Companies (Indian Accounting Standards) Rules, 2015, as amended ("Ind AS") and other accounting principles generally accepted in India, of the consolidated state of affairs of the Group as at March 31, 2023, the consolidated profit, total consolidated comprehensive income, the consolidated changes in equity and consolidated cash flows for the year ended on that date.

Basis for Opinion

We conducted our audit of the consolidated financial statements in accordance with the Standards on Auditing ("SA"s) specified under Section 143(10) of the Act. Our responsibilities under those Standards are further described in the Auditor's Responsibilities for the Audit of the Consolidated Financial Statements section of our report. We are independent of the Group in accordance with the Code of Ethics issued by the Institute of Chartered Accountants of India ("ICAI") together with the ethical requirements that are relevant to our audit of the consolidated financial statements under the provisions of the Act and the Rules made thereunder, and we have fulfilled our other ethical responsibilities in accordance with these requirements and the ICAI's Code of Ethics. We believe that the audit evidence obtained by us is sufficient and appropriate to provide a basis for our audit opinion on the consolidated financial statements.

Emphasis of Matter

We draw attention to Note No. 52 of the consolidated financial statements in respect of the financial statements of three wholly owned subsidiaries of the Holding Company not being considered for consolidation since April 1, 2021 due to the reason explained therein.

Our opinion on the Consolidated Financial Statements is not modified in respect of this matter.

Key Audit Matters

Key audit matters are those matters that, in our professional judgment, were of most significance in our audit of the consolidated financial statements of the current period. These matters were addressed in the context of our audit of the consolidated financial statements as a whole, and in forming our opinion thereon, and we do not provide a separate opinion on these matters. We have determined the matters described below to be the key audit matters to be communicated in our report.

Key Audit Matter Revenue recognition for construction contracts Our audit procedure included, among others: (including an associate company):

In respect of construction contracts, the management is required to make various accounting estimates and . judgements for the purpose of revenue recognition over time like identification of performance obligation, determination of transaction price, the stage of completion, the timing of revenue recognition, estimated project costs and revenue. The process among others, take into consideration contract risks, price variation claims, liquidated damages & penalties, periodic certification from customers, recoverability of trade receivables. The Company periodically reviews the estimates involved and any cumulative effect of such changes are recognized in the period in which such . changes are determined.

Given the significance of the revenue recognition as stated above, we determined this to be a key audit matter.

We obtained an understanding of the process followed by the Company in determination of the estimates and contract revenue.

Audit Response

- We performed walkthrough procedures over the process of identification of performance obligation.
- We tested the design and implementation of internal control over the quantification of the estimates used as well as the operating effectiveness of such control.
- We tested segregation of duties while recording the contracts in the Company's information system and recognising revenue from such contracts.
- We performed substantive procedures as considered appropriate in accordance with standard on auditing.
- We tested appropriateness of the disclosures in the financial statements in respect of such construction contracts to ensure compliance with Ind AS 115.

Based on our work as stated above, no significant deviations were observed.



be a key audit matter.

Key Audit Matter Audit Response Indefeasible Right to Use (IRU) - Lease arrangements: Our audit procedure included, among others:

The Company as a lessor enters into certain noncancellable long-term finance lease arrangements for passive optical fibre cable networks under IP-1 on Indefeasible Right to Use (IRU) basis. As per the accounting policy, these transactions are treated as Outright-sales. Profit or loss resulting from outright sales is recognized in the statement of profit and loss immediately. The cost of sales and carrying amount of unsold passive optical fibre network under IP-1 are required to be determined. This determination involves making estimates and judgement with respect to allocation of materials, subcontracting cost and other costs on the basis of total estimated fibre pairs/duct observed. to be sold under a specific route. The estimates and underlying assumptions are reviewed on a periodic basis. Given the significance of the IRU in the financial statements as at March 31, 2023, we determined this to

We obtained an understanding of the accounting treatment followed for revenue recognition vis-à-vis IRU contracts entered into by the Company.

- We tested the terms and conditions of the contracts and evaluating the point of transfer of control.
- We tested the estimates involved in allocation of cost of sales of IRU network and that of unsold portion of the network and basis of estimating the net realisable value.
- We tested the adequacy of the disclosures in the Notes to the consolidated financial statements.

Based on our work as stated above, no significant deviations were observed.

Valuation of trade receivables in view of the risk of credit losses (including an associate company):

Trade receivables is a significant item in the Company's financial statements as at March 31, 2023 and assumptions used for estimating the credit loss on receivables is an area which is determined by management's judgment.

The Company makes an assessment of the estimated credit losses on trade receivables based on credit risk, project status, past history, latest discussion/correspondence with the customer. Given the significance of these receivables in the financial statements as at March 31, 2023, we determined this to be a key audit matter.

Our audit procedure included, among others:

- We assessed the company's processes and controls relating to the monitoring of trade receivables and considered ageing to identify collection risks.
- We inquired with senior management regarding status of collectability of the receivables and discussed material outstanding balances with the senior management.
- We obtained evidence of receipts subsequent to the year end from the customers.
- We assessed management's assumptions used to calculate the impairment loss on trade receivables, through analyses of ageing of receivables, assessment of significant overdue trade receivables.
- We assessed the overall reasonableness of the allowance for doubtful debts.

Based on our work as stated above, no significant deviations were observed.

Recoverability of MAT credit entitlement in future – Relating to an associate Company:

An associate has recognised deferred tax assets mainly on account of tax credit available for set off (Minimum Alternate Tax) under the Income Tax Act, 1961. Under Ind AS 12 – Income Taxes, deferred tax assets shall be recognised to the extent that it is probable that future taxable profit will be available against which the unused tax credit can be utilised.

The assessment of valuation of deferred tax assets requires significant management judgement and estimation. This includes, amongst others, making estimation of long-term future profitability, future revenue from proposed projects and tax regulations and developments.

As a result, the recognition of the deferred tax asset by an Associate and its consequent impact (Holding company's share in Associate) on the Net Assets and Profit of the Consolidated Financial Statements has been considered significant.

Audit procedures included, among others, review of:

- the appropriateness of the methodology applied by the associate Company with applicable Indian accounting standards and applicable taxation laws along with the future business forecast of taxable profits.
- the likelihood of the associate Company to utilize the available MAT credit entitlements in the future with underlying projections and assumptions relating to future estimated profits, future capitalisations and depreciation allowance thereon and future estimates of taxable income.
- the adequacy of the associate company's disclosures on deferred tax assets and assumptions used.



Kev Audit Matter

Company:

An associate is exposed to different laws, regulations and interpretations thereof which encompasses direct/ indirect taxation and legal matters. In the normal course of its business, provisions and contingent liabilities. may arise from legal and tax proceedings, including regulatory and other Governmental proceedings, constructive obligations as well as investigations by authorities and commercial claims.

Based on the nature of regulatory and legal cases its management applies significant judgement when considering whether, and how much, to provide for the potential exposure of each matter.

These estimates could change significantly over time as new facts emerge and each legal case progresses. Given the inherent complexity and magnitude of potential exposures and the judgement necessary to estimate the amount of provisions required or to determine required disclosures, this is a key audit matter.

Audit Response

Litigations and Claims - Relating to an associate Audit procedure, in response to this key Audit Matter included, among others:

- Assessment of the process and relevant controls implemented to identify legal and tax litigations and pending administrative proceedings of the associate company.
- Assessment of assumptions used in the evaluation of possible legal and tax risks by the legal and tax department of the associate company considering the legal precedence and other rulings in similar cases.
- Inquiry with the legal and tax divisions of the associate company regarding the status of the most significant disputes and perusal of the relevant documentation.
- Taking note of opinion received from the experts, where available.

Review of the adequacy of the disclosures in the notes to the consolidated financial statements.

Information other than the financial statements and auditor's report thereon

The Holding Company's Board of Directors is responsible for the other information. The other information comprises the information included in the Annual Report but does not include the consolidated financial statements, standalone financial statements and our auditor's report thereon.

Our opinion on the consolidated financial statements does not cover the other information and we do not express any form of assurance conclusion thereon.

In connection with our audit of the consolidated financial statements, our responsibility is to read the other information, consider whether the other information is materially inconsistent with the consolidated financial statements or our knowledge obtained during the course of our audit or otherwise appears to be materially misstated.

Based on the work we performed, we concluded that there is no material misstatement of this other information.

Management's and Board of Directors' Responsibility for the Consolidated Financial Statements

The Holding Company's Board of Directors is responsible for the matters stated in section 134(5) of the Act with respect to the preparation and presentation of these consolidated financial statements that give a true and fair view of the consolidated financial position, consolidated financial performance including other comprehensive income, consolidated changes in equity and consolidated cash flows of the Group in accordance with Ind AS and other accounting principles generally accepted in India. The respective Boards of Directors of the companies included in the Group are responsible for maintenance of the adequate accounting records in accordance with the provisions of the Act for safeguarding the assets of the Group and for preventing and detecting frauds and other irregularities; selection and application of appropriate accounting policies; making judgments and estimates that are reasonable and prudent; and design, implementation and maintenance of adequate internal financial controls, that were operating effectively for ensuring the accuracy and completeness of the accounting records, relevant to the preparation and presentation of the financial statements that give a true and fair view and are free from material misstatement, whether due to fraud or error, which have been used for the purpose of preparation of the consolidated financials statements by the Directors of the Holding Company, as aforesaid.

In preparing the consolidated financial statements, the respective Board of Directors of the companies included in the Group is responsible for assessing the ability of the respective entities to continue as a going concern, disclosing, as applicable, matters related to going concern and using the going concern basis of accounting unless the respective Boards of Directors either intends to liquidate their respective entities or to cease operations, or have no realistic alternative but to do so.

The respective Boards of Directors of the companies included in the Group are also responsible for overseeing the financial reporting process of the Group.

Auditor's Responsibilities for the Audit of the Consolidated Financial Statements

Our objectives are to obtain reasonable assurance about whether the consolidated financial statements as a whole are free from material misstatement, whether due to fraud or error, and to issue an auditor's report that includes our opinion. Reasonable assurance is a high level of assurance, but is not a guarantee that an audit conducted in accordance with SAs will always detect a material misstatement when it exists. Misstatements can arise from fraud or error and are considered material if, individually or in the aggregate, they could reasonably be expected to influence the economic decisions of users taken on the basis of these consolidated financial statements.



As part of an audit in accordance with SAs, we exercise professional judgment and maintain professional scepticism throughout the audit. We also:

- Identify and assess the risks of material misstatement of the consolidated financial statements, whether due to fraud or error, design and perform audit procedures responsive to those risks, and obtain audit evidence that is sufficient and appropriate to provide a basis for our opinion. The risk of not detecting a material misstatement resulting from fraud is higher than for one resulting from error, as fraud may involve collusion, forgery, intentional omissions, misrepresentations, or the override of internal control.
- Obtain an understanding of internal financial controls relevant to the audit in order to design audit procedures that are appropriate in the circumstances. Under section 143(3)(i) of the Act, we are also responsible for expressing our opinion on whether the Holding Company and its associate and joint venture companies which are companies incorporated in India, has adequate internal financial controls system in place and the operating effectiveness of such controls.
- Evaluate the appropriateness of accounting policies used and the reasonableness of accounting estimates and related disclosures made by management.
- Conclude on the appropriateness of management's use of the going concern basis of accounting and, based on the audit evidence obtained, whether a material uncertainty exists related to events or conditions that may cast significant doubt on the ability of the Group to continue as a going concern. If we conclude that a material uncertainty exists, we are required to draw attention in our auditor's report to the related disclosures in the consolidated financial statements or, if such disclosures are inadequate, to modify our opinion. Our conclusions are based on the audit evidence obtained up to the date of our auditor's report. However, future events or conditions may cause the Group to cease to continue as a going concern.
- Evaluate the overall presentation, structure and content of the consolidated financial statements, including the disclosures, and whether the consolidated financial statements represent the underlying transactions and events in a manner that achieves fair presentation.
- Obtain sufficient appropriate audit evidence regarding the financial information of the entities within the Group to express an opinion on the consolidated financial statements.

Materiality is the magnitude of misstatements in the consolidated financial statements that, individually or in aggregate, makes it probable that the economic decisions of a reasonably knowledgeable user of the consolidated financial statements may be influenced. We consider quantitative materiality and qualitative factors in (i) planning the scope of our audit work and in evaluating the results of our work; and (ii) to evaluate the effect of any identified misstatements in the financial statements.

We communicate with those charged with governance regarding, among other matters, the planned scope and timing of the audit and significant audit findings, including any significant deficiencies in internal control that we identify during our audit.

We also provide those charged with governance with a statement that we have complied with relevant ethical requirements regarding independence, and to communicate with them all relationships and other matters that may reasonably be thought to bear on our independence, and where applicable, related safeguards.

From the matters communicated with those charged with governance, we determine those matters that were of most significance in the audit of the consolidated financial statements of the current period and are therefore the key audit matters. We describe these matters in our auditor's report unless law or regulation precludes public disclosure about the matter or when, in extremely rare circumstances, we determine that a matter should not be communicated in our report because the adverse consequences of doing so would reasonably be expected to outweigh the public interest benefits of such communication.

Other matters

- (1) We did not audit the financial statements and other financial information of one associate whose Group's share of profit after tax/ (loss) of ₹ 482.68 lakhs and total comprehensive income of ₹ (265.03) lakhs for the year ended March 31, 2023, has been considered in the financial statements. These financial statements have been audited by the other auditors whose reports have been furnished to us by the Management and our opinion on the Consolidated financial statements, in so far as it relates to the amounts and disclosures included in respect of these associates and our report in terms of sub-section (3) of Section 143 of the Act in so far it relates to the aforesaid associates is based on the reports of the other auditors.
 - Our opinion is not modified in respect of this matter.
- (2) We did not audit the financial statements and other information of an associate and a joint venture. The Consolidated financial statements includes Group's share of profit after tax/(loss) of ₹ 225.95 lakhs and ₹ (477.20) lakhs and total comprehensive income of ₹ 560.39 lakhs and ₹ (479.24) lakhs for the year ended March 31, 2023 for an associate and joint venture, respectively and these financial statements are unaudited and have been furnished to us by the Management. Our opinion on the Consolidated financial statements, in so far as it relates to the amounts and disclosures included in respect of an associate and a joint venture and our report in terms of sub-section (3) of Section 143 of the Act in so far it relates to the aforesaid associate and joint venture, is based solely on such unaudited financial statements. In our opinion and according to the information and explanations given to us by the Management, these financial statements are not material to the Group.

Our opinion is not modified in respect of this matter.



Report on Other Legal and Regulatory Requirements

As required by the paragraph 3(xxi) of Companies (Auditor's Report) Order, 2020 ("the Order") issued by the Central Government of India in terms of section 143(11) of the Act, we report that there are no qualifications or adverse remarks by the respective auditors in the Companies (Auditors Report) Order 2020 reports of the companies included in the consolidated financial statements as mentioned in other matters paragraph above.

- (1) As required by Section 143(3) of the Act, we report that:
 - (a) We have sought and obtained all the information and explanations which to the best of our knowledge and belief were necessary for the purposes of our audit of aforesaid consolidated financial statements;
 - (b) In our opinion, proper books of account as required by law relating to preparation of the aforesaid consolidated financial statements have been kept by the Holding Company so far as it appears from our examination of those books;
 - (c) The Consolidated Balance Sheet, the Consolidated Statement of Profit and Loss including Other Comprehensive Income, Consolidated Statement of Cash Flows and the Consolidated Statement of Changes in Equity dealt with by this Report are in agreement with the relevant books of account maintained for the purpose of preparation of the consolidated financial statements.
 - (d) In our opinion, the aforesaid consolidated financial statements comply with the Ind AS specified under Section 133 of the Act:
 - (e) On the basis of written representations received from the directors of the Holding Company as on March 31, 2023, and taken on record by the Board of Directors of the Holding Company and the reports of the statutory auditors of its two associate companies, none of the directors of the Holding Company and its two associate companies is disqualified as on March 31, 2023 from being appointed as a director in terms of Section 164 (2) of the Act;
 - (f) With respect to the adequacy of the internal financial controls over financial reporting and operating effectiveness of such controls of the Holding Company and its two associate companies whose audit reports have been provided to us, we give our separate Report in "Annexure 1".
 - (g) With respect to the other matters to be included in the Auditor's Report in accordance with the requirements of section 197(16) of the Act, as amended:
 - In our opinion and to the best of our information and according to the explanations given to us and based on the reports of the statutory auditors of the associate companies which were not audited by us, the remuneration paid/ provided by the Holding Company and its two associate companies to its directors during the year is in accordance with the provisions of section 197 of the Act;
 - (h) With respect to the other matters to be included in the Auditor's Report in accordance with Rule 11 of the Companies (Audit and Auditors) Rules, 2014, in our opinion and to the best of our information and according to the explanations given to us:
 - (i) The Holding Company has disclosed the impact of pending litigations on its financial position in its consolidated financial statements Refer Note 37(a) (i), (ii) & (v) on Contingent Liabilities to the consolidated financial statements;
 - (ii) The Holding Company has made provision, as required under the applicable law or accounting standards, for material foreseeable losses, if any, on long-term contracts including derivative contracts;
 - (iii) There has been no delay in transferring amounts, required to be transferred, to the Investor Education and Protection Fund by the Holding Company.
 - (iv) (a) The Management has represented that, to the best of its knowledge and belief and upon consideration of reports of the statutory auditors of two associates, no funds (which are material either individually or in the aggregate) have been advanced or loaned or invested (either from borrowed funds or share premium or any other sources or kind of funds) by the Company or its two associates to or in any other person or entity, including foreign entities ("Intermediaries"), with the understanding, whether recorded in writing or otherwise, that the Intermediary shall, directly or indirectly lend or invest in other persons or entities identified in any manner whatsoever by or on behalf of the Company ("Ultimate Beneficiaries") or provide any guarantee, security or the like on behalf of the Ultimate Beneficiaries.
 - (b) The Management has represented, that, to the best of its knowledge and belief and upon consideration of reports of the statutory auditors of two associates, no funds (which are material either individually or in the aggregate) have been received by the Company or its two associates, from any person or entity, including foreign entities ("Funding Parties"), with the understanding, whether recorded in writing or otherwise, that the Company shall, directly or indirectly, lend or invest in other persons or entities identified in any manner whatsoever by or on behalf of the Funding Party ("Ultimate Beneficiaries") or provide any guarantee, security or the like on behalf of the Ultimate Beneficiaries.





- (c) Based on the audit procedures that has been considered reasonable and appropriate in the circumstances, nothing has come to our notice that has caused us to believe that the representations under sub-clause (i) and (ii) of Rule 11(e) contain any material misstatement.
- (v) As stated in Note 37(c) to the consolidated financial statements:
 - (a) The final dividend proposed in the previous year, declared and paid by the Holding Company and its two associate companies, whose audit reports have been provided to us, during the year is in accordance with section 123 of the Act to the extent it applies to payment of dividend.
 - (b) The Board of Directors of the Holding Company and the Board of Directors of its two associate companies whose audit reports have been provided to us, have proposed final dividend for the year which is subject to the approval of the members at the ensuing Annual General Meeting of the respective companies. The amount of dividend proposed is in accordance with section 123 of the Act as applicable.
- (vi) As proviso to rule 3(1) of the Companies (Accounts) Rules, 2014 is mandatory only w.e.f. April 1, 2023 for the Group, reporting under this clause is not applicable.

For BGJC & Associates LLP Chartered Accountants ICAI Firm Registration No. 003304N/N500056

> Pranav Jain Partner Membership No. 098308 UDIN: 23098308BGVLRH4515

Date: May 18, 2023 Place: New Delhi

ANNEXURE 1 TO THE INDEPENDENT AUDITOR'S REPORT

[Referred to under 'Report on Other Legal and Regulatory Requirements' in the Independent Auditor's Report of even date to the members of Vindhya Telelinks Limited on the consolidated financial statements for the year ended March 31, 2023]

Report on the Internal Financial Controls over Financial Reporting under Clause (i) of Sub-section 3 of Section 143 of the Companies Act, 2013 ("the Act")

In conjunction with our audit of the consolidated financial statements of the Holding Company as of and for the year ended March 31, 2023, we have audited the internal financial controls over financial reporting of Vindhya Telelinks Limited ("the Holding Company"), its two associates (together referred to as the "Group") whose audit reports have been provided to us and which are companies incorporated in India.

Management's Responsibility for Internal Financial Controls

The respective Board of Directors of the Group which are companies incorporated in India, are responsible for establishing and maintaining internal financial controls based on the internal control over financial reporting criteria established by the Company considering the essential components of internal control stated in the Guidance Note on Audit of Internal Financial Controls Over Financial Reporting issued by the Institute of Chartered Accountants of India ("ICAI"). These responsibilities include the design, implementation and maintenance of adequate internal financial controls that were operating effectively for ensuring the orderly and efficient conduct of its business, including adherence to company's policies, the safeguarding of its assets, the prevention and detection of frauds and errors, the accuracy and completeness of the accounting records, and the timely preparation of reliable financial information, as required under the Act.

Auditors' Responsibility

Our responsibility is to express an opinion on the Holding Company's internal financial controls over financial reporting based on our audit and based on the consideration of the reports of other auditors on separate audited financial statements of the associates as referred to in the Other Matters paragraph in the Independent Auditor's Report of even date. We conducted our audit in accordance with the Guidance Note on Audit of Internal Financial Controls Over Financial Reporting (the "Guidance Note") and the Standards on Auditing specified under section 143(10) of the Act to the extent applicable to an audit of internal financial controls, both issued by the ICAI. Those Standards and the Guidance Note require that we comply with ethical requirements and plan and perform the audit to obtain reasonable assurance about whether adequate internal financial controls over financial reporting was established and maintained and if such controls operated effectively in all material respects.



Our audit involves performing procedures to obtain audit evidence about the adequacy of the internal financial controls system over financial reporting and their operating effectiveness. Our audit of internal financial controls over financial reporting included obtaining an understanding of internal financial controls over financial reporting, assessing the risk that a material weakness exists, and testing and evaluating the design and operating effectiveness of internal control based on the assessed risk. The procedures selected depend on the auditor's judgement, including the assessment of the risks of material misstatement of the financial statements, whether due to fraud or error.

We believe that the audit evidence we have obtained including consideration of the reports of other auditors on separate audited financial statements of the associates, is sufficient and appropriate to provide a basis for our audit opinion on the Holding Company and its two associates' internal financial controls system over financial reporting.

Meaning of Internal Financial Controls Over Financial Reporting

A company's internal financial control over financial reporting is a process designed to provide reasonable assurance regarding the reliability of financial reporting and the preparation of financial statements for external purposes in accordance with generally accepted accounting principles. A company's internal financial control over financial reporting includes those policies and procedures that (1) pertain to the maintenance of records that, in reasonable detail, accurately and fairly reflect the transactions and dispositions of the assets of the company;(2) provide reasonable assurance that transactions are recorded as necessary to permit preparation of financial statements in accordance with generally accepted accounting principles, and that receipts and expenditures of the company are being made only in accordance with authorisations of management and directors of the company; and (3) provide reasonable assurance regarding prevention or timely detection of unauthorised acquisition, use, or disposition of the company's assets that could have a material effect on the financial statements.

Inherent Limitations of Internal Financial Controls Over Financial Reporting

Because of the inherent limitations of internal financial controls over financial reporting, including the possibility of collusion or improper management override of controls, material misstatements due to error or fraud may occur and not be detected. Also, projections of any evaluation of the internal financial controls over financial reporting to future periods are subject to the risk that the internal financial control over financial reporting may become inadequate because of changes in conditions, or that the degree of compliance with the policies or procedures may deteriorate.

Opinion

In our opinion and based on the consideration of the reports of other auditors on separate audited financial statements of two associates, the Holding Company and the two associates have, in all material respects, an adequate internal financial controls system over financial reporting and such internal financial controls over financial reporting were operating effectively as at March 31, 2023, based on the internal control over financial reporting criteria established by the Company considering the essential components of internal control stated in the Guidance Note on Audit of Internal Financial Controls Over Financial Reporting issued by the ICAI.

For BGJC & Associates LLP Chartered Accountants ICAI Firm Registration No. 003304N/N500056

> Pranav Jain Partner Membership No. 098308 UDIN: 23098308BGVLRH4515

Date: May 18, 2023 Place: New Delhi



CONSOLIDATED BALANCE SHEET AS AT 31ST MARCH, 2023

		Note No.	As at 31 st March, 2023 (₹ in lakhs)	As at 31 st March, 2022 (₹ in lakhs)
	SETS			
(1)	NON-CURRENT ASSETS (a) Property, Plant and Equipment (b) Capital Work-in-Progress	2	10523.52 2356.78	10807.47 69.31
	(c) Investment Property (d) Intangible Assets	3 4	269.25	274.88 3.46
	(e) Intangible Assets under development	5	7.35 291871.09	1.23 285406.91
	(g) Financial Assets			
	(i) Investments (ii) Loans	6 7	14150.50 11300.00	15898.50 11300.00
	(iií) Other Financial Assets	8	1562.17	481.69
	(h) Non-Current Tax Assets (Net)	0	4091.24	3159.22
	(i) Other Non-Current Assets Total Non-Current Assets	9	<u>556.75</u> 336688.65	309.86 327712.53
(2)	CURRENT ASSETS			
()	(a) Inventories (b) Financial Assets	10	96111.26	76021.27
	(i) Trade Receivables	11	102680.14	70844.78
	(ii) Cash and Cash Equivalents	12	3627.55	435.80
	(iii) Bank Balances other than (ii) above (iv) Other Financial Assets	13 14	923.90 4450.82	858.96 3019.76
	(c) Other Current Assets	15	62353.28	24547.00
	Total Current Assets		270146.95	175727.57
	Assets Classified as held for Sale/Disposal		8.75	-
ΕOI	Total Assets JITY AND LIABILITIES		606844.35	503440.10
EQI				
	(a) Equity Share Capital	16	1185.09	1185.09
	(b) Other Equity	17	339963.14	322497.17
ΙΙΔΙ	Total Equity BILITIES		341148.23	323682.26
(1)	NON-CURRENT LIABILITIES			
` '	(a) Financial Liabilities			
	(i) Borrowings	18	36181.03	17134.51
	(ii) Lease Liabilities (iii) Other Financial Liabilities	19	567.84	664.22 10.56
	(b) Provisions	20	1168.67	2167.28
	(c) Deferred Tax Liabilities (Net)	21	70242.60	68713.50
(0)	Total Non-Current Liabilities		108160.14	88690.07
(2)	CURRENT LIABILITIES (a) Financial Liabilities			
	(i) Borrowings	22	29955.35	39251.45
	(ii) Lease Liabilities		96.40	84.06
	(iii) Trade Payables	23	E02E E0	0710.00
	(A) Total Outstanding Dues of Micro Enterprises and Small Enterprises; and		5925.59	2713.82
	(B) Total Outstanding Dues of Creditors Other than Micro Enterprises		83158.29	32248.86
	and Small Enterprises (iv) Other Financial Liabilities	24	3005.65	1173.72
	(b) Other Current Liabilities	25	34036.48	13376.45
	(c) Provisions	26	1358.22	2219.41
	Total Current Liabilities		157535.98	91067.77
	Total Equity and Liabilities		606844.35	503440.10
The	accompanying Notes No. 1 to 54 form an integral part of the Financial Statements.			

The accompanying Notes No. 1 to 54 form an integral part of the Financial Statements.

As per our attached report of even date. For and on behalf of the Board of Directors For BGJC & Associates LLP Harsh V. Lodha Chairman Chartered Accountants Firm Registration No. 003304N/N500056 (DIN: 00394094) Y.S. Lodha Managing Director & CEO (DIN: 00052861) Pranav Jain Chief Financial Officer Partner Saurabh Chhajer Membership No. 098308 Dinesh Kapoor Company Secretary Place : New Delhi Place : Satna Dated: May 18, 2023 Dated: May 18, 2023



CONSOLIDATED STATEMENT OF PROFIT AND LOSS FOR THE YEAR ENDED 31ST MARCH, 2023

		Note No.	For the year ended 31 st March, 2023 (₹ in lakhs)	For the year ended 31st March, 2022 (₹ in lakhs)
Α	INCOME			
	Revenue from Operations	27	290011.06	132394.90
	Other Income	28	1381.13	3100.63
	Total Income		291392.19	135495.53
В	EXPENSES			
	(i) Cost of Raw Materials Consumed		59173.28	35477.34
	(ii) Cost of Materials and Other Contract Expenses	29	199491.06	63285.26
	(iii) Changes in Inventories of Finished Goods and Work-in-Progress, etc.	30	(20503.46)	266.11
	(iv) Employee Benefits Expense	31	11064.73	8747.95
	(v) Finance Costs	32	7311.54	5685.96
	(vi) Depreciation and Amortisation Expenses	33	1772.02	2219.97
	(vii) Other Expenses	34	12730.80	8612.73
	Total Expenses		271039.97	124295.32
С	Profit for the year before share in Profit of Associates & Joint Venture		20352.22	11200.21
D	Share of Profit/(Loss) of Associates & Joint Venture		4304.18	14629.67
Ε	PROFIT BEFORE TAX		24656.40	25829.88
F	Tax Expense	35		
	(i) Current Tax		5011.80	2640.13
	(ii) Earlier Year Tax Expense/(written back)		(54.57)	0.06
	(iii) Deferred Tax Charge/(Credit)		1168.01	3861.72
	Total Tax Expense		6125.24	6501.91
G	PROFIT FOR THE YEAR		18531.16	19327.97
Н	OTHER COMPREHENSIVE INCOME			
	(i) Items that will not be re-classified to Profit or Loss:			
	Equity Instruments through OCI		503.82	22218.28
	Re-measurement of Defined Benefit Plan		92.19	106.78
	Taxes relating to the above items			
	Equity Instruments through OCI		(384.20)	(4839.52)
	Re-measurement of Defined Benefit Plan		(23.20)	(26.87)
	(ii) Items that will be re-classified to Profit or Loss:			
	Hedge Accounting through OCI		(91.82)	(39.82)
	Tax relating to the above items		23.11	10.02
	Total Other Comprehensive Income		119.90	17428.87
1	TOTAL COMPREHENSIVE INCOME FOR THE YEAR		18651.06	36756.84
•	(Comprising Profit and Other Comprehensive Income for the year)			
	Earnings per Equity Share (EPS) in Rupees			
	Basic and Diluted EPS (Face Value of ₹ 10/- each)	36	156.37	163.09
The	accompanying Notes No. 1 to 54 form an integral part of the Financial Statement			
Ası	per our attached report of even date.	or and on b	ehalf of the Board of D	Directors
		Harsh V. Loc	dha Chairmar	1
Cha		DIN: 00394		•
Dro		Y.S. Lodha DIN : 00052		g Director & CEO
Par	nav Jain tner S nbership No. 098308	Saurabh Chl	najer Chief Fin	ancial Officer
	•	Dinesh Kapo	oor Company	Secretary
		Place : Satn Dated : May		



CONSOLIDATED CASH FLOW STATEMENT FOR THE YEAR ENDED 31ST MARCH, 2023

		For the year ended 31st March, 2023		For the year ended 31st March, 2022	
		(₹ in lakhs)	(₹ in lakhs)	(₹ in lakhs)	(₹ in lakhs)
A.	CASH FLOW FROM OPERATING ACTIVITIES				
	Net Profit before Taxation and Share of Profit in Associates & Joint Venture		20352.22		11200.21
	Adjustments for :				
	Depreciation and Amortisation	1772.02		2219.97	
	(Profit)/Loss on Disposal of Property, Plant and Equipments (Net)	9.95		(5.15)	
	Provision for Warranty Expenses/(Write Back) (Net)	(1089.90)		1388.80	
	Provision for MTM of Derivative Instruments	16.60		(6.37)	
	Unrealised (Gain)/Loss on Foreign Exchange Rate Fluctuations				
	On Borrowings	95.61		(12.06)	
	On Others	(51.76)		(2.44)	
	Allowance for Doubtful Trade Receivables (Net)	(180.37)		(6.25)	
	Interest Income	(136.24)		(801.52)	
	Dividend Income	(849.15)		(778.77)	
	Subsidy Income	-		(992.61)	
	Rent from Investment Property	(54.45)		(52.28)	
	Interest Expense	5864.09		5189.65	
			5396.40		6140.97
	Operating Profit before Change in Assets and Liabilities		25748.62	-	17341.18
	Change in Assets and Liabilities:				
	Increase/(Decrease) in Trade Payables and Provisions	76894.99		(24590.37)	
	Decrease/(Increase) in Trade Receivables/ Contract Assets/				
	Contract Liabilities	(67536.79)		35625.04	
	Decrease/(Increase) in Inventories	(20089.99)		(1269.05)	
	Decrease/(Increase) in Loans and Advances	(5683.45)		(5386.11)	
			(16415.24)	-	4379.51
	Cash Flow generated from/(used in) Operations		9333.38		21720.69
	Direct Taxes Paid (Net of Refunds)		(5912.45)	-	(3387.14)
	Net Cash Flow from/(used in) Operating Activities (A)		3420.93	-	18333.55
B.	CASH FLOWS FROM INVESTING ACTIVITIES				
	Purchase of Property, Plant and Equipment (Including Capital Advances, Capital Work in Progress and Payables against Capital Expenditure)	(3424.03)		(1402.26)	
	Purchase of Intangible Assets (Including Intangible Asset under	(3424.03)		, ,	
	Development)	(6.12)		(1.23)	
	Proceeds from Sale of Property, Plant and Equipments	2.50		20.85	
	(Investment)/Maturity of Bank Deposits	(1109.87)		1067.97	
	Proceeds from Government Grant	482.85		2494.38	
	Rent from Investment Property	54.45		52.28	
	Interest Received	133.92		798.56	
	Dividend Received	849.15		778.77	
	Net Cash Flow from/(used in) Investing Activities (B)		(3017.15)		3809.32



For the year end	ed For the year ended
31st March, 20	23 31 st March, 2022
(₹ in lakhs) (₹ in lakh	ns) (₹ in lakhs) (₹ in lakhs)
CONCOLIDATED CACHELOW CTATEMENT FOR THE VEAR ENDER CAST MARCH, 2002 (Com	11/

CONSOLIDATED CASH FLOW STATEMENT FOR THE YEAR ENDED 31ST MARCH, 2023 (Contd.)

_					
\sim	CACHEL				ACTIVITIES
L.	CASH FL	UVV5	FRUN	FINANCING	ACTIVITIES

CASH FLOWS FROM FINANCING ACTIVITIES				
Proceeds from Long-term Borrowings	29209.94		5188.62	
(Repayment) of Long-term Borrowings	(10951.36)		(15996.48)	
Proceeds from Short-term Borrowings	1720.62		2003.90	
(Repayment) of Short-term Borrowings	(10307.69)		(6996.82)	
Repayment of Lease Liability - Principal	(84.05)		(54.40)	
Repayment of Lease Liability - Interest	(58.84)		(73.67)	
Interest Paid	(5555.56)		(5159.13)	
Dividend Paid	(1185.09)		(1185.09)	
Net Cash Flow from/(used in) Financing Activities (C)		2787.97		(22273.07)
Net increase/(Decrease) in Cash and Cash equivalents		3191.75		(130.20)
(A+B+C)				
Cash and Cash Equivalents at the beginning of the year	ar .	435.80		566.00
Cash and Cash Equivalents at the end of the year		3627.55		435.80
Components of Cash and Cash Equivalents				
Cash on Hand		2.69		4.50
Cash Credit Account		2279.08		1.75
Cheques/Drafts on Hand		54.08		283.27
In Current Accounts		1291.70		146.28
		3627.55		435.80

- (a) The Cash Flow Statement has been prepared under the 'Indirect method' as set out in Ind AS 7 on 'Statement of Cash Flows'.
- (b) Negative figures have been shown in brackets.
- (c) Movement in Borrowings for the Financial Year 2022-23:

Particulars	As at 31st March, 2022		Repayment	Unrealised foreign exchange (gain)/ loss & others	March, 2023
Long Term Borrowings (Including Current					
Maturity of Borrowings)	28649.50	29209.94	10951.36	78.91	46986.99
Short Term Borrowings	27736.46	1720.62	10307.69	-	19149.39
Total Liabilities from Financing Activities	56385.96	30930.56	21259.05	78.91	66136.38

(d) Movement in Borrowings for the Financial Year 2021-22:

Particulars	As at 31st	Proceeds	Repayment	Unrealised foreign	As at 31st
	March, 2021			exchange (gain)/	March, 2022
				loss & others	
Long Term Borrowings (Including Current					
Maturity of Borrowings)	39512.27	5188.62	15996.48	(54.91)	28649.50
Short Term Borrowings	32730.11	2003.90	6996.82	(0.73)	27736.46
Total Liabilities from Financing Activities	72242.38	7192.52	22993.30	(55.64)	56385.96

As per our attached report of even date. For and on behalf of the Board of Directors

For BGJC & Associates LLP Harsh V. Lodha Chairman

Chartered Accountants (DIN: 00394094)
Firm Registration No. 003304N/N500056

Y.S. Lodha Managing Director & CEO (DIN: 00052861)

Pranav Jain
Partner Saurabh Chhajer Chief Financial Officer

Membership No. 098308

Dinesh Kapoor Company Secretary

Place: New Delhi Place: Satna
Dated: May 18, 2023 Pated: May 18, 2023



CONSOLIDATED STATEMENT OF CHANGES IN EQUITY

(a) Equity Share Capital

(₹ in lakhs)

Particulars	Amount
Balance as at 31st March, 2021	1185.09
Balance as at 31st March, 2022	1185.09
Balance as at 31st March, 2023	1185.09

(b) Other Equity

(₹ in lakhs)

Particulars	Reserves & Surplus					Items of Other Com	Total	
	Securities	ities General Reserv		Capital	Retained	Equity/Debt	Revaluation	
	Premium	Reserve	Fund	Reserve	Earnings	Instruments Fair	Reserve	
						Value Through OCI & Hedge Accounting		
Balance as at 31st March, 2021	3889.37	45685.00	4575.92	0.03	173837.33	39387.74	19531.54	286906.93
Profit for the year 2021-22	-	-	-	-	19327.97	-	-	19327.97
Other Comprehensive Income for the year 2021-22	-	-	-	-	79.91	14465.74	2883.22	17428.87
Dividend on Equity Shares	-	-	-	-	(1185.09)	-	-	(1185.09)
Capital Reserve arises during the year	-	-	-	18.49	-	-	-	18.49
Balance as at 31st March, 2022	3889.37	45685.00	4575.92	18.52	192060.12	53853.48	22414.76	322497.17
Profit for the year 2022-23	-	-	-	-	18531.16	-	-	18531.16
Other Comprehensive Income for the year 2022-23	-	-	-	-	68.99	621.77	(570.86)	119.90
Dividend on Equity Shares	-	-	-	-	(1185.09)	-	-	(1185.09)
Balance as at 31st March, 2023	3889.37	45685.00	4575.92	18.52	209475.18	54475.25	21843.90	339963.14

Nature and Purpose of Surplus

(a) Securities Premium

Securities premium represents the amount of premium received by the Holding Company upon issue of equity shares. The reserve is utilised in accordance with the provisions of Section 52 and other applicable provisions of the Companies Act, 2013.

(b) General Reserve

The general reserve represents free reserves being an appropriation of profit/retained earnings and kept aside to meet the future requirements as and when they arise. Mandatory transfer to general reserve is not required under the Companies Act, 2013. As the general reserve is created by transfer from one component of equity to another and is not an item of other comprehensive income, items included in the general reserve will not to reclassified subsequently to the Statement of Profit and Loss.

(c) Reserve Fund

Reserve Fund represents statutory reserve created by Non Banking Finance Company (NBFC) subsidiaries under Reserve Bank of India Act, 1947.

(d) Retained Earning

Retained Earnings represents the amount of accumulated earnings of the Group.

(e) Other Comprehensive Income (OCI)

OCI represents variation in the amount of equity instruments measured at fair value through other Comprehensive Income.

(f) Revaluation Reserve

Revaluation Reserve represents the share in revaluation of free hold land of Birla Corporation Limited, an Associate of the Holding Company, valued by a registered valuer as defined in Companies Act, 2013.

(q) Capital Reserve

Difference between the cost of the investment in the Subsidiaries and Holding Company's portion in Equity of the Subsidiaries at the time of acquisition. It also includes consolidated share of the Holding Company in the Capital Reserve of an associate.

For and on behalf of the Board of Directors As per our attached report of even date. For BGJC & Associates LLP Harsh V. Lodha Chairman Chartered Accountants (DIN: 00394094) Firm Registration No. 003304N/N500056 Managing Director & CEO Y.S. Lodha (DIN: 00052861) Pranav Jain Saurabh Chhajer Chief Financial Officer Partner Membership No. 098308 Dinesh Kapoor Company Secretary Place: New Delhi Place: Satna Dated: May 18, 2023 Dated: May 18, 2023



NOTES TO CONSOLIDATED FINANCIAL STATEMENTS FOR THE YEAR ENDED 31ST MARCH, 2023

1.1 Company Overview

Vindhya Telelinks Limited (VTL) ("the Company") is a public limited listed company incorporated under the Companies Act, 1956 (now replaced by the Companies Act, 2013). The Company is engaged in manufacturing and sale of Cables (comprising of telecommunications cables, other types of wires & cables, FRP rods/glass rovings etc.) and Engineering, Procurement and Construction (Turnkey Contracts & Services business). The registered office of the Company is located at Udyog Vihar, P.O. Chorhata, Rewa- 486006 (M.P.), India and its CIN No. is L31300MP1983PLC002134.

The Consolidated Financial Statements were approved by the Board of Directors of the Company in their meeting held on 18th May, 2023. The Consolidated Financial Statements as at 31st March, 2023 represent the financial position of the Company ("Holding Company") and its Subsidiaries (refer Note No.52) (collectively referred as 'Group') and its interest in Associates and Joint Venture. Details of Subsidiaries, Associates and Joint Venture which are consolidated as follows:

Wholly Owned Subsidiaries (WOS)	Country of Incorporation	Ownership Interest
August Agents Limited (AAL)		100.00%
Insilco Agents Limited (IAL)		100.00%
Laneseda Agents Limited (LAL)		100.00%
Joint Venture		
Birla Visabeira Private Limited (BVPL)	\rightarrow India	40.00%
Associates		
Universal Cables Limited (UCL)		30.34%
Birla Corporation Limited (BCL)		31.68%
Punjab Produce Holdings Limited (PPHL)		48.04%

1.2 Basis of Preparation and Presentation

The Consolidated Financial Statements have been prepared in accordance with and to comply in all material aspects with Indian Accounting Standards (Ind AS) as notified under the relevant provisions of the Companies Act, 2013 (the Act), Companies (Indian Accounting Standards) Rules, 2015 and other relevant provisions of the Act, as applicable.

The Consolidated Financial Statements have been prepared on accrual and going concern basis under historical cost convention, except for the items that have been measured at fair value as required by relevant Ind AS.

Consolidated Financial Statements are presented in Indian Rupees, which is also its functional currency. All amounts in the financial statements and accompanying notes are presented in lakhs (Indian Rupees) and have been rounded-off to two decimal places in accordance with the provisions of Schedule III of the Companies Act, 2013, unless stated otherwise.

1.3 Basis of Consolidation

- (a) The Financial Statements of the Holding Company and its subsidiaries have been consolidated on a line by line basis by adding together the book value of like items of assets, liabilities, income and expenses, after eliminating intra-group balances, intra-group transactions and unrealised profits or losses, if any, in accordance with Ind AS 110 – "Consolidated Financial Statements".
- (b) In case of Associates (where Holding Company holds directly or indirectly through subsidiaries 20% or more equity or/and exercises significant influence) and Joint Venture, investments are accounted for by using equity method in accordance with Ind AS 28 "Investments in Associates and Joint Ventures".
- (c) Post acquisition, the Company accounts for its share in the change in net assets of the Associates and Joint Venture (after eliminating unrealised profits and losses resulting from transactions between the group and its associates to the extent of its share) through Statement of Profit and Loss and Other Comprehensive Income. The difference between the cost of investment and the share of net assets at the time of acquisition of shares in the associates is identified in the financial statements as Goodwill or Capital Reserve as the case may be. However, for associates, Goodwill is not separately recognised but included in the value of investments.

1.4 Summary of Significant Accounting Policies

The Accounting Policies of the Holding Company, its Subsidiaries, Joint venture and Associates are largely similar except in case of an associate company where land is revalued under fair value model. Other significant Accounting Policies of the Consolidated Financial Statements are as given in the Standalone Financial Statements.



2. PROPERTY, PLANT AND EQUIPMENT

(₹ in lakhs)

Particulars	Freehold Land	Right- of use Assets (Land)	Buildings	Right-of use Assets (Building)	Plant and Equipment	Office Equip- ment	Furniture and Fixtures	Vehicles	Total
Gross Block									
As at 31st March, 2021	113.18	33.38	2568.21	994.02	17234.66	534.17	211.12	304.21	21992.95
Additions during the year 2021-22	-	-	50.74	-	755.20	13.82	2.76	-	822.52
Deletions/Adjustments during the year 2021-22	-	-	111.82	68.71	1441.20	45.56	3.09	-	1670.38
As at 31st March, 2022	113.18	33.38	2507.13	925.31	16548.66	502.43	210.79	304.21	21145.09
Additions during the year 2022-23	-	-	21.01	-	1663.24	254.83	-	43.94	1983.02
Deletions/Adjustments during the year 2022-23	-	-	-	-	502.14	78.59	0.02	13.47	594.22
As at 31st March, 2023	113.18	33.38	2528.14	925.31	17709.76	678.67	210.77	334.68	22533.89
Accumulated Depreciation									,
As at 31st March, 2021	-	3.40	276.92	202.49	7061.91	445.27	89.22	149.36	8228.57
Depreciation for the year 2021-22	-	0.68	76.25	103.74	1901.79	52.56	21.79	36.88	2193.69
Deletions/Adjustments during the year 2021-22	-	-	-	-	40.40	42.21	2.03	-	84.64
As at 31st March, 2022	-	4.08	353.17	306.23	8923.30	455.62	108.98	186.24	10337.62
Depreciation for the year 2022-23	-	0.68	71.66	100.39	1469.32	66.06	19.08	35.74	1762.93
Deletions/Adjustments during the year 2022-23	-	-	-	-	0.24	77.27	-	12.67	90.18
As at 31st March, 2023	-	4.76	424.83	406.62	10392.38	444.41	128.06	209.31	12010.37
Net Block	Net Block								
As at 31st March, 2022	113.18	29.30	2153.96	619.08	7625.36	46.81	101.81	117.97	10807.47
As at 31 st March, 2023	113.18	28.62	2103.31	518.69	7317.38	234.26	82.71	125.37	10523.52
						L			

Notes:

- (i) Refer Note No. 18 and 22 for details of mortgage/ hypothecations of Property, Plant and Equipment towards security.
- (ii) Adjustments in Plant & Equipments during the year of ₹ 482.85 lakhs (₹ 1501.77 lakhs) is on account of subsidy disbursed/ sanctioned under Industrial Investment Promotion Incentive Schemes linked to Fixed Capital Investment in Property, Plant and Equipment etc.



3. INVESTMENT PROPERTY

(₹ in lakhs)

Particulars	Buildings
Gross Block	
As at 31st March, 2021	308.64
As at 31st March, 2022	308.64
As at 31st March, 2023	308.64
Accumulated Depreciation	
As at 31st March, 2021	28.13
Depreciation for the year 2021-22	5.63
As at 31st March, 2022	33.76
Depreciation for the year 2022-23	5.63
As at 31st March, 2023	39.39
Net Block	
As at 31st March, 2022	274.88
As at 31st March, 2023	269.25
Fair Value:	
As at 31st March, 2022	1928.09
As at 31st March, 2023	2073.88

Fair Value is determined by a registered valuer as defined under rule 2 of Companies (Registered Valuers & Valuation) Rules, 2017. The fair value measurement is categorised in Level-2 of fair value hierarchy.

(₹ in lakhs)

Information regarding Income and Expenditure relating to Investment Property	For the year ended 31 st March, 2023	For the year ended 31st March, 2022
Rental Income derived from Investment Property	54.45	52.28
Less: Direct Operating Expenses (including Repairs and Maintenance) for earning rental income	0.86	0.50
Less: Depreciation & Amortisation Expenses	5.63	2.32
Profit arising from Investment Property	47.96	49.46



INTANGIBLE ASSETS

(₹ in lakhs)

Particulars	Computer Software
Gross Block	
As at 31st March, 2021	103.27
As at 31st March, 2022	103.27
As at 31st March, 2023	103.27
Accumulated Amortisation	
As at 31st March, 2021	79.16
Amortisation for the year 2021-22	20.65
As at 31st March, 2022	99.81
Amortisation for the year 2022-23	3.46
As at 31st March, 2023	103.27
Net Block	
As at 31st March, 2022	3.46
As at 31st March, 2023	-
As at 31 st March, 2023 (₹ in lakhs)	As at 31 st March, 2022 (₹ in lakhs)
INVESTMENTS ACCOUNTED FOR USING THE EQUITY METHOD	(· · · · · · · · · · · · · · · · · · ·

5.

Investmen	t in a c	Joint V	enture
-----------	----------	---------	--------

investment in a count venture		
36,00,000 (36,00,000) Birla Visabeira Private Limited#	-	479.24
	-	479.24
Investments in Associates		
Quoted - Fully paid up Equity Shares of ₹ 10/- each		
1,05,28,988 (1,05,28,988) Universal Cables Limited	53318.35	46769.62
2,43,94,915 (2,43,94,915) Birla Corporation Limited	193646.11	194000.28
Unquoted - Fully paid up Equity Shares of ₹ 10/- each		
1,20,00,000 (1,20,00,000) Punjab Produce Holdings Limited	44906.63	44157.77
	291871.09	284927.67
	291871.09	285406.91
Aggregate Amount of Quoted Investments	246964.46	240769.90
Aggregate Market Value of Quoted Investments	254920.48	302979.33
Aggregate Amount of Unquoted Investments	44906.63	44637.01



As at	As at
31 st March, 2023	31st March, 2022
(₹ in lakhs)	(₹ in lakhs)

INVESTMENTS (NON-CURRENT)

(a) Investments carried at Fair Value through Other Comprehensive Income

58,00,100	(58,00,100)	Birla Cable Limited*	7226.92	9088.76
			7226.92	9088.76
Unquoted - Ful	ly paid up Eq	uity Shares of ₹ 10/- each		
17,10,487	(17,10,487)	Birla Furukawa Fibre Optics Limited	2257.84	2257.84
2,99,940	(2,99,940)	Birla Financial Corporation Limited	238.18	124.72
9,800	(9,800)	Universal Telelinks Private Limited	3.99	3.98
9,800	(9,800)	Universal Electricals Private Limited	4.46	4.09
			2504.47	2390.63
Total (a)			9731.39	11479.39

(b) Investment in Bond at Amortised Cost

3,585	(3,585) Power Finance Corporation Limited	60.60	60.60
Total (b)		60.60	60.60

[#] Carrying amount attributable to Holding Company's Share in the joint Venture is considered as 'Nil', Since in the opinion of management the decline in net worth (negative net worth) of the joint venture is temporarily in nature.

(c) Investments measured at Fair Value through Profit and Loss

Unquoted - Fully paid up Units of ₹ 10/- each unless otherwise stated

15,92,891	(15 92 891)	IDFC Banking & PSU Debt Fund -Growth	311.26	311.26
2,94,784		HDFC Short Term Debt Fund - Direct	73.54	73.54
• •	(, , , ,			
25,74,730	(25,74,730)	IDFC Banking & PSU Debt Fund - Direct Plan Growth	503.12	503.12
5,59,101	(5,59,101)	L&T Ultra Short Term Fund - Direct Plan Growth	196.21	196.21
4,42,824	(4,42,824)	Nippon India Banking & PSU Debt Fund - Direct Growth		
		Plan	72.72	72.72
10,67,982	(10,67,982)	ICICI Prudential Short Term Plan - Direct - Growth	519.24	519.24
23,80,000	(23,80,000)	UTI Fixed Term Income Fund - Series - XXVIII - VII	280.45	280.45
7,67,826	(7,67,826)	AXIS Short Term Fund - Direct Plan - Growth	195.04	195.04
3,71,441	(3,71,441)	IDFC Bond Fund Short Term Plan - Growth	174.07	174.07
34,35,665	(34,35,665)	IDFC Ultra Short Term Fund - Direct Plan Growth	411.29	411.29
4,449	(4,449)	Invesco India Corporate Bond Fund - Direct Plan Growth	116.33	116.33
3,66,882	(3,66,882)	Kotak Savings Fund - Direct Plan Growth	127.25	127.25
5,48,152	(5,48,152)	Sundaram Corporate Bond Fund Direct Growth	175.53	175.53
14,347	(14,347)	Tata Treasury Advantage Fund Direct Plan Growth	4.52	4.52
9,17,381	(9,17,381)	UTI Corporate Bond Fund Direct Growth Plan	117.48	117.48
49,01,157	(49,01,157)	IDFC Corporate Bond Fund - Direct Plan Growth	748.29	748.29
7,425	(7,425)	HDFC Money Market Fund - Direct Plan-Growth Option		
		(₹ 1,000/- each)	332.17	332.17
Total (c)		_	4358.51	4358.51
TOTAL (a+b+c)			14150.50	15898.50

^{* 12,50,000 (12,50,000)} Fully paid up Equity Shares Pledged with Banks by the Holding Company.





		As at 31 st March, 2023 (₹ in lakhs)	As at 31 st March, 2022 (₹ in lakhs)
7.	LOANS (At amortised cost) [NON-CURRENT]		
	(Unsecured and Considered Good)		
	To Related Parties	11300.00	11300.00
		11300.00	11300.00
8.	OTHER FINANCIAL ASSETS (NON-CURRENT)		
	(Unsecured and Considered Good)		
	Loans to Employees	15.02	22.00
	Security Deposits	171.07	127.90
	Non Current Bank Balances		
	Bank Deposits with more than 12 months maturity (Term Deposit Receipts are under lien with Banks towards Margin against Letter(s) of Credit, Bank Guarantees and other		
	Commitments)	1376.08	331.79
		1562.17	481.69
9.	OTHER NON-CURRENT ASSETS		
	(Unsecured and Considered Good)		
	Capital Advances	545.24	294.18
	Prepaid Expenses	11.51	15.68
		556.75	309.86
10.	INVENTORIES		
	Raw Materials [including in Transit ₹ 253.68 lakhs (₹ 173.91 lakhs)]	6098.48	6632.79
	Work-in-Progress [including Passive Optical Fibre Cable Networks under IP-1 of ₹ 62871.33 lakhs (₹ 57339.08 lakhs)]	88280.37	67856.08
	Finished Goods	1146.95	1128.75
	Stores and Spares [including in Transit ₹ 31.78 lakhs (₹ 0.77 lakh)]	217.75	167.06
	Packing Materials	158.56	88.41
	Scrap Materials	209.15	148.18
		96111.26	76021.27
11.	TRADE RECEIVABLES		
	(Unsecured)		
	Undisputed		
	Trade Receivable-Considered Good	102680.14	70844.78
	Trade Receivable which have significant increase in credit risk	147.24	327.61
	Trade Receivable-Credit Impaired	174.63	174.63
		103002.01	71347.02
	Less: Allowance for Expected Credit Loss	321.87	502.24
		102680.14	70844.78





As at As at 31st March, 2023 (₹ in lakhs) (₹ in lakhs)

11. TRADE RECEIVABLES (Contd.)

Note:

No trade receivables are due from directors or other officers of the Holding Company either severally or jointly with any other person nor any trade or other receivable are due from firms or private companies in which any director is a partner, a director or a member save and except trade receivable due of ₹ Nil (₹ 16.75 lakhs) from a private company in which one of the director is also a director.

Trade Receivables Ageing Schedule

(₹ in lakhs)

							(* 111 1411110)
Particulars	Not Due	Outstanding for following periods from due date of payments					Total
		Less than 6 Months	6 Months -1Year	1-2 Years	2-3 Years	More than 3 Years	
Trade Receivables As at 31.03.2023							
Undisputed Trade Receivables -Considered Good	30518.61	61933.94	5184.50	2071.51	231.20	-	99939.76
Undisputed Trade Receivables which have significant increase in credit risk	-	-	-	-	-	60.32	60.32
Disputed Trade Receivables -Considered Good	-	-	1604.48	116.47	239.23	780.20	2740.38
Disputed Trade Receivables which have significant increase in credit risk	-	-	-	-	83.14	3.78	86.92
Disputed Trade Receivables -Credit Impaired	-	-	-	-	-	174.63	174.63
Total	30518.61	61933.94	6788.98	2187.98	553.57	1018.93	103002.01
Trade Receivables As at 31.03.2022							
Undisputed Trade Receivables -Considered Good	38759.73	21504.40	2537.20	1439.03	2086.29	1966.20	68292.85
Undisputed Trade Receivables which have significant increase in credit risk	-	185.67	-	0.62	-	58.19	244.48
Disputed Trade Receivables -Considered Good	-	1191.46	106.35	239.23	833.47	181.42	2551.93
Disputed Trade Receivables which have significant increase in credit risk	-	-	-	83.13	-	-	83.13
Disputed Trade Receivables -Credit impaired	-	-	-	-	-	174.63	174.63
Total	38759.73	22881.53	2643.55	1762.01	2919.76	2380.44	71347.02

12. CASH AND CASH EQUIVALENTS

Balances	with	Banks
----------	------	-------

Current Accounts	1291.70	146.28
Cash Credit Accounts	2279.08	1.75
Cheques, Drafts on Hand	54.08	283.27
Cash on Hand	2.69	4.50
	3627.55	435.80



	3	As at 1 st March, 2023 (₹ in lakhs)	As at 31 st March, 2022 (₹ in lakhs)
13.	OTHER BANK BALANCES		
	Unclaimed Dividend Accounts	85.93	86.57
	Term Deposit Accounts (Term Deposit Receipts are under lien with banks towards margin		
	against Letter(s) of Credit, Bank Guarantees and other Commitments)	837.97	772.39
		923.90	858.96
14.	OTHER FINANCIAL ASSETS		
	(Unsecured and Considered Good)		
	Interest Accrued on Investments	1.35	1.35
	Loans to Employees	23.34	24.67
	Security Deposits	1576.03	1863.24
	Duty Scrip in Hand	3.94	50.47
	Claim, Export Benefits Receivable etc.	337.11	348.68
	MTM on Forward Contracts	-	17.20
	ROW/ Other Charges Recoverable from Customers	2509.05	714.15
		4450.82	3019.76
 15.	OTHER CURRENT ASSETS		
	(Unsecured and Considered Good)		
	Prepaid Expenses	349.30	391.72
	Balance With Government Authorities	10274.75	4659.95
	Contract Assets	49501.29	15917.70
	Other Advances	2227.94	3577.63
		62353.28	24547.00
16.	EQUITY SHARE CAPITAL		
	Authorised		
	1,50,00,000 (1,50,00,000) Equity Shares of ₹ 10/- each	1500.00	1500.00
	Issued		
	1,18,52,014 (1,18,52,014) Equity Shares of ₹ 10/- each	1185.20	1185.20
	Subscribed and Fully paid up		
	1,18,50,863 (1,18,50,863) Equity Shares of ₹ 10/- each	1185.09	1185.09
		1185.09	1185.09

(a) Reconciliation of the number of equity shares and amount outstanding at the beginning of the year and at the end of the year:

Particulars	As at 31st March, 2023		As at 31st March, 2022	
	No. of Shares	₹ in lakhs	No. of Shares	₹ in lakhs
Outstanding at the beginning of the year	11850863	1185.09	11850863	1185.09
Outstanding at the end of the year	11850863	1185.09	11850863	1185.09

(b) Term/Right attached to Equity Shares:

The Holding Company has issued only one class of shares referred to as equity share having a par value of ₹ 10/- per share ranking pari-passu. The holders of equity shares are entitled to one vote per share.



As a	t As at
31 st March, 202	31st March, 2022
(₹ in lakhs) (₹ in lakhs)

16. EQUITY SHARE CAPITAL (Contd.)

(c) Details of Shareholders holding more than 5% shares based on legal ownership in the subscribed share capital of the Company:

Name of the Shareholder	As at 31st March, 2023		As at 31st March, 2022	
	No. of Shares	% of Holding	No. of Shares	% of Holding
Universal Cables Limited	3454530	29.15	3454530	29.15
The Punjab Produce & Trading Company Private Limited	1291374	10.90	1291374	10.90
Belle Vue Clinic	1164286	9.82	1164286	9.82
Reliance Capital Trustee Co. Limited A/c Nippon India Small Cap Fund	1025591	8.65	1035708	8.74

(d) Promoter's Shareholding:

Name of the Shareholder	As at 31st March, 2023		% Change
	No. of Shares	% of Total Shares	During the year
Universal Cables Limited	3454530	29.15	Nil
The Punjab Produce & Trading Company Private Limited	1291374	10.90	Nil
M P State Industrial Development Corporation Limited	28000	0.24	Nil

17. OTHER EQUITY

Capital Reserve		
Opening balance	18.52	0.03
Add : Addition during the year (Net)		18.49
Closing balance	18.52	18.52
Securities Premium Account		
Opening Balance	3889.37	3889.37
Closing Balance	3889.37	3889.37
Reserve Fund (under Reserve Bank of India Act, 1934)		
Opening Balance	4575.92	4575.92
Closing balance	4575.92	4575.92
General Reserve		
Opening Balance	45685.00	45685.00
Closing Balance	45685.00	45685.00
Retained Earnings		
Opening Balance	192060.12	173837.33
Add: Profit for the year	18531.16	19327.97
Add/: Item of Other Comprehensive Income recognised directly in Retained		
(Less) Earnings [Re-measurement of Defined Employment Benefits Plan (Net of tax)]	68.99	79.91
	210660.27	193245.21
Less: Appropriations		
Dividend on Equity Shares	1185.09	1185.09
	1185.09	1185.09
	209475.18	192060.12





		As at 31 st March, 2023 (₹ in lakhs)	As at 31 st March, 2022 (₹ in lakhs)
17.	OTHER EQUITY (Contd.)		
	Other Comprehensive Income		
	Equity/Debt Instrument and Hedge Accounting Through OCI		
	Opening Balance	53853.48	39387.74
	Add: Other Comprehensive Income for the year	621.77	14465.74
	Closing Balance	54475.25	53853.48
	Revaluation Reserve		
	Opening Balance	22414.76	19531.54
	Add: Other Comprehensive Income for the year	(570.86)	2883.22
	Closing Balance	21843.90	22414.76
		339963.14	322497.17
18.	BORROWING (NON-CURRENT)		
	Secured		
	Loans from Banks		
	Rupee Term Loan	10212.15	4949.53
	Supplier's Credit in Foreign Currency	-	1584.05
	Buyer's Credit in Foreign Currency	1323.86	518.31
	Loans from Others		
	Term Loan from a Financial Institution (NBFC)	12450.98	-
	Unsecured		
	Redeemable Non-Convertible Debentures	-	1597.61
	Other Loans		
	From a Body Corporate	15000.00	20000.00
	From Related Parties	8000.00	
		46986.99	28649.50
	Less: Current Maturities of Long-term Borrowings at the year end (disclosed under Note No. 22)		
	Secured		
	Rupee Term Loans	5456.81	3333.33
	Supplier's Credit in Foreign Currency	-	1584.05
	Buyer's Credit in Foreign Currency	349.15	-
	Unsecured		
	Redeemable Non-Convertible Debentures	-	1597.61
	Loans from a Body Corporate	5000.00	5000.00
		10805.96	11514.99
		36181.03	17134.51
	Notes:		

Secured:

Loans from Banks are secured by way of hypothecation charge over moveable Property, Plant and Equipment (excluding assets specifically charged to specific project lenders), both present and future and charge created by way of mortgage by deposit of title deeds of certain immovable properties of the Holding Company, ranking pari-passu interse amongst the consortium of working capital lenders (including Buyer's Credit) and term loan lenders. Loan from a NBFC is secured by way of hypothecation charge on Project Specific Assets, ranking pari-passu interse amongst the project specific working capital lender and term loan lender. Loans from Banks (including Buyer's Credit)/NBFC are further secured by way of first and/ or second pari-passu charge (specific to term loan) by way of hypothecation of entire Current Assets (excluding assets specifically charged to specific project lenders)



As at	As at
31st March, 2023	31st March, 2022
(₹ in lakhs)	(₹ in lakhs)

18. BORROWING (NON-CURRENT) (Contd.)

both present and future, of the Holding Company viz. inventories, bills receivables, book debts (trade receivables), claims, etc. The term loans are repayable over a period of three to five years, commencing from June-2022 and ending on June-2027 and carry rate of interest varying from 8.40 % to 9.25% p.a. on the reporting date. Buyer's Credit(s) in Foreign Currency availed from Banks are due for repayment between October, 2023 and August, 2025 and carry rate of interest varying from 3.33% p.a. and 8.19% p.a. specific to each credit on the reporting date. The Buyers Credit(s) from Banks are additionally secured by way of pledge of 12,50,000 equity shares held by the Holding Company in Birla Cable Ltd. and backed by cross corporate guarantee of Birla Cable Ltd.

Unsecured:

Loan from a Body Corporate and Related Parties amounting to ₹ 23000.00 lakhs presently carry rate of interest of 8.85% p.a. and are due for repayment between March, 2024 to October, 2025 as per mutually agreed repayment schedule with the concerned lenders. Further, the repayment of said Unsecured loans are subject to prior permission of the lead bank under a consortium banking arrangement of the Holding Company for secured loan(s) and borrowings.

19.	OTHER FINANCIAL LIABLITIES (NON-CURRENT)		
	Security Deposits	-	10.56
			10.56
20.	PROVISIONS (NON-CURRENT)		
	Provision for Employee Benefits	25.83	27.31
	Others		
	Provision for Warranty*	1142.84	2139.97
		1168.67	2167.28

^{*} Provision for Warranty represents the expected cost of meeting obligations of rectification/replacement/major maintenance of certain products manufactured /outsourced and supplied by the Holding Company and forming a part of the composite turnkey contracts and services being executed by the Holding Company having stipulation of warranty and also in respect of certain contacts of supply of manufactured and outsourced products executed by the Holding Company. It is expected that the expenditure will be incurred over the contractual warranty period.

21. DEFERRED TAX LIABILITIES (NET)

(0)	Doforros	I Tay	Liabilities
(a)	Deterred	ııax	Liabillues

	WDV of Property, Plant and Equipments and Intangible Asset	272.50	347.48
	On Account of Financial Assets	242.70	242.70
	Fair Value of Investments through OCI	515.53	698.58
	Profit of Associates	69458.98	67711.46
		70489.71	69000.22
(b)	Deferred Tax Assets		
	Allowance for Expected Credit Loss	81.01	126.40
	Items Deductible on Payment Basis and Others	166.10	160.32
		247.11	286.72
	Net Deferred Tax Liabilities	70242.60	68713.50
	Reconciliation of Deferred Tax Liabilities (Net):		
	Opening Balance	68713.50	60016.06
	Deferred Tax Expense recognised in the Statement of Profit and Loss	1168.01	3861.72
	Deferred Tax Expense recognised on Other Comprehensive Income	361.09	4829.50
	Deferred Tax Expense recognised on share in Capital Reserve of an Associate	-	6.22
	Closing Balance	70242.60	68713.50

39251.45

29955.35



		As at	As at
		31st March, 2023	31st March, 2022
		(₹ in lakhs)	(₹ in lakhs)
22.	BORROWINGS		
	Working Capital Loans/ Borrowings from Banks (Secured)		
	Working Capital Demand Loans	14616.48	24498.06
	Cash Credit Facilities	613.41	676.99
	Buyer's Credit	-	362.53
	Export Packing Credit	3919.50	2198.88
	Current Maturities of Long Term Borrowings	10805.96	11514.99

Notes:

- (a) Working Capital Loans/Borrowings from Banks are generally renewable within twelve months from the date of sanction or immediately previous renewal, unless otherwise stated. The lender banks have a right to cancel the credit limits (either fully or partially) and, interalia, demand repayment in case of non-compliance of terms and conditions of sanctions or deterioration in the sanctioned loan accounts in any manner.
- (b) Working Capital Loans/Borrowings (both fund and non-fund based) from Banks are secured by way of hypothecation on entire Current Assets (excluding assets specifically charged to specific project lenders), both present and future, of the Holding Company viz inventories, bills receivables, book debts (trade receivables), claims, etc.ranking pari-passu amongst working capital consortium banks; and are further secured by way of hypothecation of moveable Fixed Assets (excluding assets specifically charged to specific project lenders), both present and future, and charge created by way of mortgage by deposit of title deeds of certain immovable properties of the Holding Company, ranking pari-passu interse amongst the working capital consortium banks and term loan lender banks. The Working Capital Loans/ Borrowings from banks are additionally secured by way of pledge of 12,50,000 equity shares held by the Holding Company in Birla Cable Limited and backed by cross corporate guarantee of Birla Cable Limited.
- (c) Working Capital Borrowings (both fund based and non fund based), specific to projects, are secured by way of hypothecation of entire project specific assets (including entire project cash flows) and/ or ranking pari-passu with a term lender and/or are further secured by second charge on Fixed Assets of the Holding Company (excluding Project Specific Fixed Assets charged to the Project Term Lender).

23. TRADE PAYABLES

Total Outstanding Dues of Micro Enterprises and Small Enterprises; and*	5925.59	2713.82
Total Outstanding Dues of Creditors Other than Micro Enterprises and Small Enterprises	83158.29	32248.86
	89083.88	34962.68

Principal amount outstanding as at the year end. There is no overdue amount of principal and interest due to Micro and Small Enterprises. During the period, no interest has been paid to such Enterprises. This information has been determined to the extent such Enterprises have been identified on the basis of information available with the Holding Company.

Trade Payables Ageing Schedule- As on 31.03.2023

SI. No.	Particulars	Unbilled	Not Due		Outstanding for following periods from due date of payment			Total
140.					1-2 Years	.		
				1 Year			3 Years	
Α	Undisputed							
1	Due to Micro and Small							
	Enterprises	-	723.99	4922.59	-	-	-	5646.58
2	Due to Other than Micro and							
	Small Enterprises	3783.73	43369.81	35984.76	4.65	1.42	1.07	83145.44
В	Disputed							
1	Due to Micro and Small							
	Enterprises	-	-	-	-	-	279.01	279.01
2	Due to Other than Micro and							
	Small Enterprises	-	-	_	_	_	12.85	12.85
	Total	3783.73	44093.80	40907.35	4.65	1.42	292.93	89083.88



As at As at 31st March, 2023 31st March, 2022 (₹ in lakhs) (₹ in lakhs)

23. TRADE PAYABLES (Contd.)

Trade Payables Ageing Schedule- As on 31.03.2022

(₹ in lakhs)

SI. No.	Particulars	Unbilled	Not Due	Outstanding for following periods from due date of payment				Total
				Less than 1 Year	1-2 Years	2-3 Years	More than 3 Years	
Α	Undisputed							
1	Due to Micro and Small Enterprises	-	569.00	1865.81	-	-	-	2434.81
2	Due to Other than Micro and Small Enterprises	2324.70	10556.42	19325.20	16.71	10.46	2.52	32236.01
В	Disputed							
1	Due to Micro and Small Enterprises	-	-	-	-	-	279.01	279.01
2	Due to Other than Micro and Small Enterprises	-	-	-	-	-	12.85	12.85
	Total	2324.70	11125.42	21191.01	16.71	10.46	294.38	34962.68

24. OTHER FINANCIAL LIABILITIES

Interest accrued but not due on loans	446.31	179.92
Accrued Employee Benefits Expense	863.17	659.54
Unclaimed Dividend*	85.93	86.57
Creditors/Liability Pertaining to Capital Expenditure	1306.44	208.92
MTM on Swap/ Forward Contracts	16.60	-
Others	287.20	38.77
	3005.65	1173.72

25. OTHER CURRENT LIABILITIES

Statutory Dues	10201.51	1014.07
Contract Liability	8360.84	10712.66
Advances from Customers	15474.13	1649.72
	34036.48	13376.45

26. P

PROVISION		
Provision for Employee Benefits	218.87	212.00
Others		
Provision for Warranty	1094.15	1962.21
Contingent Provision against Standard Assets	45.20	45.20
	1358.22	2219.41

^{*} No Unclaimed Dividend amount alongwith interest accrued, if any, thereon is due for transfer at the year end to the Investor Education and Protection Fund in accordance with provisions of section 124(5) read with section 125 of the Companies Act, 2013.





		For the year ended 31 st March, 2023 (₹ in lakhs)	For the year ended 31 st March, 2022 (₹ in lakhs)
27.	REVENUE FROM OPERATIONS		
	Sale of Products	61626.82	52434.89
	Engineering, Procurement & Construction (EPC) Revenue and Services [Refer Note No.38(a)]	226425.73	79115.17
	Other Operating Income		
	Scrap Materials	647.58	730.13
	Processing Charges Received	58.55	8.80
	Export Incentives	162.48	105.91
	Warranty Written Back (Net)	1089.90	
		290011.06	132394.90
28.	OTHER INCOME		
	Interest Income		204.50
	On Others	136.24	801.52
	Dividend Income on Non-Current Investments	940.45	770 77
	From Associates Gain on Foreign Currency transactions (Net)	849.15 139.21	778.77 128.45
	Rent Received	71.43	66.48
	Unspent Liabilities/Sundry Balances Written Back (Net)	71.43	303.19
	Allowance for Expected Credit Loss Written Back (Net)	184.14	6.87
	Profit on Sale/ Disposal of Fixed Assets (Net)		5.15
	Other Non Operating Income	0.96	1010.20
		1381.13	3100.63
29.	MATERIALS PURCHASED/ SUBCONTRACTS EXPENSES		
	Materials Purchased	68167.36	19407.55
	Other Engineering & Construction Expenses	131323.70	43877.71
	parameter of the same	199491.06	63285.26
30.	CHANGES IN INVENTORIES OF FINISHED GOODS, WORK-IN-PROGRESS,	, ETC.	
	Closing Inventories		
	Work-in-Progress	88280.37	67856.08
	Finished Goods	1146.95	1128.75
	Scrap Materials	209.15	148.18
		89636.47	69133.01
	Opening Inventories		
	Work-in-Progress	67856.08	68121.62
	Finished Goods	1128.75	1235.15
	Scrap Materials	148.18	42.35
		69133.01	69399.12
		(20503.46)	266.11



		For the year ended 31 st March, 2023 (₹ in lakhs)	For the year ended 31st March, 2022 (₹ in lakhs)
31.	EMPLOYEE BENEFITS EXPENSE		
	Salaries, Wages, Bonus and Benefits, etc.	10314.70	8067.91
	Contribution to Provident and Other Funds, etc.	489.11	459.57
	Employees Welfare Expenses	260.92	220.47
		11064.73	8747.95
32.	FINANCE COSTS		
	Interest Expense	5805.25	5115.98
	Interest on Lease Liability	58.84	73.67
	Other Borrowing Costs	1447.45	496.31
		7311.54	5685.96
33.	DEPRECIATION AND AMORTISATION EXPENSE		
	On Property, Plant and Equipment	1762.93	2197.00
	On Investment Property	5.63	2.32
	On Intangible Assets	3.46	20.65
		1772.02	2219.97
34.	OTHER EXPENSES		
	Consumption of Stores and Spares	848.46	447.29
	Packing Materials	2167.81	924.34
	Processing/Job work and Testing Charges	101.01	60.96
	Power and Fuel	1106.25	648.91
	Rent	557.24	451.13
	Repair & Maintenance		
	Plant & Equipment	100.04	68.84
	Buildings	158.62	97.13
	Others	99.35	62.94
	Insurance	490.04	514.78
	Rates & Taxes	2095.92	647.66
	Travelling and Conveyance	1483.42	917.37
	Payment to Auditors		
	Statutory Auditors Audit Fees	18.00	18.00
	Quarterly Reviews	5.25	5.25
	Certification, etc.	3.95	3.60
	Reimbursement of Expenses	1.86	0.95
	Cost Auditors	1.00	0.93
	Audit Fees	0.75	0.75
	Certification, etc.	0.33	1.57
	Reimbursement of Expenses	0.03	0.05
	Allowance for Expected Credit Loss	3.78	0.61
	Loss on Sale/Discard of Fixed Assets (Net)	9.95	-
	Bad Debts/Sundry Balances Written Off (Net)	67.07	_
	Directors Commission	96.00	37.50
	Warranty Expenses (Net)	-	1388.80
	Miscellaneous Expenses [Including ₹ 268.36 lakhs (₹ 358.71 lakhs) incurred towards		
	Corporate Social Responsibility]	3315.67	2314.30
		12730.80	8612.73

For the year anded For the year anded



		For the year ended 31st March, 2023 (₹ in lakhs)	31 st March, 2022 (₹ in lakhs)
35.	TAX EXPENSE		
	Amount Recognised in the Statement of Profit and Loss		
	Current Tax	5011.80	2640.13
	Tax Adjustment of Earlier Years	(54.57)	0.06
		4957.23	2640.19
	Deferred Tax Charge/(Credit)	1168.01	3861.72
	Total Tax Expense	6125.24	6501.91
	Reconciliation of Effective Tax Rate:		
	Profit before Tax	24656.40	25829.88
	Enacted Income Tax Rate	25.17%	25.17%
	Tax as per Enacted Income Tax Rate	6205.52	6500.86
	Tax Effect of Permanent Disallowances	(26.50)	(19.11)
	Tax Adjustment of Earlier Years	(54.57)	0.06
	Others	0.79	20.09
	Tax Expenses Recognised in the Statement of Profit and Loss	6125.24	6501.91
	Effective Income Tax Rate	24.84%	25.17%

36. Earnings Per Share (EPS):

(₹ in lakhs)

Particulars	As at 31st March, 2023	As at 31st March, 2022
Weighted Average Number of Equity Shares outstanding during the year	11850863	11850863
Profit for the year (₹ in lakhs)	18531.16	19327.97
Nominal Value of each Equity Share (₹)	10.00	10.00
EPS (Basic and Diluted)	156.37	163.09

37. Contingent Liabilities and Commitments (to the extent not provided for) -

- (a) Contingent Liabilities:
 - (i) Pending cases with income tax appellate authorities/judicial authorities where income tax department has preferred appeals Liability not ascertainable.
 - (ii) The Holding Company has preferred a Writ Petition before the Hon'ble High Court of Uttarakhand against the order passed by the Appellate Authority for Advance Ruling, Uttarakhand (AAAR) with regard to eligibility of Input Tax Credit amounting to ₹ 3255.23 lakhs (₹ 3233.22 lakhs) on goods and services used for constructing the passive optical fibre cable networks for being used by the telecom operators/service providers under Indefeasible Right of Usage (IRU) terms. The said order of AAAR has been stayed by the Hon'ble High Court of Uttarakhand for the time being and the matter is subjudice. The external consultants /subject matter experts are of the opinion that the Holding Company has a good case on merit and accordingly in the opinion of the management there is no likelihood of adverse outcome based on the facts and circumstances of the case.
 - (iii) The future cash outflows, if any, in respect of (i) & (ii) above are determinable only on receipt of judgements pending at various forums/authorities.
 - (iv) Cross corporate guarantee given to consortium of Banks as collateral against term loan(s) and working capital credit facilities granted to a Body Corporate Refer Note No.44(a).
 - (v) Claim against the Holding Company not acknowledged as debts ₹ 59.36 lakhs (₹ 59.36 lakhs).

(b) Commitments:

Estimated amount of contracts remaining to be executed on capital account (net of advances) and not provided for ₹ 2851.64 lakhs (₹ 1194.17 lakhs).



(c) The Board of Directors of the Holding Company in its Meeting held on 18th May, 2023 has recommended a dividend of ₹ 15/- (150%) per share (₹ 10/- (100%) per share) per fully paid up equity shares of ₹ 10/- each for the financial year ended on 31st March, 2023. The same is subject to approval by the shareholders in the ensuing Annual General Meeting of the Holding Company.

38. Revenue from Contract With Customer's

(a) The disaggregation of the Group Revenue from Customers are given below:

(₹ in lakhs)

Types of Goods/ Services	31 st March, 2023	31st March, 2022
Sale of Products (Predominantly Telecommunication Cables)	61626.82	52434.89
Engineering, Procurement and Construction (Turnkey Contracts & Services Business)		
- Construction Contracts	191112.34	38919.48
- Indefeasible Right of Usage (IRU)	21616.23	26498.53
- Operation & Maintenance Services	13697.16	13697.16
Total Revenue from Contracts with Customers	288052.55	131550.06
(Net of Inter segment Revenue: ₹ 13264.44 lakhs (₹ 9570.60 lakhs)		
Timing of Revenue Recognition		
- Good/Services Transferred at a Point in Time	83243.05	78933.42
- Good/Services Transferred Over Time	204809.50	52616.64
Total Revenue from Contracts with Customers	288052.55	131550.06

(b) Contract Balances:

(₹ in lakhs)

Particulars	31 st March, 2023	31st March, 2022
Trade Receivables	102680.14	70844.78
Contract Assets	49501.29	15917.70
Contract Liabilities	23834.97	12362.38

Trade Receivables are non-interest bearing and are generally due within 90 days except retention and other money held by the customers as per the governing terms and conditions of the contracts.

Contract Assets includes Unbilled Revenue as receipt of customer's acceptance is conditional upon successful completion of milestones and certification of installation. Contract Liabilities include advances received from customers and Excess of Billing over the Revenue.

(c) Reconciliation of the amount of Revenue from Operations recognised in the Statement of Profit and Loss with the Contract Prices:

Particulars	31st March, 2023	31st March, 2022
Revenue as per Contract Price	253109.90	121682.68
Adjustments		
Add/(Less): Sales Return, Discount, Rebate, Customer Claim and Others	(992.76)	493.13
Less: Opening Balance of Contract Assets	(15917.70)	(9866.85)
Add: Closing Balance of Contract Assets	49501.29	15917.70
Add: Opening Balance of Contract Liability	10712.66	14036.06
Less: Closing Balance of Contract Liability	(8360.84)	(10712.66)
Revenue as per Statement of Profit and Loss	288052.55	131550.06



(d) The transaction price allocated to the remaining performance obligations (unsatisfied or partially unsatisfied) as at 31st March, 2023:

(₹ in lakhs)

Particulars	31st March, 2023	31st March, 2022
Upto One year	323074.14	71357.88
One to Three year	254407.33	12000.00

39. Employee Benefits:

(I) Defined Benefit Plans:

(a) Gratuity and Pension:

(i) Amount of Net Employee Benefit Exposure recognised in the Statement of Profit and Loss:

(₹ in lakhs)

Description	Gratuity		cription Gratuity		Pens	sion
	2022-23	2021-22	2022-23	2021-22		
Current Service Cost	163.56	114.45	-	-		
Interest Cost on Benefit Obligation	75.07	69.70	2.14	2.14		
Expected Return on Plan Assets	(86.78)	(71.31)	-	-		
Net Actuarial (Gain)/Loss recognised	-	-	0.83	0.15		
Net Employee Benefit Expense	151.85	112.84	2.97	2.29		

(ii) Amount recognised in Other Comprehensive Income:

(₹ in lakhs)

Description	Grat	Gratuity		Gratuity Pension		sion
	2022-23	2021-22	2022-23	2021-22		
Actuarial Gain/ (Loss) on Plan Assets	4.08	10.14	-	-		
Actuarial Gain/ (Loss) on DBO arising from-						
Experience Adjustment	79.03	66.91	-	-		
Difference in Present Value of Obligation	9.08	29.73	-	-		
Amount Recognised in OCI	92.19	106.78	-	-		

(iii) Amount recognised in the Balance Sheet:

(₹ in lakhs)

Description	Gratuity		Pension	
	As at	As at	As at	As at
	31st March, 2023	31st March, 2022	31st March, 2023	31st March, 2022
Defined Benefit Obligation	(1143.93)	(1080.44)	(30.28)	(31.75)
Less: Fair Value of the Plan Assets	1320.27	1167.80	-	-
Net Asset/(Liability)	176.34	87.36	(30.28)	(31.75)

(iv) Changes in Present Value of the Defined Benefit Obligation:

Description	Gratuity		Gratuity Pension	
	2022-23	2021-22	2022-23	2021-22
Opening Defined Benefit Obligation	1080.44	1069.20	31.75	33.90
Interest cost	75.07	69.70	2.14	2.14
Current Service Cost	163.56	114.45	-	-
Benefits Paid	(87.03)	(76.27)	(4.44)	(4.44)
Actuarial (Gain)/Loss	(88.11)	(96.64)	0.83	0.15
Closing Defined Benefit Obligation	1143.93	1080.44	30.28	31.75



(v) Changes in the Fair Value of Plan Assets:

(₹ in lakhs)

Description	Gratuity	
	2022-23	2021-22
Opening Fair Value of Plan Assets	1167.80	1023.37
Expected Return on Plan Assets	86.78	71.31
Contributions by Employer	150.00	145.83
Benefits Paid	(88.39)	(82.85)
Actuarial Gain/(Loss)	4.08	10.14
Closing Fair Value of Plan Assets	1320.27	1167.80

(vi) The major categories of Plan Assets in case of Gratuity as a percentage of the fair value of Total Plan Assets:

Description	Gratuity (%)	
	2022-23	2021-22
Investments with Insurer (Life Insurance Corporation of India)	100	100

The overall expected rate of return on assets is determined based on the actual rate of return during the current year. The Holding Company doesn't expect any contribution in defined benefit approved Gratuity plan during the financial year 2023-24.

(vii) The principal assumptions used in determining defined benefit obligations are shown below:

Description	Gratuity		iption Gratuity		Pens	sion
	2022-23	2021-22	2022-23	2021-22		
Mortality Table	IAL (2012- 14) Ultimate	IAL (2012- 14) Ultimate	IIA 2012-15	IIA 2012-15		
Attrition Rate	5.00% p.a.	5.00% p.a.	N.A.	N.A.		
Imputed Rate of Interest (IC)	7.24% p.a.	6.76% p.a.	7.25% p.a.	6.75% p.a.		
Imputed Rate of Interest (D)	7.38% p.a.	7.24% p.a.	7.41% p.a.	7.25% p.a.		
Salary Rise	8.00% p.a.	8.00% p.a.	N.A.	N.A.		
Expected Return on Plan Assets	7.24% p.a.	6.76% p.a.	N.A.	N.A.		
Remaining Working Life (Years)	21.53 years	19.34 years	N.A.	N.A.		

The estimates of future salary increases, considered in actuarial valuation, take into account the effect of inflation, seniority, promotion and other relevant factors, such as supply and demand in the employment market. The overall expected rate of return on plan assets is determined based on the market prices prevailing as on Balance Sheet date, applicable to the period over which the obligation is to be settled.

(viii) Quantitative Sensitivity Analysis for Significant Assumptions:

Reasonably possible changes at the year end, to one of the relevant actuarial assumptions, holding other assumptions constant, would have affected the defined benefit obligation as the amounts shown below:

(₹ in lakhs)

Description	Delta Effect	Gratuity			
	of	31st March, 2023		31st Marc	ch, 2022
		Decrease	Increase	Decrease	Increase
Discount Rate	1%	68.82	(60.26)	64.11	(56.43)
Salary Growth Rate	1%	(60.46)	67.73	(56.55)	63.00
Attrition Rate	1%	8.77	(8.04)	7.25	(6.69)

187



(ix) Maturity Profile of Defined Benefit Obligation:

(₹ in lakhs)

Description	Gratuity	
	As at 31st March, 2023	As at 31st March, 2022
Within next 12 months (next annual reporting period)	311.09	251.44
Between 1 to 5 years	428.79	396.45
Between 5 to 10 years	432.23	475.64
10 years and above	847.99	729.03

(b) Provident Fund:

The Holding Company contributes its share to an approved provident fund trust. The Holding Company is liable for shortfall, if any, in the fund asset based on the government specified/notified minimum rate of return. Based on the valuation made by an independent Actuary, there is no shortfall in the fund assets as at 31st March, 2023. The Holding Company's aggregate contribution of ₹ 271.96 lakhs (₹ 240.45 lakhs) to the said fund is charged to the Statement of Profit and Loss.

Details of Present Value of Defined Benefit Obligation, Plan Assets and Assumptions are as follows:

(₹ in lakhs)

Description	As at 31 st March, 2023	As at 31st March, 2022
Fair value of Plan Assets	4674.65	4574.42
Present Value of Defined Benefit Obligation	4495.40	4408.75
Shortfall if any	-	-
Assumption used in determining the present value of DBO		
- Discounted rate	8.15% p.a.	8.10% p.a.
- Yield	8.71% p.a.	8.65% p.a.

(II) Defined Contribution Plans:

Holding Company's contribution to defined contribution schemes such as Government administered Provident/ Family Pension pertaining to select employees rendering services in the state of Jammu and Kashmir and an approved Superannuation Fund are charged to the Statement of Profit and Loss as incurred. The Holding Company has no further obligation beyond its contribution. The Holding Company has recognised the following contributions as expense in the Statement of Profit and Loss.

(₹ in lakhs)

Description	2022-23	2021-22
Contribution to Superannuation Fund	46.73	50.44
Contribution to Employee's Regional Provident Fund (J&K)	5.55	6.40

40. Segment Information:

Cable

: Manufacturing and marketing of telecommunication cables, other types of wires & cables and FRP rods/glass rovings, etc.

and Construction)

EPC (Engineering, Procurement : Undertakes and Executes contracts and/or provide infrastructure related services with or without materials, as the case may be.



(a) Information about Operating Segments:

(₹ in lakhs)

Business Segments	Year ended 31st March, 2023			Year en	ded 31 st Marc	ch, 2022
	Cable	EPC	Total	Cable	EPC	Total
Revenue						
External Sales and Other Operating Income (Net)	62967.91	227043.15	290011.06	53068.66	79326.24	132394.90
Inter Segment Sales (at arm's length basis)	13264.44	-	13264.44	2956.08	6614.52	9570.60
Other Income*	217.68	106.63	324.31	1198.66	255.20	1453.86
Total Revenue from Operations	76450.03	227149.78	303599.81	57223.40	86195.96	143419.36
Results						
Segment Results	7526.08	18618.37	26144.45	7096.89	8797.13	15894.02
Interest Expense (Net)			(5669.01)			(4314.46)
Other Unallocable Expenses (Net of Unallocable Income)			(123.22)			(379.35)
Share in Profit/(Loss) in Associates/ Joint Venture			4304.18			14629.67
Tax Expenses (Net)			(6125.24)			(6501.91)
Profit After Tax			18531.16			19327.97
Other Information						
Segment Assets	42938.65	245767.93	288706.58	38677.07	148794.48	187471.55
Unallocable Assets			318137.77			315968.55
Total Assets			606844.35			503440.10
Segment Liabilities	10268.96	118909.79	129178.75	6406.13	47922.74	54328.87
Unallocable Liabilities			136517.37			125428.97
Total Liabilities			265696.12			179757.84
Capital Expenditure Incurred	4141.70	128.81	4270.51	876.49	16.57	893.06
Depreciation and Amortisation	1484.16	287.86	1772.02	1937.21	282.76	2219.97
Non Cash Expenditure	3.78	-	3.78	0.61	-	0.61

^{*}Excludes ₹ 1056.82 lakhs (₹ 1646.77 lakhs) netted off from unallocated expenses and interest expense.

(b) Geographical Segments:

The following table shows the distribution of the Group's Revenue from Operations by geographical markets, regardless of where the goods were produced:

(₹ in lakhs)

- 1	SI. No.	Geographical Segments	2022-23	2021-22
	(i)	Domestic Market (within India)	276907.33	125892.03
	(ii)	Overseas Markets (outside India)	13103.73	6502.87
		Total	290011.06	132394.90

The Holding Company has common infrastructure including Property, Plant & Equipment etc. for manufacturing and supply of goods and services in the Domestic Market as well as for the Overseas Markets and accordingly separate figures for fixed assets/ additions to fixed assets have not been furnished.

(c) Revenue from a customer is ₹ 138589.25 lakhs (₹ 33555.37 lakhs from two customers), which is more than 10% of the total revenue of the Group.



41. (a) Disclosures in respect of Related Parties as defined in Indian Accounting Standard (Ind AS)-24, with whom transactions were entered into at an arm's length and in the normal/ ordinary course of business during the year are given below:

(i)	Joint Venture Entity	Birla Visabeira Private Limited (BVPL)			
(ii)	Associate Companies	Universal Cables Limited (UCL)			
		Birla Corporation Limited (B.CORP)			
		Punjab Produce Holdings Limited (PPHL)			
(iii)	Joint Venture of an Associate Company	Birla Furukawa Fibre Optics Private Lim	ited (BFFOPL)		
(iv)	Wholly owned Subsidiary of an Associate Company	RCCPL Private Limited (RCCPL)			
(v)	Other Related Parties	Lodha Capital Markets Limited			
		PLC Securities Limited			
		Elco Consultants Private Limited			
		Asia Law Offices LLP			
		Shakun Polymers Limited			
(vi)	Key Management Personnel (KMP)	Shri Harsh V. Lodha	Non-Executive Chairman		
		Shri S.K. Misra			
		Shri R.C. Tapuriah			
		(Demised on 14.09.2022)			
		Shri D.R. Bansal			
		Shri Pracheta Majumdar	Non-Executive Directors		
		Shri Shiv Dayal Kapoor	Non-Executive Directors		
		Smt. Kiran Aggarwal			
		Shri Dilip Ganesh Karnik			
		Shri P.S. Dasgupta			
		Smt. Rashmi Dhariwal			
		(W.e.f. 14.11.2022)			
		Shri Y.S. Lodha	Managing Director and CEO		
		Shri Saurabh Chhajer	Chief Financial Officer		
		Shri Dinesh Kapoor	Company Secretary		
(vii)	Post Employment Benefit Plan Entities	VTL Employees Group Gratuity Cum Lit	fe Assurance Scheme (VGF)		
		Employees Provident Fund (EPF)			
		UCL Superannuation Fund (USAF)			



(I) Details of Transactions with Related Parties (Other than KMP):

1639.96 805.73
805.73
3.00
2.74
0.28
82.75
345.45
121.42
638.02
0.01
6.00
12.18
10.52
152.65
5444.32
8.09
-
1696.50
145.83
246.85
50.44



(II) Outstanding Balances with Related Parties:

(₹ in lakhs)

SI. No.	Part	iculars	2022-23	2021-22
1	Cos	t of Non Current Investments in Equity Shares		
	(a)	Birla Visabeira Private Limited (BVPL)	360.00	360.00
	(b)	Universal Cables Limited (UCL)	7478.10	7478.10
	(c)	Birla Corporation Limited (B.CORP)	6424.49	6424.49
	(d)	Birla Furukawa Fibre Optics Private Limited (BFFOPL)	1596.15	1596.15
	(e)	Punjab Produce Holdings Limited (PPHL)	1200.00	1200.00
2	Trac	le Payable		
	(a)	Universal Cables Limited (UCL)	762.06	253.20
	(b)	Birla Corporation Limited (B.CORP)	0.54	-
	(c)	Birla Furukawa Fibre Optics Private Limited (BFFOPL)	1782.45	1337.13
	(d)	Shakun Polymers Limited (SPL)	-	374.14
3	Trac	le Receivable		
	(a)	RCCPL Private Limited (RCCPL)	31.76	16.84
	(b)	Birla Corporation Limited (B.CORP)	13.61	18.73
4	Loar	n Payable		
	(a)	Lodha Capital Markets Limited	3000.00	-
	(b)	PLC Securities Limited	1000.00	-
	(c)	Elco Consultants Private Limited	4000.00	-
5	Loar	n Receivable		
	(a)	Universal Cables Limited	10300.00	10300.00

(III) Details of transactions with Key Managerial Personnel:

Particulars	Shri Y.S. Lodha		Shri Saurabh Chhajer		Shri Dinesh Kapoor		Shri Hitesh Wadhera		Non Executive Directors		
	Managing Director & CEO			Chief Financial Officer		Company Secretary		Company Secretary			
	2022-23	2021-22	2022-23	2021-22	2022-23	2021-22	2022-23	2021-22	2022-23	2021-22	
Short Term Employee Benefit	243.60	238.44	70.88	59.40	38.94	23.28	-	9.49	-	-	
Post Employment Benefit (Refer footnote no. (i))	_	-	-	-	-	-	-	-	-	-	
Remuneration to Non- Executive Directors											
-Sitting Fees	-	-	-	-	-	-	-	-	42.45	25.25	
-Profit Related Commission	_	-	_	-	_	_	_	_	96.00	37.50	
Balance Outstanding Payables at the year end Payable	8.10	-	-	1.08	-	0.71	-	-	96.00	37.50	



Notes:

- (i) The remuneration to Key Managerial Personnel(s) (Excluding Non-Executive Directors) does not include provision/ payment towards incremental liability on account of gratuity and compensated absences since actuarial valuation is done for the Holding Company as a whole.
- (ii) Transactions mentioned above are exclusive of Goods and Services Tax (GST), wherever applicable.
- (iii) No amount has been provided as doubtful debt or advance written off or written back in the year in respect of debts due from/ to above Related Parties.
- (iv) Transactions and balances relating to reimbursement of expenses to/from the above Related Parties have not been considered in the above disclosure.
- (v) Inter Corporate loans/advances have been given for business purposes.
- (vi) Transaction during the year between Wholly Owned Subsidiaries (WOS) and other related parties is not considered due to the reason stated in the Note. No.52.
- (b) Disclosure as required under SEBI (Listing Obligations and Disclosure Requirements) (Amendment) Regulations, 2018 in respect of transactions with an entity viz. The Punjab Produce & Trading Company Private Limited (excluding an entity already covered in disclosure under Note No.: 41(a) belonging to the promoters/promoter group which holds 10% or more shareholding in the Holding Company:

(₹ in lakhs)

SI. No.	Nature of Transactions	2022-23	2021-22
1	Interest Paid on Inter Corporate Loan	54.25	450.41
2	Dividend Paid	129.14	129.14
3	Outstanding Balance of Inter Corporate Loan	-	3000.00

42. Leases:

(a) Lease Liabilities Reconciliation:

(₹ in lakhs)

SI. No.	Particulars	2022-23	2021-22
(i)	Opening Balance of Lease Liability	748.28	866.01
(ii)	Adjustment during the year	-	(63.33)
(iii)	Interest on lease liabilities	58.84	73.67
(iv)	Repayment/ Actual Rent	(142.88)	(128.07)
(v)	Closing Balance of Lease Liability*	664.24	748.28

^{*}It comprises of Non-Current Lease Liability of ₹ 567.84 lakhs (₹ 664.22 lakhs) and Current Lease Liability of ₹ 96.40 lakhs (₹ 84.06 lakhs).

- (b) The Holding Company has taken certain offices and residential premises/facilities under operating lease/ sub-lease agreements for short period and applied the practical expedient for accounting of short term leases i.e. it has recognised lease payments as expense as per para 6 of Ind AS-116 instead of recognising the lease transaction as right of use asset with corresponding lease liability as required under para 22 of Ind AS-116. Accordingly, the aggregate lease rental of ₹ 555.38 lakhs (₹ 449.27 lakhs) on such leases has been charged to the statement of Profit and Loss.
- (c) Indefeasible Right-of-Usage (IRU) Agreement(s)

The disclosure relating to Indefeasible Right-of-Usage (IRU) Agreement(s) entered into by the Holding Company with certain customers for providing telecommunications cable network connectivity is given herein:

SI. No.	Particulars	2022-23	2021-22
(i)	Revenue from IRU recognised as an Outright Sale	21616.23	26498.53
(ii)	Cost of Sale and Warranty	18695.58	23063.07
(iii)	Profit Recognised [(i)-(ii)]	2920.65	3435.46



43. Disclosure relating to Provision for Warranty in accordance with Ind AS 37 "Provisions, Contingent Liabilities and Contingent Assets":

(₹ in lakhs)

Particulars	2022-23	2021-22
At the beginning of the Year	4102.18	3977.72
Arising during the year	432.32	1700.15
Utilised/Written Back during the year	2297.51	1575.69
At the end of the year	2236.99	4102.18

- 44. Details of Loans given, Investments made and Guarantee given covered under section 186(4) of the Companies Act, 2013:
 - (a) Corporate Guarantee given:

(₹ in lakhs)

Name of the Company	As at 31 st March, 2023		Purpose
Birla Cable Limited (BCL)	21800.00	21800.00	* Cross corporate guarantee given to consortium of Banks as collateral against working capital credit facilities granted to BCL.

^{*} BCL has also given a cross corporate guarantee of ₹ 192500.00 lakhs (₹ 271000.00 lakhs) against total credit facilities availed by the Holding Company from consortium of banks.

- (b) Investments made: Details of Investments made are given in Note No. 5 and Note No. 6. Further, no loans within the meaning of Section 186 of the Companies Act, 2013 have been given by the Holding Company requiring disclosure, save and except loans and/or advances made by the Holding Company to its employees in accordance with the conditions of service applicable to employees read together with remuneration policy of the Holding Company as disclosed in Note No. 8 & Note No.14.
- 45. Fair Value of Financial Assets and Financial Liabilities:

SI.	Particulars	Fair Note		As at 31st	March, 2023	As at 31st March, 2022		
No.		Value Hierarchy	No.	Carrying Value	Fair Value	Carrying Value	Fair Value	
I	Financial Assets							
(a)	Fair Value through Profit & Loss							
	- Investment in Mutual Fund	Level 1	Α	4358.51	4358.51	4358.51	4358.51	
(b)	At Fair Value through Other Comprehensive Income (FVTOCI)							
	- Investment in Quoted Equity Instruments	Level 1	В	7226.92	7226.92	9088.76	9088.76	
	- Investment in Un-Quoted Equity Instruments	Level 3	С	2504.47	2504.47	2390.63	2390.63	
(c)	At Amortised Cost							
	- Tax Free Bonds		D	60.60	60.60	60.60	60.60	
	- Trade Receivables)	Е	102680.14	102680.14	70844.78	70844.78	
	- Loan			11300.00	11300.00	11300.00	11300.00	
	- Other Financial Asset	}		6012.99	6012.99	3484.25	3484.25	
	- Cash and Cash Equivalents			3627.55	3627.55	435.80	435.80	
	- Other Bank Balances)		923.90	923.90	858.96	858.96	





(₹ in lakhs)

SI.	Particulars	Fair	Note	As at 31st	March, 2023	As at 31st March, 2022	
No.		Value Hierarchy	No.	Carrying Value	Fair Value	Carrying Value	Fair Value
(d)	At Fair Value through Profit & Loss (FVTPL)						
	[Provision for MTM on Derivative Instruments (Net)]						
	- Foreign Exchange Forward Contract	Level-2	F	-	-	17.20	17.20
	Total Financial Assets			138695.08	138695.08	102839.49	102839.49
II	Financial Liabilities						
(a)	At Amortised Cost						
	- Borrowings)	Е	66136.38	66136.38	56385.96	56385.96
	- Trade Payable	}		89083.88	89083.88	34962.68	34962.68
	- Other Financial Liabilities)		3653.29	3653.29	1932.56	1932.56
(b)	At Fair Value through Profit & Loss (FVTPL)						
	[Provision for MTM on Derivative Instruments (Net)]						
	- Foreign Exchange Forward Contract	Level-2	F	16.60	16.60	-	-
	Total Financial Liabilities			158890.15	158890.15	93281.20	93281.20

The fair value of financial assets and liabilities is included at the amount at which instruments could be exchanged in a current transaction between the willing parties. The following methods and assumptions were used to estimate the fair value:

- (A) The Group has opted to fair value its investments in Mutual Funds at its NAV.
- (B) The Group has opted to fair value its quoted equity instruments at its market quoted price through Other Comprehensive Income(OCI).
- (C) The Group has opted to fair value its unquoted equity instruments at its Net Asset Value/Adjusted Net Asset Value or Discounted Cash Flow value through OCI.
- (D) The Group has valued Tax free Bonds at Amortised Cost. The fair value approximate carrying value.
- (E) The fair values of cash and cash equivalents, other bank balances, trade receivables, other current financial assets, short-term borrowings, trade payables and other current financial liabilities approximates their carrying amounts largely due to the short-term maturities of these instruments. The Group has adopted Effective Interest Rate Method (EIR) for fair valuation of long-term borrowings, non-current financials assets and non-current financial liabilities.
- (F) The Fair Value of forward exchange and swap contracts is based on valuation certificate given by respective banks.

Fair Value Hierarchy

- Level 1 Quoted prices (unadjusted) in active markets for identical assets or liabilities.
- Level 2 Inputs other than quoted prices included within Level 1 that are observable for the asset or liability either directly (i.e. as prices) or indirectly (i.e. derived from prices).
- Level 3 Inputs for the assets or liabilities that are not based on observable market data (unobservable inputs).

46. Financial Risk Management Objectives and Policies:

The Group activities are exposed to a variety of Financial Risks from its Operations. The key financial risks include Market Risk, Credit Risk and Liquidity Risk.

(a) Market Risk:

Market Risk is the risk that the fair value of future cash flows of a financial instrument will fluctuate because of changes in market prices. Market Risk comprises mainly four types of Risk: Foreign currency Risk, Interest rate Risk, Rights of the Way and other Contractual Obligation Risk, Other Price Risk such as Commodity Price risk and Equity Price Risk.



(i) Foreign Currency Risk:

Foreign Currency Risk has underlying risk that the fair value or future cash flows of an exposure will fluctuate because of changes in foreign exchange rates. The Holding Company is exposed to foreign exchange risk arising from foreign currency transactions of imports, exports and borrowings primarily with respect to USD and EURO. The Holding Company's exports are denominated generally in USD and EURO, thereby providing a natural hedge to that extent against foreign currency payments on account of imports of raw materials and/or the repayment of borrowings and interest thereon. The foreign currency transaction risk is also managed through selective hedging programmes by way of forward contracts including for underlying transactions having firm commitments or highly probable forecast of crystallisation.

The Holding Company uses forward exchange contracts to hedge its exposure in foreign currency. The details of foreign currency exposures hedged by derivative instruments and those that have not been hedged are as follows:

Particulars	As	at 31st March,	2023	As at 31st March, 2022			
	In Foreig	n Currency	₹ in lakhs	In Foreign Currency		₹ in lakhs	
Hedged:			'				
Financial Liabilities							
Foreign currency exposures covered by Forward Contracts							
Short-term Borrowings	EUR	-	-	EUR	239000.00	199.54	
Other Payables	USD	1136296.95	938.24	USD	127857.10	97.39	
Firm Commitments	USD	362335.04	299.18	USD	-		
Financial Assets							
Receivables	USD	988816.04	808.06	USD	-		
	EUR	3947340.26	3491.42	EUR	1299750.00	1085.16	
	GBP	70082.85	70.52	GBP	-		
Firm Commitments	GBP	50.85	0.05	GBP	-		
Total Hedged:	USD	2487448.03	2045.48	USD	127857.10	97.39	
	EUR	3947340.26	3491.42	EUR	1538750.00	1284.70	
	GBP	70133.70	70.57	GBP	-		
Unhedged :	,						
Financial Liabilities							
Long-term Borrowings	USD	748700.00	618.20	USD	780825.00	594.75	
	EUR	778180.00	705.65	EUR	1761425.00	1507.60	
Short-term Borrowings	USD	-	-	USD	475947.16	362.53	
Other Payables	USD	377698.82	311.87	USD	401745.08	306.0	
	EUR	1338626.20	1213.87	EUR	11469.27	9.82	
	CHF	55.00	0.05	CHF	-		
	NPR	384675.00	2.40	NPR	-		
Financial Assets							
Receivables	USD	354766.84	289.92	USD	911995.48	686.9	
	EUR	945896.51	836.65	EUR	1547157.85	1291.72	
	GBP	-	-	GBP	193.31	0.19	
Bank Balances	EUR	8.00	0.01	EUR	-		
	NPR	243543.00	1.52	NPR	-		
Net Unhedged Exposure	USD	771631.98	640.15	USD	746521.76	576.38	
	EUR	1170901.69	1082.86	EUR	225736.42	225.70	
	GBP	-	-	GBP	(193.31)	(0.19	
	CHF	55.00	0.05	CHF	-		
	NPR	141132.00	0.88	NPR	-		



Foreign Currency Sensitivity:

The following table demonstrates the sensitivity to a reasonably possible change in USD/EURO with all other variables held constant. The impact on Holding Company's profit before tax is due to changes in the fair value of monetary assets and liabilities consequent to changes in the foreign exchange rate as under:

(₹ in lakhs)

Particulars	2022-23	2021-22
Change in USD	(+)5%	(+)5%
Effect on Profit before Tax	(32.01)	(28.82)
Change in USD	(-)5%	(-)5%
Effect on Profit before Tax	32.01	28.82

(₹ in lakhs)

Particulars	2022-23	2021-22
Change in EURO	(+)5%	(+)5%
Effect on Profit before Tax	(54.14)	(11.29)
Change in EURO	(-)5%	(-)5%
Effect on Profit before Tax	54.14	11.29

(ii) Interest Rate Risk:

Interest rate risk has underlying risk that the fair value of future cash flows of a financial instrument will fluctuate because of changes in market interest rates. Any changes in the interest rates could have unforeseen impact on Holding Company's cost of borrowings, thus impacting the profit and loss. The Holding Company mitigates this risk by regularly assessing the market scenario, finding appropriate financial instruments like interest rate negotiations and low cost instruments like fixed interest bearing Redeemable Non-Convertible Debentures.

(₹ in lakhs)

Туј	oe of Exposure	As at 31st March, 2023	
A.	Fixed Rate Borrowings	-	1597.61
B.	Variable Rate Borrowings (including Short-term Borrowings)	66136.38	54788.35

Interest Rate Sensitivity:

The following table demonstrates the sensitivity to a reasonably possible change in interest rates on affected financial assets:

(₹ in lakhs)

Particulars	2022-23	2021-22
Interest Rate Increase by 0.25%	(165.34)	(136.97)
Interest Rate Decrease by 0.25%	165.34	136.97

(iii) Rights of the Way and other Contractual Obligation Risk:

The Rights of the Way and other permission are subject to governing terms and conditions and varying interpretations each of which may result in modifications, expiry of terms, additional payments and/or restoration liability which could adversely affect the passive optical fibre cable networks under IP-1/ Turnkey Projects. Further, the contracts/ IRU agreements with customers have certain underlying obligations relating to rectification, replacement and major maintenance of the network during the validity period of such agreements. The Holding Company makes provision for warranty for the same as per management's best estimates of expected cost to meet such obligations.

(iv) Commodity Price Risk:

The Holding Company is affected by the price volatility of certain commodities. Its operating activities require the purchase of raw materials and bought out components for manufacturing of Cables and Turnkey Contract & Services respectively. It requires a continuous supply of certain raw materials & bought out components such as optical fibre, copper, aluminium, plastic and polymers, ducts, power cables, conductors, transformers, fabricated steel, poles etc. To mitigate the commodity price risk, the Holding Company has an approved supplier base to get the best competitive prices for the commodities and also to manage the cost without any compromise on quality.



(v) Equity/ Mutual Fund Price Risk:

The Group has exposure to price risk arises from equity instruments and mutual funds held by the Group. Equity instruments other than investment in Associates & Joint Ventures are classified in the balance sheet at fair value through OCI. Having regard to the nature of such securities, intrinsic worth, intent and long term nature of securities, fluctuation in their prices are considered acceptable and do not warrant any management estimation. Investments in Mutual Funds are held for trading and are fair valued through profit or loss.

(b) Credit Risk:

Credit risk is the risk that a customer or counterparty to a financial instrument fails to perform or pay the amounts due causing financial loss to the Holding Company. The Holding Company is exposed to credit risk from its operating activities primarily arising from Trade Receivables from customers and other financial instruments, Corporate guarantee given to banks as collateral against term loan(s) and working capital credit facilities to a body Corporate, Birla Cable Limited.

Customer credit risk is managed by each business segment and is subject to the Holding Company's established policy, procedures and control framework relating to customer credit risk management. The Holding Company assesses the credit quality of the counterparties taking into account their financial position and credit worthiness, on the age of specific receivable balance and the current and expected collection trends, age of its contracts in progress, historically observed default over the expected life of trade receivables. Holding Company's EPC business segment customers profile include Government owned utilities/ entities/ and both public and private telecom sector operators and service providers. Credit risk on Receivables is limited due to the Holding Company's large and diverse customer base which includes public sector enterprises, Central/State utilities and private corporates. Credit risk is reduced to a significant extent if the projects(s) are funded by the Central and State Governments and also by receiving pre-payments (including mobilization advances) and achieving project completion milestone within the contracted completion schedule. Credit risk is also actively managed by securing payment through Letter of credit, advance payments and bill discounting without recourse to the Company. Outstanding Customer Receivables are regularly monitored and assessed. Impairment allowance for Trade Receivables if any, is provided on the basis of respective credit risk of individual customer as on the reporting date.

The lenders assesses the credit quality of Birla Cable Limited on a regular basis. Further, considering its financial position, intrinsic value, business profile and future growth prospects, the credit risk is low. The Holding Company has also accepted corporate guarantee from Birla Cable Limited (Cross corporate guarantee) against its total credit facilities and term loan(s) availed from its consortium of banks.

The fixed deposits with banks predominantly comprises of margin money against bank guarantees, letter(s) of credit, etc. as per the terms of sanction of non fund based credit facilities and in the opinion of the Holding Company are not exposed to credit risk based on historical records of no or stray cases of invocation of bank guarantees or devolvement of LC's.

(c) Liquidity Risk:

Liquidity risk is the risk where the Group will encounter difficulty in meeting the obligations associated with its financial liabilities that are settled by delivering cash or another financial asset. The Group's approach is to ensure as far as possible that it will have sufficient liquidity to meet its liabilities when due.

The table below summarises the maturity profile of Group's financial liabilities based on contractual undiscounted payments:

Particulars	Total	Payable on Demand*	Upto 12 Months	1 to 5 Years	More than 5 Years
As at 31 st March, 2023					
Borrowings*	66136.38	19149.39	10805.96	36181.03	-
Lease Liability	664.24	-	96.40	567.83	-
Trade and Other Payables	92089.53	85.93	92003.60	-	-
Total	158890.15	19235.32	102905.96	36748.86	-
As at 31st March, 2022					
Borrowings*	56385.96	27373.93	11877.52	17134.51	-
Lease Liability	748.28	-	84.06	635.89	28.33
Trade and Other Payables	36146.96	125.34	36011.06	10.56	-
Total	93281.20	27499.27	47972.64	17780.96	28.33

^{*}Including working capital facilities from consortium of banks which are renewable every year.



47. Ageing of Capital-Work-in Progress (CWIP) and Intangible Assets Under Development:

(₹ in lakhs)

CWIP for Project in Progress	Amount in CWIP for a period of (Ageing Schedule)					
	Less than 1 Year	1-2 Years	2-3 Years	More than 3 Years	Total	
As at 31st March, 2023*	2356.78			-	2356.78	
As at 31st March, 2022	69.31	-	-	-	69.31	

^{*}Includes Capital Goods in Transit of ₹ 1313.16 lakhs.

Note: There is no item/project whose completion is overdue or has exceeded it's original cost as compare to it's original plan as at 31st March, 2023 and 31st March, 2022.

(₹ in lakhs)

Intangible Assets Under Development	Amount in Intangible Assets Under Development for a period of (Ageing Schedule)				
	Less than 1 Year	1-2 Years	2-3 Years	More than 3 Years	Total
As at 31st March, 2023	6.12	1.23	-	-	7.35
As at 31st March, 2022	1.23	-	-	-	1.23

48. Capital Management:

The Group's primary objective with respect to capital management is to ensure continuity of business and support the growth of the Company while at the same time provide reasonable returns to its various stakeholders and maximise shareholders value. In order to achieve these objectives, requirement of capital is reviewed periodically with reference to operating and business plans that take into account capital expenditure and strategic investments. Sourcing of capital is done through judicious combination of equity/ internal accruals and borrowings, both short term and long term. The capital structure is governed by policies approved by the Board of Directors and the Group monitors capital by applying net debt (total borrowings less investments and cash and cash equivalents) to equity ratio. The Group manages its capital structure and make adjustments in the light of changes in economic conditions and the requirements of financial covenants attached to the interest bearing loans and borrowings that define capital structure requirements. No changes were made in the objectives, policies or processes for managing capital during the year ended 31st March, 2023 or corresponding previous year.

Particulars	As at 31 st March, 2023	As at 31st March, 2022
Borrowings	66136.38	56385.96
Less: Cash and Cash Equivalents	3627.55	435.80
Net Debt	62508.83	55950.16
Equity Share Capital	1185.09	1185.09
Other Equity	339963.14	322497.17
Total Capital	341148.23	323682.26
Capital and Net Debt	403657.06	379632.42
Gearing Ratio	15.49%	14.74%



49. Information pursuant to Schedule III of Companies Act, 2013:

(₹ in lakhs)

Name of Entity	Net Assets (Total Assets - Total Liabilities)		Share in Profit or Loss			in Other nsive Income	Share in Total Comprehensive Income	
	Amount	As % of Consolidated	Amount	As % of Consolidated	Amount	As % of Consolidated	Amount	As % of Consolidated
Consolidated	341148.23		18531.16		119.90		18651.06	
Holding Company								
Vindhya Telelinks Limited	100725.18	29.53%	15430.36	83.27%	(1495.96)	-1247.67%	13934.40	74.71%
Indian Subsidiary Comp	anies (Refe	r Note No.52)				1		
August Agents Limited	5950.61	1.74%	-	0.00%	-	0.00%	-	0.00%
Insilco Agents Limited	5841.27	1.71%	-	0.00%	-	0.00%	-	0.00%
Laneseda Agents Limited	6219.06	1.82%	-	0.00%	-	0.00%	-	0.00%
Total of Subsidiaries	18010.94	5.27%	-	0.00%	-	0.00%	-	0.00%
Associate Companies (I	nvestment a	as per Equity N	flethod)	,				,
Birla Corporation Limited	146669.88	43.00%	482.68	2.61%	(747.71)	-623.61%	(265.03)	-1.41%
Universal Cables Limited	41781.27	12.25%	2869.37	15.48%	2031.17	1694.05%	4900.54	26.27%
Punjab Produce and Holdings Limited	33960.93	9.95%	225.95	1.22%	334.44	278.93%	560.39	3.00%
Total of Associate Companies	222412.08	65.20%	3578.00	19.31%	1617.90	1349.37%	5195.90	27.86%
Joint Venture Company	(Investmen	t as per Equity	Method)	,		1		
Birla Visabeira Private Limited	-	0.00%	(477.20)	-2.58%	(2.04)	-1.70%	(479.24)	-2.57%
Total of Joint Venture Company	-	0.00%	(477.20)	-2.58%	(2.04)	-1.70%	(479.24)	-2.57%
Grand Total	341148.20	100.00%	18531.16	100.00%	119.90	100.00%	18651.06	100.00%

- 50. Disclosure pursuant to Ind AS 112 "Disclosure of Interest in other entities":
- (A) Associates and Joint Venture Companies
 - (i) Summarised Financial Information:

Particulars	Universal ((Consolidat		Birla Corpo (Conso ("B. C	lidated)	,	uce Holdings solidated) HL")	Birla Visabe ("BV	
	As at 31st March, 2023	As at 31st March, 2022		As at 31st March, 2022	1 10 011 0 1			As at 31st March, 2022
Current Assets	126487.15	135592.79	301919.99	286708.00	51.58	59.45	7693.05	7894.42
Non-current Assets	154543.48	140221.28	1105279.01	1098546.00	96119.98	95643.81	335.33	855.82
Current Liabilities	78194.44	96110.24	233403.16	213577.11	2.08	1.43	6341.14	5438.44
Non-current Liabilities	53175.32	50225.11	575716.00	566792.00	3141.73	4232.94	1824.50	2113.67



(₹ in lakhs)

Particulars	Universal ((Consolidat		Birla Corpo (Consol ("B. Co	lidated)		uce Holdings solidated) HL")	Birla Visabe ("BV	
	As at 31st March, 2023	As at 31st March, 2022		As at 31st March, 2022	As at 31st March, 2023	As at 31st March, 2022	As at 31st March, 2023	As at 31st March, 2022
Net Assets	149660.87	129478.72	598079.84	604884.89	93027.75	91468.89	(137.26)	1198.13
Group's share in %	30.34%	30.34%	31.68%	31.68%	48.04%	48.04%	40.00%	40.00%
Group's Share	45407.11	39283.84	189471.69	191627.53	44690.51	43941.65	(54.90)	479.24
Goodwill/(Capital Reserve)	210.41	210.41	571.09	571.09	216.12	216.12	-	-
Other Adjustments*	7700.83	7275.37	3603.32	1801.65	-	-	54.90	-
Carrying Amount	53318.35	46769.62	193646.10	194000.28	44906.63	44157.77	-	479.24
Market Value of Quoted Investment	37756.95	14582.65	217163.53	288396.69	-	-	-	-
Revenue	220195.08	181353.94	868227.00	746122.00	941.71	867.08	946.47	1797.46
Profit for the year	11815.21	7492.57	4050.00	39859.00	628.52	775.73	(1330.29)	(797.57)
Other Comprehensive Income	8887.37	8766.04	(3154.00)	24050.00	930.31	12289.29	(5.10)	(1.56)
Total Comprehensive Income	20702.58	16258.61	896.00	63909.00	1558.83	13065.02	(1335.39)	(799.13)

^{*} Include adjustments on account of (i) tax impact on group share in net assets of associate; (ii) cross holding between Group & UCL; (iii) dividend paid by B. CORP to WOS which is not considered due to reason stated in Note No.52 and (iv) Adjustment made on account of Nil carrying value attributable to Holding Company's share in BVPL, Since in the opinion of management the decline in net worth (negative net worth) of the joint venture is temporarily in nature.

(ii) Share in Profit and Loss, Commitments and Contingent Liabilities:

(₹ in lakhs)

Particulars	2022-23		202	1-22
	Associates	Joint Ventures	Associates	Joint Ventures
Share in Profit/(Loss) (including Other Comprehensive Income)	5195.90	(479.24)	23599.20	(319.65)
Share in Contingent Liabilities	12272.12	-	14096.32	-

(B) Joint Operations:

Name of Entity	Partner Name	Principal Place	Principal Activity	Company's Interest	Particulars about Assets/ Liabilities of the Joint Operations
Vindhya Telelinks Limited- Gaja Engineering Pvt. Ltd. JV	Gaja Engineering Pvt. Ltd.	India	Engineering, Procurement & Construction (EPC) Services	During the financial year 2022-23, the Holding Company's share of Gross Revenue aggregates to ₹ 142875.51 lakhs out of Total Gross Revenue of ₹ 152097.23 lakhs of the Joint Operation.	liabilities ₹ 75207.88



- 51. Additional Regulatory Information pursuant to amendment in Schedule III to the Companies Act, 2013 as notified vide Notification No. GSR 207(E)dated 24.03.2021 has been given to the extent applicable to the Holding Company and not disclosed elsewhere.
 - (a) Details of Transactions with Struck Off Companies
 - (i) Trade Payable:

(₹ in lakhs)

SI. No.	Name of the Struck Off Company	Balance outstanding as at 31.03.2023	Balance outstanding as at 31.03.2022	Relationship with Struck Off Company	
1	Aman Suraksha Seva Private Limited	1.25	1.25		
2	Figuration Projects Private Limited	0.27	0.61		
3	Golden Rule Infrastructure Private Limited	0.67	0.67		
4	J.B.M. Infra Private Limited	0.74	0.74		
5	J D C Infra Private Limited	5.30	5.30		
6	Krisht Construction Private Limited	0.72	2.54	Not a related	
7	Omega Infracommunications Private Limited	4.28	4.28		
8	Omega Towers And Infrastructures Private Limited	1.18	1.18	party	
9	Sumedha Tradex Private Limited	0.64	0.64		
10	Tirhut Powertel Industries Private Limited	0.70	0.70		
11	Tuff Secusys & Allied Services Private Limited	-	-		
12	Uniqestar Engineers Private Limited	-	-		
13	JJMD Infra Develop Private Limited	6.88	6.88		
14	Bright Steel	-	-		

(ii) Share Held by Struck Off Companies:

SI. No.	Name of the Struck Off Company	Balance outstanding as at 31.03.2023 (No. of Shares)	outstanding as at 31.03.2022	with Struck Off Company	
1	Chhattisgarh Infrastructure Limited	4595	4595		
2	Rajshree Merchantiles Pvt. Ltd.	97	97	Not a related	
3	Sainson Investments Pvt. Ltd.	1	1	party	
4	Twenty First Century Money Growth Fund Ltd.	29	29		

(b) Compliance with number of layers of companies:

No layers of companies has been established beyond the limits prescribed under clause 87 of section 2 of the Companies Act, 2013 read with Companies (Restriction on number of Layers) Rules, 2017.

(c) Undisclosed income:

No transactions have been recorded in the books of account that has been surrendered or disclosed as income during the year in the tax assessments under the Income Tax Act,1961(Previous Year ₹ Nil).

(d) Title deeds of all the immoveable properties are held in the name of the Holding Company.



- (e) No proceeding has been initiated or pending against the Holding Company for holding any benami property under the Benami Transactions (Prohibition) Act, 1988 and rules made thereunder.
- (f) The Quarterly Returns or Statements of Holding Company submitted to Banks pursuant to working capital facilities provided, are materially in agreement with Books of Accounts.
- 53. The Consolidated Financial Statement for the year ended 31st March, 2023 have been prepared without considering the Financial Statements of three Wholly Owned Subsidiaries (Unquoted Non-Banking Financial Companies) viz. August Agents Ltd., Insilco Agents Ltd. and Laneseda Agents Ltd. ('the Subsidiaries'). The valid and duly approved Financial Statements of the Subsidiaries have not been made available to the Holding Company since 1st April, 2021. The ex-directors of the Subsidiaries are having unauthorized and illegal possession of the books of account, statutory and other records of the Subsidiaries. Legal proceedings are also pending before different Courts. The figures pertaining to the Subsidiaries shall be considered for consolidation and incorporation in the Consolidated Financial Statement upon receiving the Financial Statements duly and validly approved by the Board of Directors of the respective Subsidiaries.
- 54. Previous year figures have been regrouped/rearranged, wherever considered necessary to conform to current year classification.

Signature to Notes 1 to 54

For and on behalf of the Board of Directors

Harsh V. Lodha (DIN: 00394094)

Chairman

Y.S. Lodha

(DIN: 00052861)

Managing Director & CEO

Saurabh Chhajer

Chief Financial Officer

Dinesh Kapoor

Company Secretary

Place : Satna

Dated: May 18, 2023

Place: New Delhi Dated: May 18, 2023

Membership No. 098308

Pranav Jain Partner

As per our attached report of even date.

Firm Registration No. 003304N/N500056

For BGJC & Associates LLP

Chartered Accountants



STATEMENT CONTAINING SALIENT FEATURES OF FINANCIAL STATEMENT OF SUBSIDIARIES, ASSOCIATES AND JOINT VENTURE COMPANY

Pursuant to first proviso to sub-section (3) of section 129 of the Companies Act, 2013 read with Rule (5) of the Companies (Accounts) Rules, 2014

PART "A" SUBSIDIARIES

unauthorized and illegal possession of the books of account, statutory and other records of the Subsidiaries. Legal proceedings are also pending before duly approved Financial Statements of the Subsidiaries have not been made available to the Holding Company since 1st April, 2021. The ex-directors of the Subsidiaries different Courts. The figures pertaining to the Subsidiaries shall be considered for consolidation and incorporation in the Consolidated Financial Statement upon Subsidiaries (Unquoted Non-Banking Financial Companies) viz. August Agents Ltd., Insilco Agents Ltd. and Laneseda Agents Ltd. ("the Subsidiaries"). The valid and The Consolidated Financial Statement for the year ended 31⁵ March, 2023 have been prepared without considering the Financial Statements of three Wholly Owned receiving the Financial Statements duly and validly approved by the Board of Directors of the respective Subsidiaries.

PART "B" ASSOCIATES AND JOINT VENTURE COMPANY

Statement pursuant to Section 129(3) of the Companies Act, 2013 related to Associates and Joint Venture Company:

SI. No.	Name of Associates / Joint Venture	Latest Audited Balance	Share of by the C	Share of the Joint Venture and Associate held by the Company on the year end (including Subsidiary Companies)	ciate held ncluding	Networth attributable to Shareholding as		Profit/Loss for the year (including Other Comprehensive Income)	Description of how there is	Reason why the Associate/
		Sheet Date	N O	No. Amount of Investment at Cost in Associates/ Joint Venture (₹ in lakhs)	Extent of Holding %	per la Ba	Considered in Consolidation (₹ in lakhs)	test audited Considered in lance Sheet Consolidation Considered in (₹ in lakhs) Consolidation	significant influence	significant Joint Venture influence consolidated
	Universal Cables Ltd.	31.03.2023	10528988	7478.09	30.34%	45407.11	4900.54	1	Associate Company	ď. Ž
	Birla Corporation 31.03.2023 Ltd.	31.03.2023	24394915	6424.49	31.68%	189471.69	(265.03)	ı	Associate Company	Ą. Ż
	Punjab Produce Holdings Ltd.*	31.03.2023	12000000	1200.00	48.04%	44690.51	560.39	1	Associate Company	A.S
	Birla Visabeira Pvt. Ltd.*	31.03.2023	3600000	360.00	40.00%	#	(479.24)	1	Joint Venture Company	ď. Ž

* Figures reported above are as per unaudited Ind AS financial statements for the year ended 31ª March, 2023.

Carrying amount attributable to Holding Company's Share in the joint Venture is considered as 'Nil', Since in the opinion of management the decline in net worth (negative net worth) of the joint venture is temporarily in nature.

For and on behalf of the Board of Directors

Harsh V. Lodha Chairman (DIN : 00394094)

Y.S. Lodha Managing Director & CEO (DIN: 00052861)

Saurabh Chhajer Chief Financial Officer

Dinesh Kapoor

Company Secretary

Date : May 18, 2023

Place: Satna

VINDHYA TELELINKS LIMITED

CIN: L31300MP1983PLC002134

Registered Office:

Udyog Vihar, P.O.Chorhata, Rewa-486 006 (M.P.),India Telephone No. (07662) 400400, Fax No. (07662) 400591 Email: headoffice@vtlrewa.com, Website: www.vtlrewa.com

PROXY FORM

[Pursuant to Section 105(6) of the Companies Act, 2013 and Rule 19(3) of the Companies (Management and Administration) Rules, 2014]

E-m	nail Id				
Foli	o No/DP Id/Client Id				
I/We	e, being the member(s) of	equity sha	ares of the above named Company, her	eby appoi	int:
1.	Name:	Address:			
	E-mail Id:	Signature:	, or failing him;		
2.	Name:	Address:			
	E-mail Id:	Signature:	, or failing him; and		
3.	Name:	Address:			
	E-mail ld:	Signature:	, or failing him;		
Cho			at the Registered Office of the Company fin respect of the following resolutions:	*For	
Orc 1.	(a) Adoption of Audited Fi		or the financial year ended March 31,	*For	*Against
	· ·	of the Board of Directors and Auditors			
		d Consolidated Financial Statements and Report of Auditors thereon.	of the Company for the financial year		
2.	Declaration of Dividend or	n Equity Shares for the financial year e	ended March 31, 2023.		
3.	Re-appointment of Shri H	arsh V. Lodha (DIN: 00394094), as a [Director, who retires by rotation.		
Spe	ecial Business				
4.	Ratification of remuneration on March 31, 2024.	on to be paid to Cost Auditors of the C	Company for the financial year ending		
Sign	ed this	day of 2023			
Sign	ature of shareholder :				
Sign				- 1	1

NOTES:

Name of the Member(s)
Registered address

- 1. This form of proxy, in order to be effective, should be duly completed and deposited at the Registered Office of the Company at Udyog Vihar, P.O. Chorhata, Rewa 486 006 (M.P.), India, not less than FORTY EIGHT (48) hours before the commencement of the Meeting.
- 2. For the Resolutions, Explanatory Statement and Notes, please refer to the Notice of the Fortieth (40th) Annual General Meeting.
- *3. It is optional to put a '√' in the appropriate column against the resolutions indicated above. If you leave 'For' or 'Against' column blank against any or all resolutions, your Proxy will be entitled to vote in the manner as he/she thinks appropriate.

VINDHYA TELELINKS LIMITED

CIN: L31300MP1983PLC002134

Registered Office:

Udyog Vihar, P.O.Chorhata, Rewa-486 006 (M.P.), India Telephone No. (07662) 400400, Fax No. (07662) 400591 Email: headoffice@vtlrewa.com, Website: www.vtlrewa.com

ATTENDANCE SLIP

FORTIETH (40TH) ANNUAL GENERAL MEETING Date of Meeting – September 11, 2023

Folio No. /DP Id./Client Id.			
Name and Address of the Shareholder/ Proxy/Authorised Representative			
No. of Share held			
I certify that I am member/proxy for the	member(s) of the Comp	any.	
I hereby record my presence at the FO Monday, the September 11, 2023 at 2:3			TING of Vindhya Telelinks Limited being held on va – 486 006 (M.P).
Signature of the Shareholder/Proxy/Autl Representative present	norised		
NOTE(S):			
(1) Shareholder/Proxy holder wishing entrance duly signed.	to attend the meeting m	nust bring the Attend	dance Slip to the meeting and hand it over at the
(2) Only shareholders of the Company Note: PLEASE CUT I			the meeting. ANCE SLIP TO THE MEETING
*			
	ELECTRONIC VO	OTING PARTICULA	ARS
Electronic Voting Sequence No	umber (EVSN)		Default PAN/Sequence No.
230807014			*
* Only Members who have not updated number).	their PAN with Compa	ny / Depository Par	ticipant shall use default PAN (10 digit sequence

NOTE: For remote e-voting, please read the instructions printed under the Note No. 22 to the Notice dated May 18, 2023 of the Fortieth (40th) Annual General Meeting. The Voting period for e-voting begins on September 7, 2023 at 9.00 A.M. and ends on September 10, 2023 at 5.00 P.M. The e-voting module shall be disabled by CDSL for voting thereafter.

NOTES

NOTES







Temples in the company's township at Rewa, Madhya Pradesh



Recognition

VTL (EPC Division)
recognized as one of the
"BEST BRAND" 2022 in India by
The Economic Times



REGISTERED OFFICE & WORKS

Udyog Vihar, P.O.Chorhata, Rewa-486 006, Madhya Pradesh, India. Tel.: +91 7662 400 400

Fax: +91 7662 400 591

EPC DIVISION

NOIDA

6th Floor, Tower-A, Plot No A-3,4,5 Prius Global, Sector-125, Noida-201 301, Uttar Pradesh, India. Tel.: +91 120 4950200 Fax: +91 120 4950222

MARKETING OFFICES

AHMEDABAD

A 801, Sivanta One, Opp Bank Of Baroda, Near V.S.Hospital, Ashram Road, Paldi, Ahmedabad-380 007 Gujarat, India.

Tel.: +91 79 26575670 Fax: +91 79 26575671

GOA

Plot Nos.L-58 to L-60, Verna Industrial Estate, Verna Salcete - 403 722, Goa, India.

Tel.: +91 7447790251 /52 /53 /54

KOLKATA

27-B, Camac Street, 5th Floor, Kolkata - 700 016, West Bengal, India. Tel.: +91 33 22805043-44, 22801192

Fax: +91 33 22805046

CORPORATE OFFICE

w.e.f. 01/10/2023

GURUGRAM

5th Floor, Signature Tower III, Tower 'C', Sector 15-II, NH-8, Near 32nd Avenue, Gurugram, Harvana- 122 001, India



BENGALURU

287, 15th Main, RMV Extension, Sadashiv Nagar, Nr. Nagasena School, Bengaluru-560 080, Karnataka, India.

Tel.: +91 80 23612484/ 23619983

Fax: +91 80 23619981

HYDERABAD

No 603/1, Block-1, White House Muncipal No -6-3-1192/1/603/1 Begumpet, Hyderabad-500 016 Telangana, India.

Tel.: +91 40 23408218

JAIPUR

CHENNAI

Aminjikarai,

Chennai-600 029.

Tamil Nadu, India.

Fax: +91 44 23746625

GR Towers, 2nd Floor, 136,

Nelson Manickam Road.

K-D 6, 3rd Floor, JTM Mall, Near Jagatpura Flyover, Model Town, Malviya Nagar, Jaipur - 302017 Rajasthan, India.

Tel.: +91 44 23746623/ 23746624

Tel.: +91 98290 36095

MUMBAI

Sharda Terraces, 9th Floor, Plot No. 65, Sector- 11, CBD Belapur, Navi Mumbai-400 614, Maharashtra, India.

Tel.: +91 22 41268855/ 27560463 /64

Fax: +91 22 41268899

If undelivered please return to:

VINDHYA TELELINKS LIMITED

CIN:L31300MP1983PLC002134

Regd. Office & Works: Udyog Vihar, P.O. Chorhata, Udyog Vihar, Rewa - 486 006, Madhya Pradesh, India.

Tel.: +91 7662 400 400, Fax: +91 7662 400 591

www.vtlrewa.com | info@vtlrewa.com